

MAVEN PIZZA SALES ANALYSIS

Select all

Chicken

Classic

Supreme

Veggie

Month

All

Total Revenue
\$817.86K

Pizza Sold
49.57K

of Orders
21.35K

of Category
4

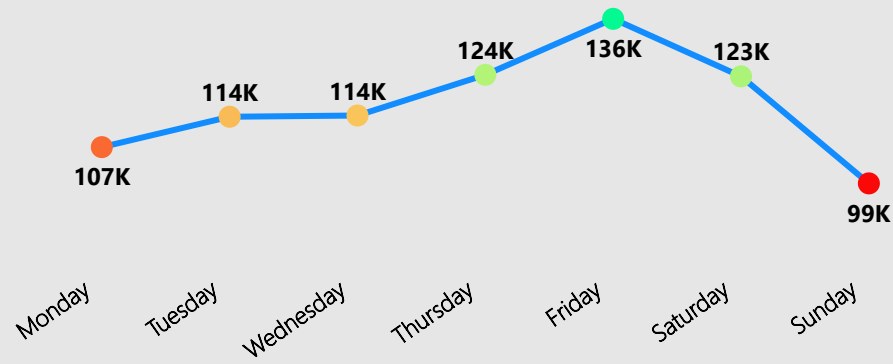
of Pizza_type
32

AOV
\$16.82

Day Wise Order

Name oF Week	10:00	11:00	12:00	13:00	14:00	15:00	16:00	17:00	18:00	19:00	20:00	21:00	22:00	23:00	Total
Monday		100	909	1030	543	385	477	596	730	593	476	288	214	28	6369
Tuesday	4	101	773	1180	705	419	467	683	619	665	536	342	238	21	6753
Wednesday		99	910	1010	713	411	526	694	726	661	456	334	234	23	6797
Thursday	1	110	867	1214	779	468	543	756	865	673	522	318	177	30	7323
Friday		98	780	1158	755	389	501	604	897	878	702	653	527	164	8106
Saturday		3	507	737	560	574	543	690	785	810	839	691	452	164	7355
Sunday		4	484	635	605	528	459	694	743	639	483	371	248	24	5917
Total	5	515	5230	6964	4660	3174	3516	4717	5365	4919	4014	2997	2090	454	48620

Peak Selling Day



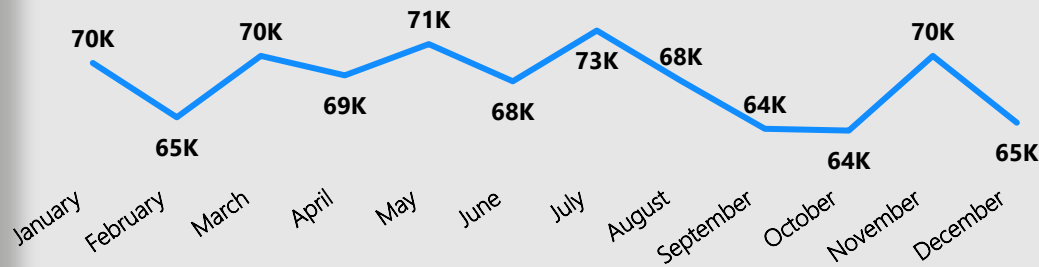
Top Selling Pizza

pizza_type_id	Sum of Sales
thai_ckn	43,434.25
bbq_ckn	42,768.00
cali_ckn	41,409.50
Total	1,27,611.75

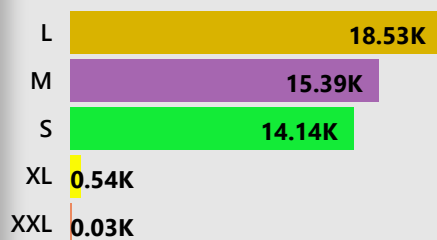
Worst Selling Pizza

pizza_type_id	Sum of Sales
brie_carre	11,588.50
green_garden	13,955.75
spinach_supr	15,277.75
Total	40,822.00

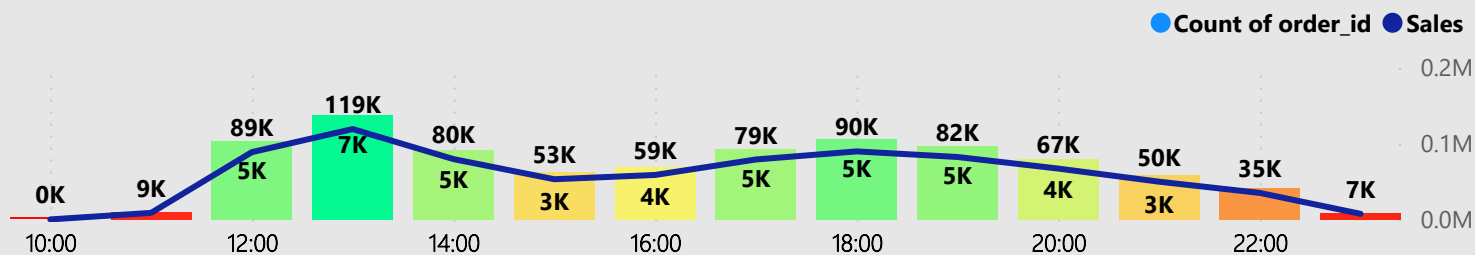
Month Wise Sales



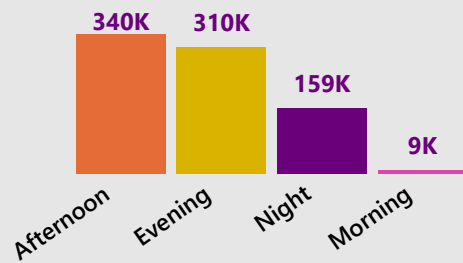
Order By Size



Peak Selling Time



Order | Every Session



Quantity By Category

