

# HR ATTRITION DASHBOARD

Attrition Active Emps

No Yes Divorced Married Single

16.1%

Attrition rate

237

Attrition

1233

Active EMPs

1,470

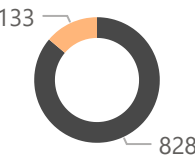
EMP's No

Departments

HR



R & D



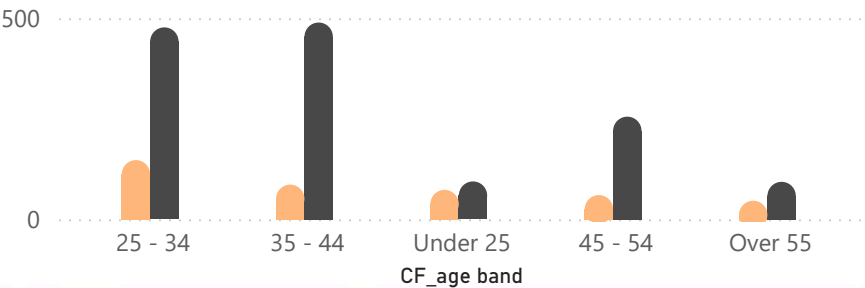
Sales



Job Role Attrition Active EMPs

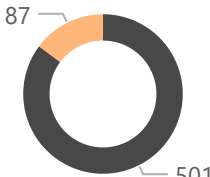
Healthcare Representative	9	122
Human Resources Laboratory Technician	12	40
Manager	62	197
Manufacturing Director	5	97
Research Director	10	135
Research Scientist	2	78
Sales Executive	47	245
Sales Representative	57	269
	33	50

Attrition and Active EMPs by CF\_age band

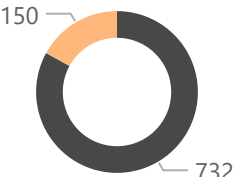


Gender

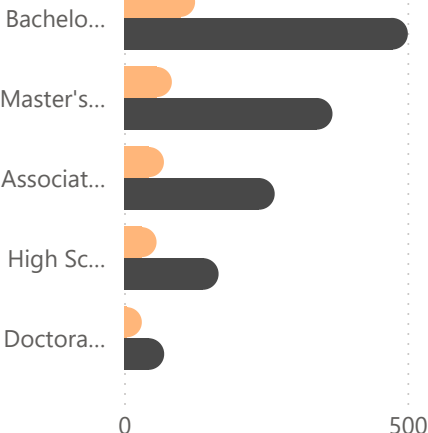
Female



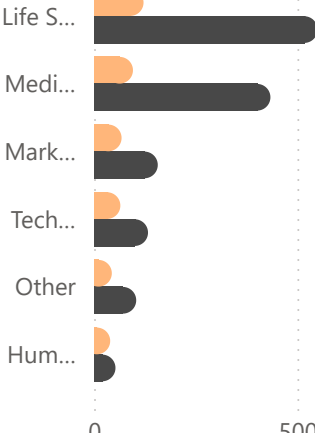
Male



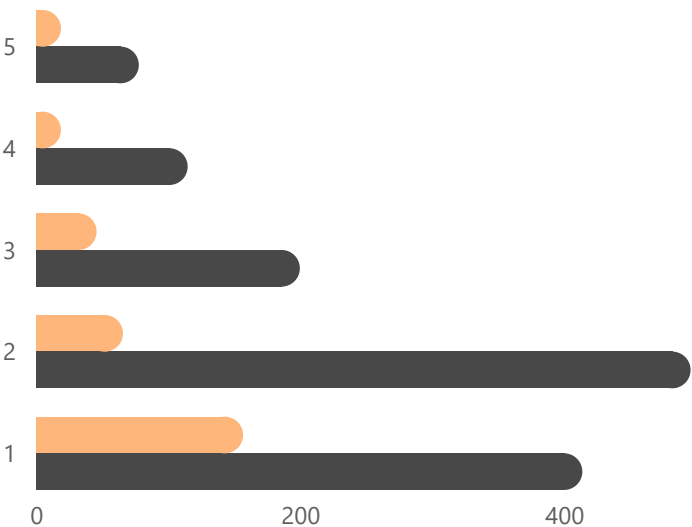
Attrition and Active EMPs by Education



Attrition and Active EMPs by Education Field



Attrition and Active EMPs by Job Level



Job Role	1	2	3	4	Total
Sales Representative	5	11	18	16	50
Sales Executive	53	45	73	98	269
Research Scientist	41	43	75	86	245
Research Director	15	15	26	22	78
Manufacturing Director	24	30	45	36	135
Manager	20	19	26	32	97
Laboratory Technician	36	40	54	67	197
Human Resources	5	14	10	11	40
Healthcare	24	17	42	39	122