

National Rural Employment Guarantee Act (NREGA) Analysis

Labour Budget
₹ 220.71K Lakhs

SC Persondays
321M

SC - Workers
35M

ST Persondays
280M

ST - Workers
29M

HHs/100 days
428K

Individuals
63M

States
All

Wages
₹ 40.17 Lakhs

Average wage/day
₹ 276.05 Rs.

Job card issued
156M

Workers count
269M

Workers Takenup
17M


Active Workers
175M

Average empl. days/HH
30.91

Wages




% of Expenditure on Agriculture & Allied works



% of NRM Expenditure



% of Women Person days



National Rural Employment Guarantee Act (NREGA) Analysis

Labour Budget
₹ 220.71K Lakhs

Job card issued
156M

Active Job Cards
97M

Individuals worked
63M

GPs with NIL Exp.
14K

CL persondays
2bn

States
All

Wages
₹ 40.17 Lakhs

Average wage/day
₹ 276.05 Rs.

Job card issued
156M


Workers count
269M

Workers Takenup
17M


Active Workers
175M

Average empl. days/HH
30.91


Expenditure



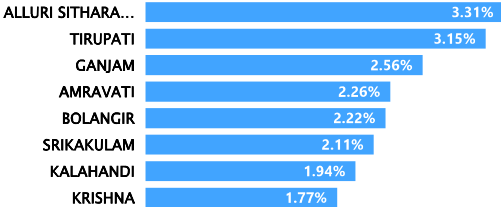
% of Category B Works by District Name



Administrative Expenses



% of HHs with 100days of wage employment



National Rural Employment Guarantee Act (NREGA) Analysis

Labour Budget
₹ 220.71K Lakhs

Wages
₹ 40.17 Lakhs

Average wage/day
₹ 276.05 Rs.

Job card issued
156M

Workers count
269M

Workers Takenup
17M

Active Workers
175M

Average empl. days/HH
30.91

Ongoing works
13M

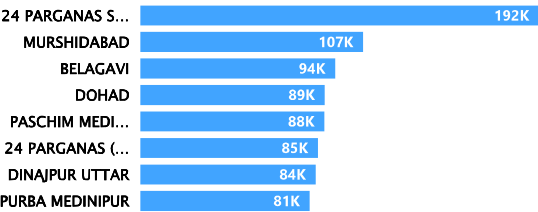
Completed works
4M

Able bodies worked
396K

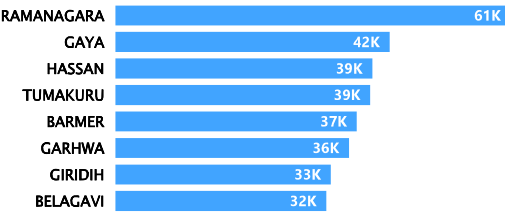
Matl & Skilled wages
₹ 13.40 Lakhs

States
All

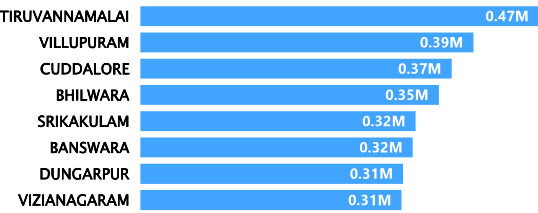
Ongoing Works per District



Completed Works



HHs Worked



Able Bodies Worked

