

HR ANALYTICS

Retention

\$113.22K

Avg Annual Salary

\$15.87K

Avg Bonus

8.87%

Avg Bonus%

FILTERS

Gender

All

Country

All

Age Group

All

Department

All

Business U...

All

Employee ...

☐ Active

☐ Dismissed

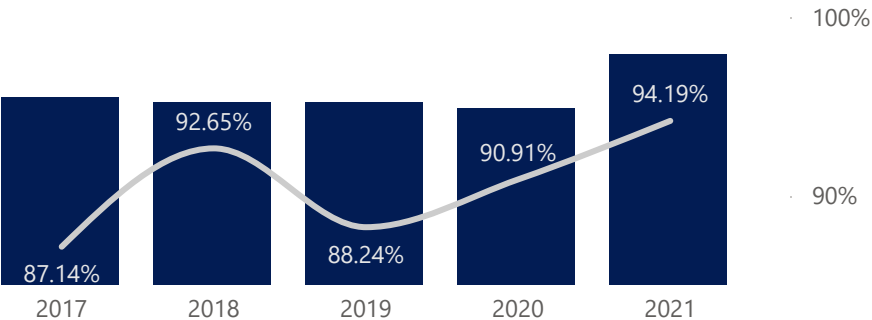
Clear all Filters

Total Employees by City



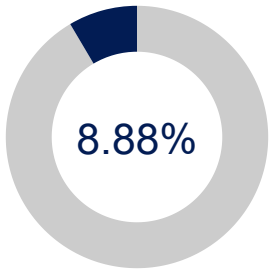
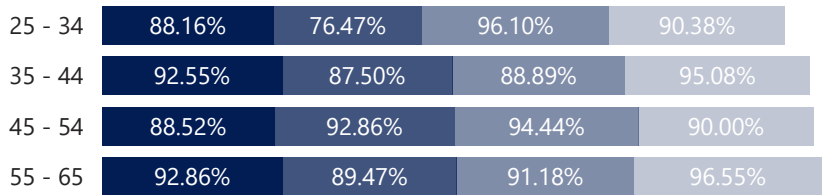
Total Employees and Retention rate by Year

● Total Employees ● Retention rate



Retention rate by Age Group and Ethnicity

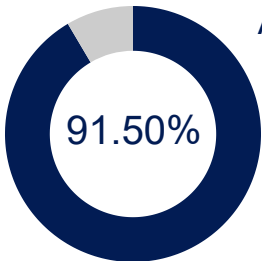
Ethnicity ● Asian ● Black ● Caucasian ● Latino



Total Employees

Turnover Rate

85



Active Employees

Retention Rate

915

Retention Rate per Business Unit

Business Unit	Retention rate
Strategy	100.00%
Speciality Products	93.21%
Manufacturing	92.16%
Corporate	91.91%
Research & Development	88.21%
Total	91.50%

Total Employees

1K

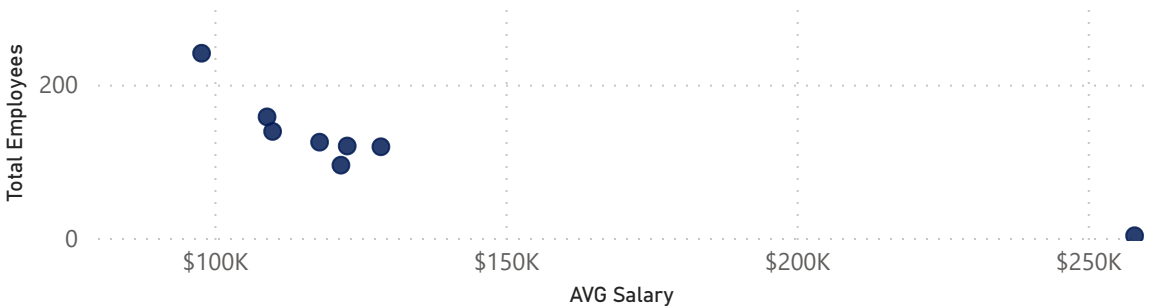
Female

518

Male

482

Relationship between Pay Level, Department and Job Title



HR ANALYTICS

Turnover

\$113.22K

Avg Annual Salary

\$15.87K

Avg Bonus

8.87%

Avg Bonus%

FILTERS

Gender

All

Country

All

Age Group

All

Department

All

Business U...

All

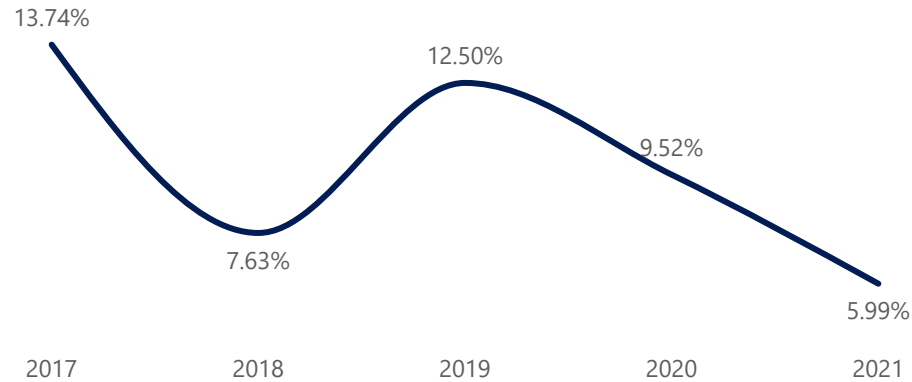
Employee ...

☐ Active

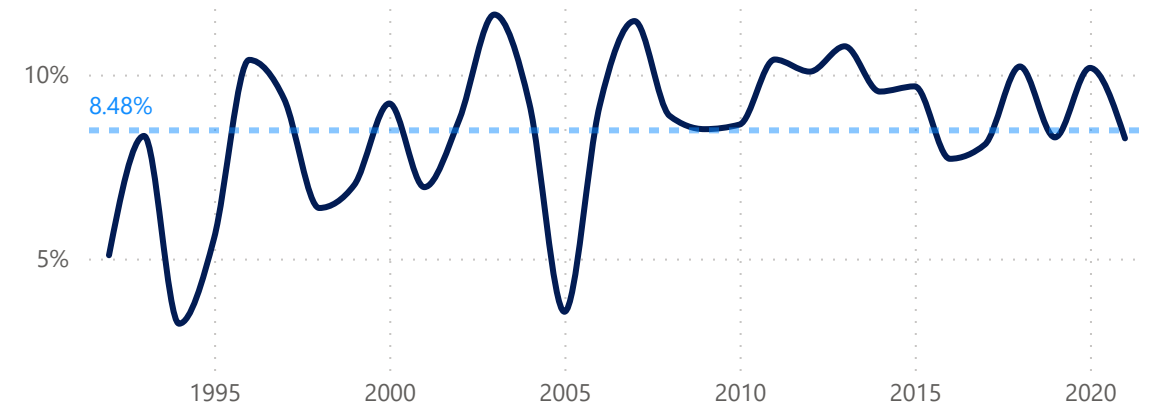
☐ Dismissed

Clear all Filters

Turnover Rate by Year

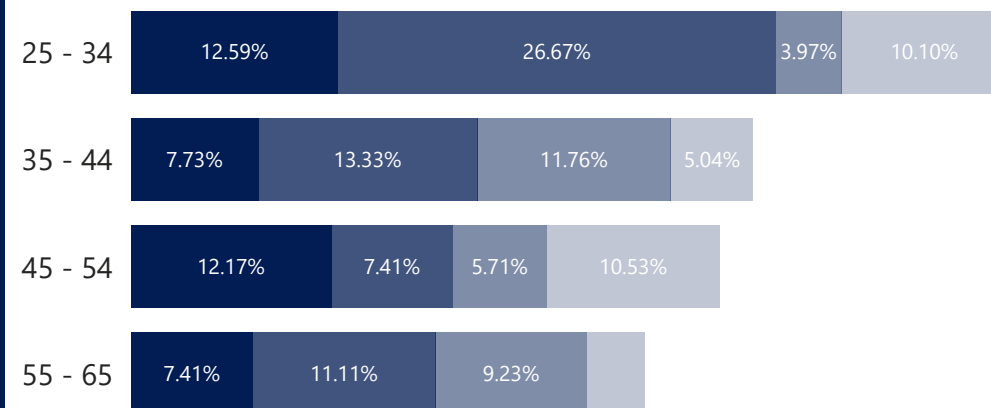


Avg Bonus% by Year



Turnover Rate by Age Group and Ethnicity

Ethnicity ● Asian ● Black ● Caucasian ● Latino



Business Unit and Department that Paid the most Bonus

