



FORGGITH PHARMACEUTICALS

Sales Performance

MARKETING PERFORMANCE

YEAR

2025

MONTH

All

QUARTER

All

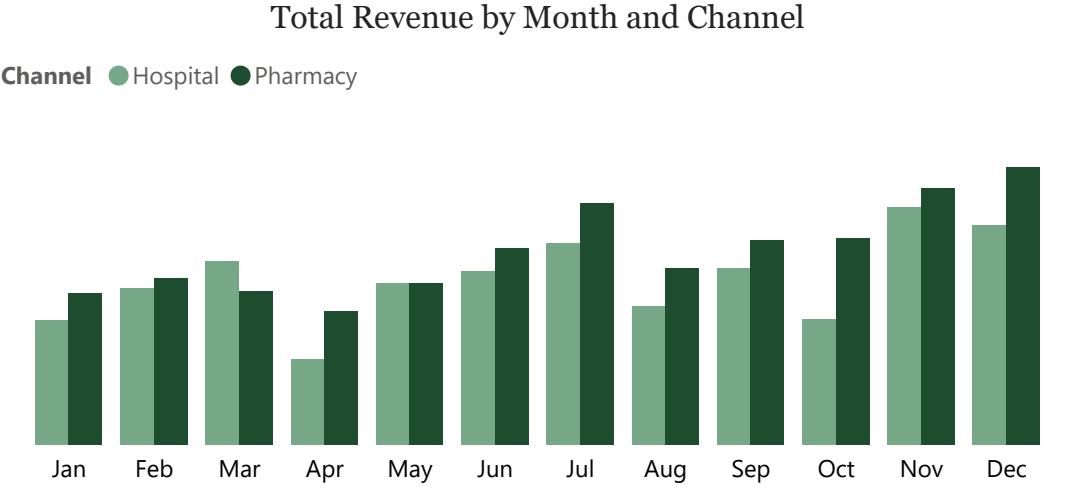
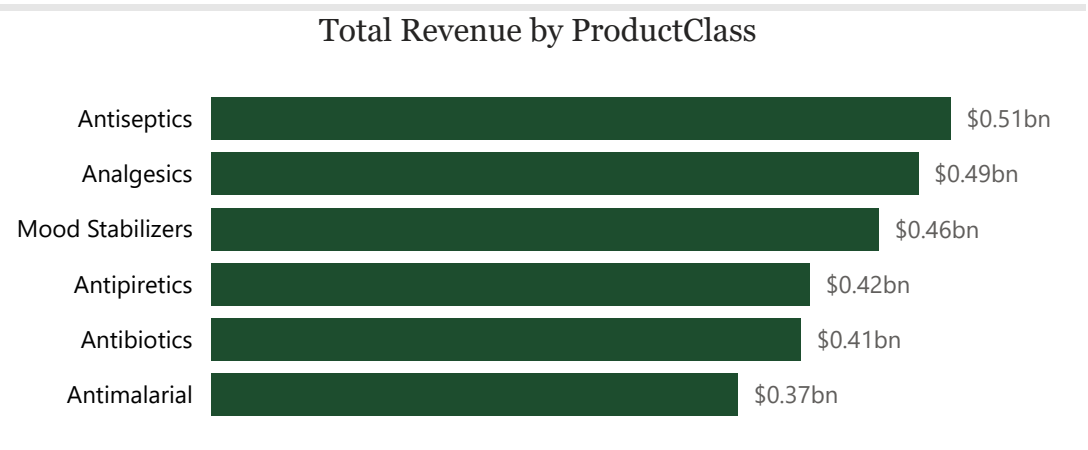
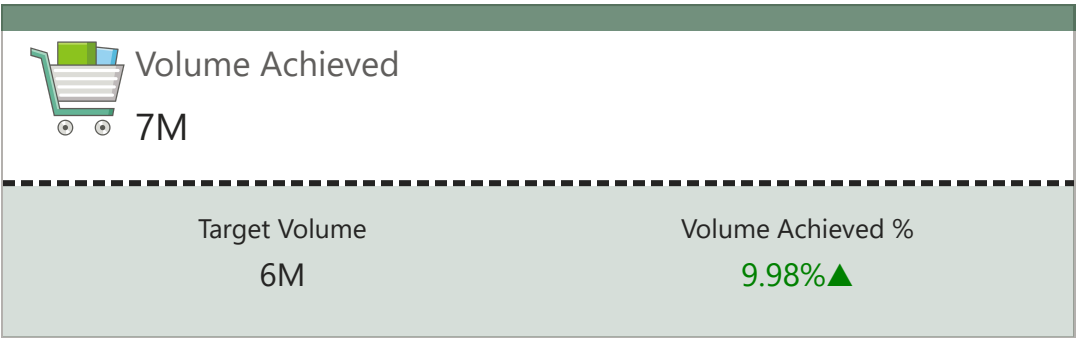
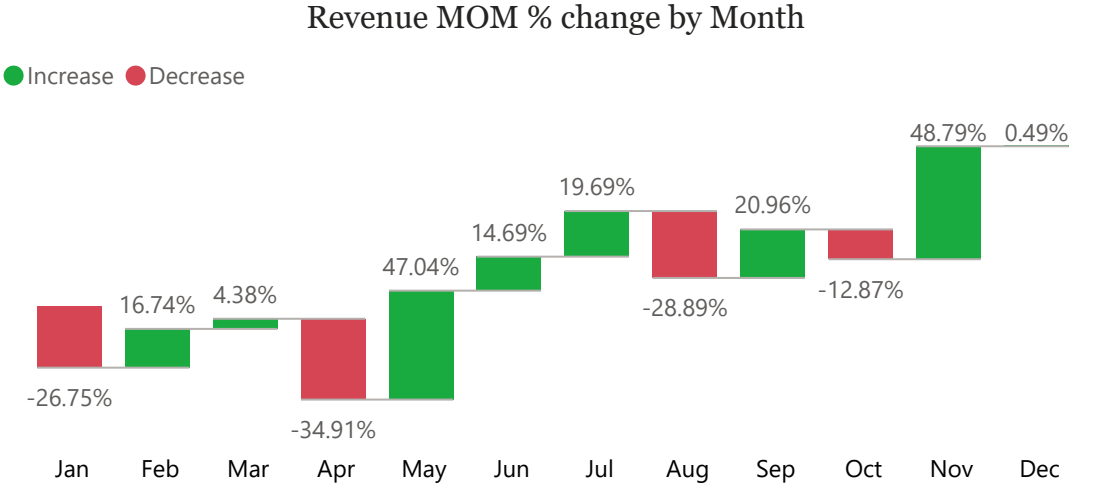
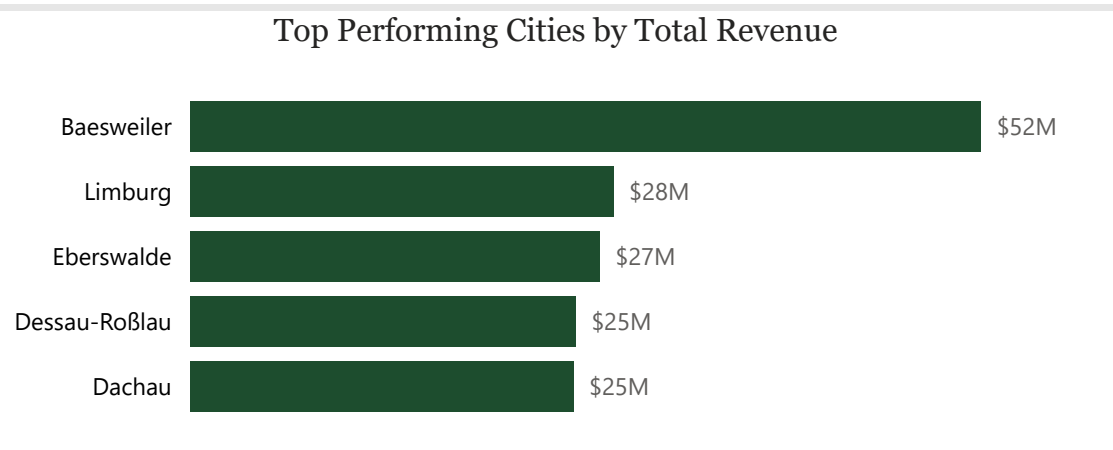
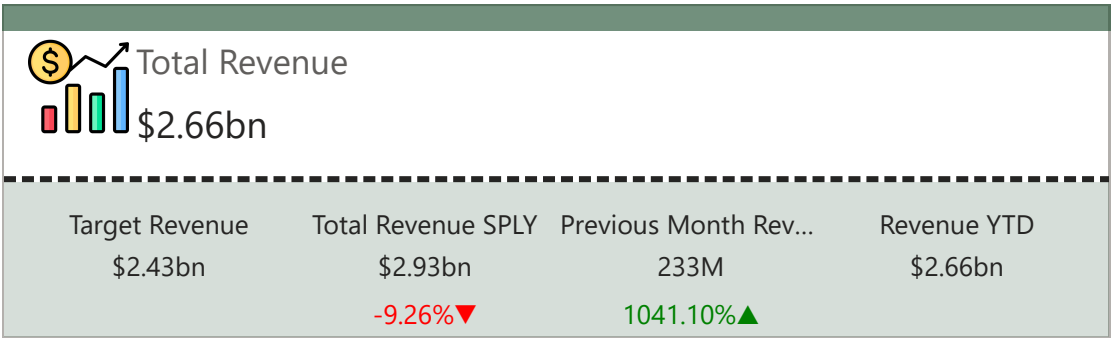
TEAM

All

PRODUCT CLASS

All

CLEAR ALL SLICERS





FORGGITH PHARMACEUTICALS

Marketing Performance

SALES
PERFORMANCE

YEAR

All

MONTH

All

QUARTER

All

TEAM

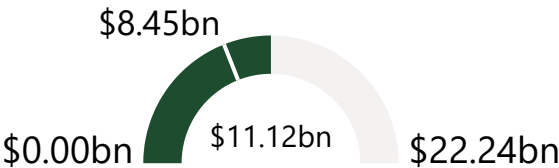
All

PRODUCT CLASS

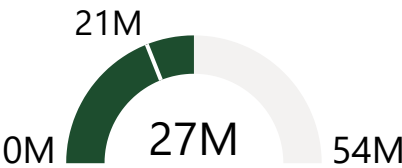
All

CLEAR ALL SLICERS

Revenue Achieved vs Revenue Target



Volume Achieved vs Volume Target



Total Revenue by Team



Top Performing Product by Revenue and Volume achieved

ProductName	Total Revenue	Volume Achieved
lonclotide	\$165,614,153.00	262,463
Tetratanyl	\$121,015,531.00	236,821
Sumanazole	\$109,205,702.00	206,438
Betanem	\$103,571,832.00	169,512
Docstryl Rivacin	\$98,670,762.00	125,058
Travoloride	\$96,419,980.00	122,828
Propratecan	\$93,594,270.00	137,235
Ketastadil	\$92,200,920.00	120,840
Nevanide Actozide	\$92,048,067.00	119,079

Performance of Sales Reps Compared to Targets

Name	Actual Revenue	Target Revenue	Target Revenue Achievement	Volume Achieved	Target Volume	Target Volume Achievement	Revenue YTD	Total Target YTD
Abigail Thompson	\$929,427,257.00	\$712,012,896.00	23.39%	2,179,360	1,772,592	18.66%	\$237,921,641.00	\$204,298,164.00
Jimmy Grey	\$928,946,974.00	\$582,276,732.00	37.32%	2,153,474	1,463,316	32.05%	\$196,603,611.00	\$167,065,812.00
Sheila Stones	\$903,565,506.00	\$638,908,128.00	29.29%	2,252,562	1,529,244	32.11%	\$208,761,931.00	\$183,338,772.00
Daniel Gates	\$895,102,799.00	\$588,161,220.00	34.29%	2,180,288	1,522,572	30.17%	\$239,479,087.00	\$168,769,404.00
Anne Wu	\$864,742,861.00	\$776,594,688.00	10.19%	2,100,608	1,799,076	14.35%	\$219,688,398.00	\$222,793,224.00
Morris Garcia	\$844,681,990.00	\$702,790,524.00	16.80%	2,119,503	1,720,944	18.80%	\$207,617,856.00	\$201,674,700.00
Stella Given	\$840,996,176.00	\$505,221,504.00	39.93%	1,991,933	1,325,064	33.48%	\$257,895,110.00	\$144,988,800.00
Jessica Smith	\$832,986,693.00	\$715,518,168.00	14.10%	2,019,806	1,769,328	12.40%	\$158,915,109.00	\$205,318,896.00
Mary Gerrard	\$827,667,061.00	\$700,871,196.00	15.32%	1,984,219	1,587,852	19.98%	\$169,006,400.00	\$201,099,732.00
Total	\$11,118,109,069.00	\$8,453,326,524.00	23.97%	27,004,449	20,505,144	24.07%	\$2,659,672,415.00	\$2,425,582,776.00