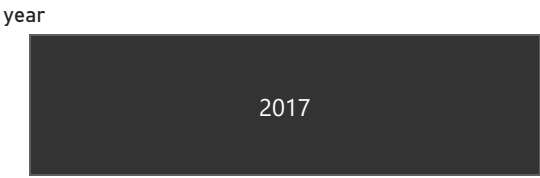


35.05M

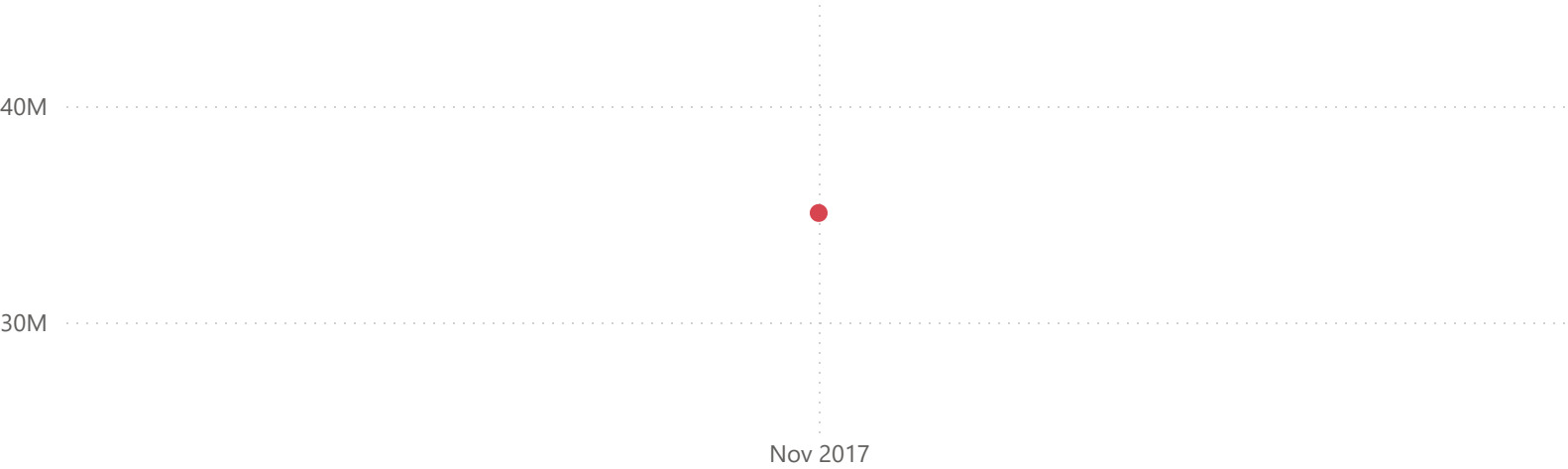
Revenue

88.45K

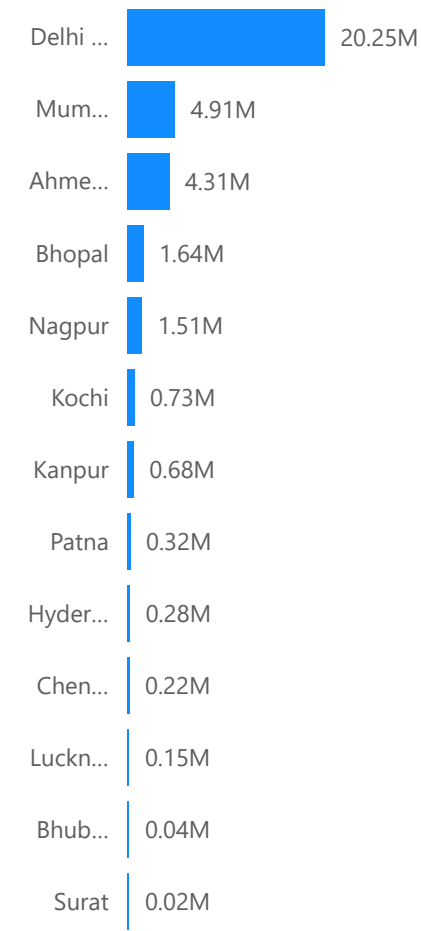
Sales Qty



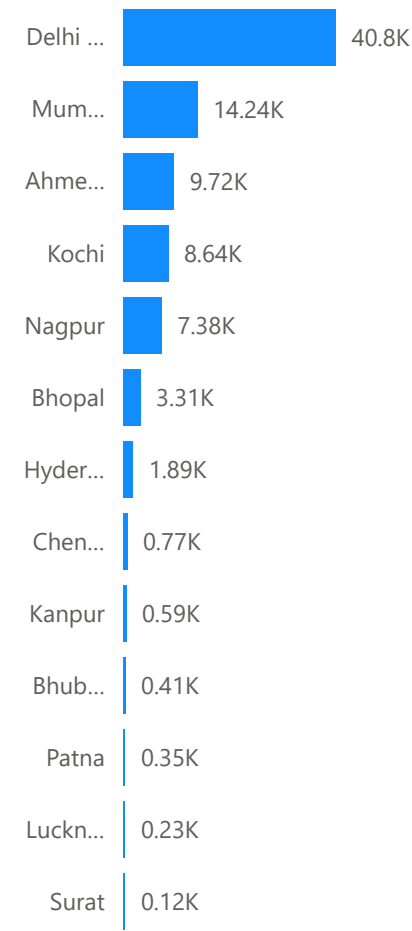
Revenue Trend



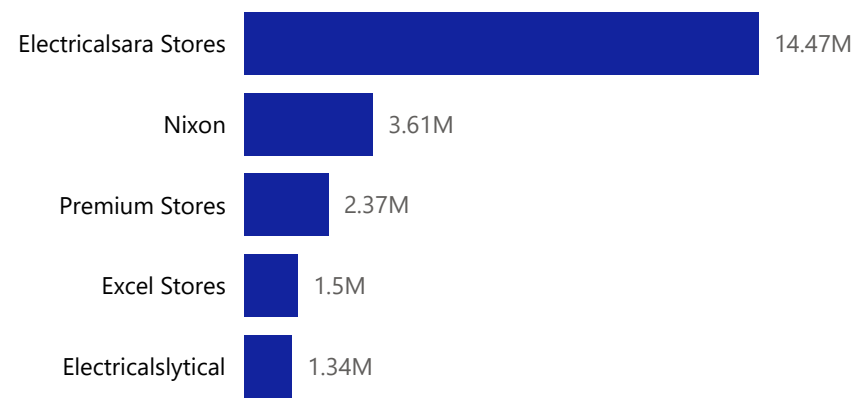
Revenue by Market



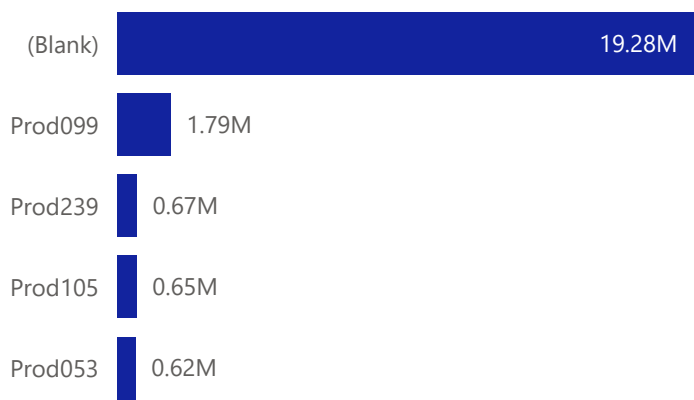
Sales Qty by Market



Top 5 Customers



Top 5 Products



984.87M

Revenue

2.43M

Sales Qty

year

2017201820192020

cy_date

June 2017July 2017August 2017September 2017October 2017November 2017

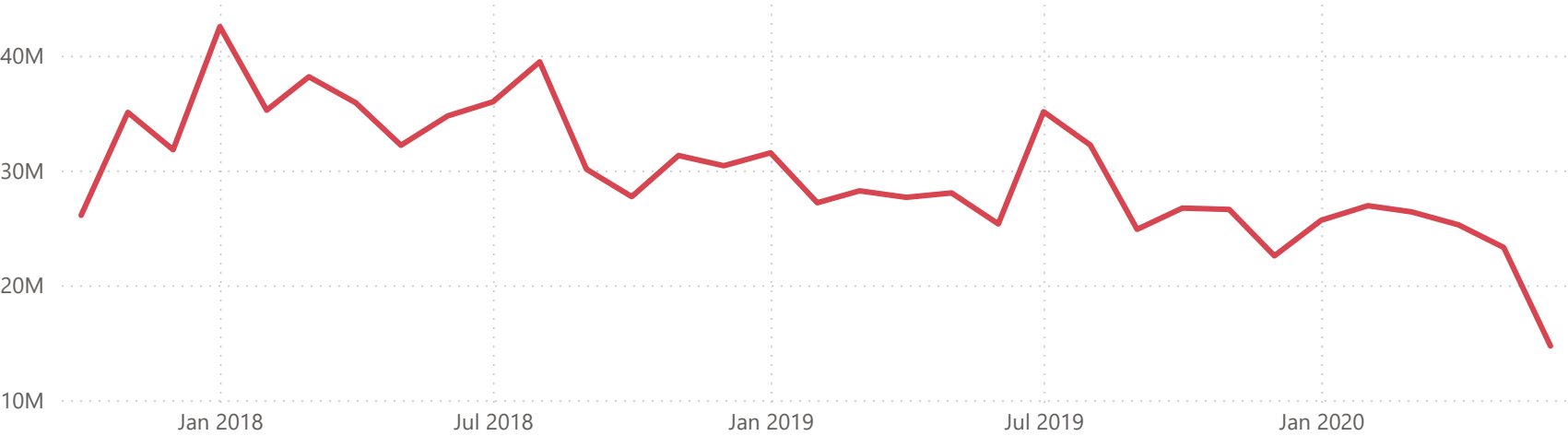
Revenue by Market

Delh...	519.57M
Mu...	150.08M
Ahm...	132.31M
Bho...	58.61M
Nag...	55.03M
Kochi	18.81M
Che...	18.04M
Kanp...	13.58M
Hyd...	7.44M
Patna	4.43M
Luck...	3.09M
Surat	2.61M
Bhu...	0.89M
Ben...	0.37M

Sales Qty by Market

Delh...	988.29K
Mu...	383.64K
Nag...	262.09K
Kochi	255.48K
Ahm...	206.93K
Bho...	112.74K
Hyd...	77.89K
Che...	50.49K
Luck...	37.09K
Surat	17.1K
Kanp...	16.64K
Bhu...	14.98K
Patna	5.51K
Ben...	0.41K

Revenue Trend



Top 5 Customers

Electricalsara Stores	413.33M
Electricalslytical	49.64M
Excel Stores	49.12M
Premium Stores	44.96M
Nixon	43.89M

Top 5 Products

(Blank)	468.96M
Prod040	23.58M
Prod159	17.66M
Prod065	16.26M
Prod018	15.6M