



HOSPITAL EMERGENCY ROOM DASHBOARD

MONTHLY VIEW

Feb 2024

Months & Year

Feb 2024

No. of Patients

431



Average Wait Time

36.7Min



Patients Satisfaction score

4.72



No. of Patients Referred

179



Menu

MONTHLY VIEWS

CONSOLIDATED VIEW

PATIENTS DETAILS

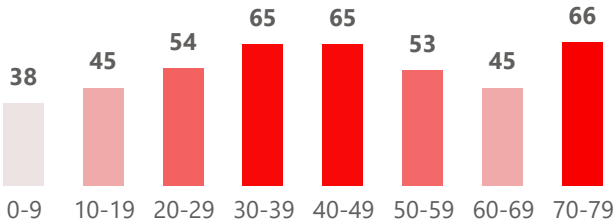
FINDINGS

Patients Admission Status

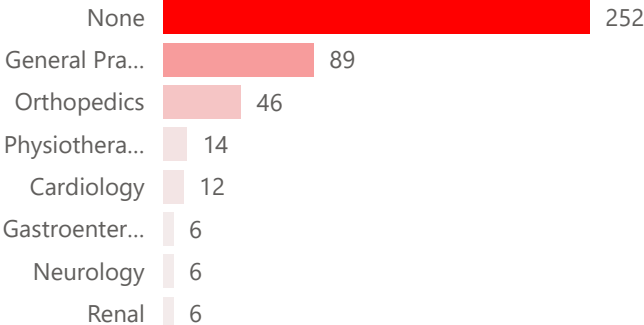
Patient Admission	% of Patients	Patients
-------------------	---------------	----------

Admitted	51.97%	224
Not Admitted	48.03%	207

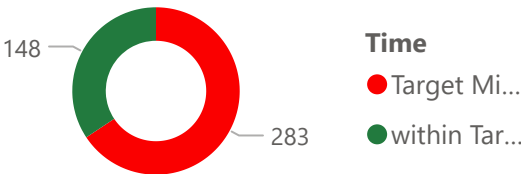
No of Patients by Age Group



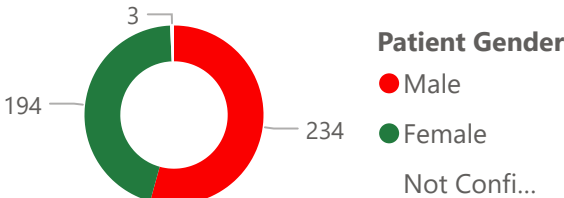
No of Patients by Department Referral



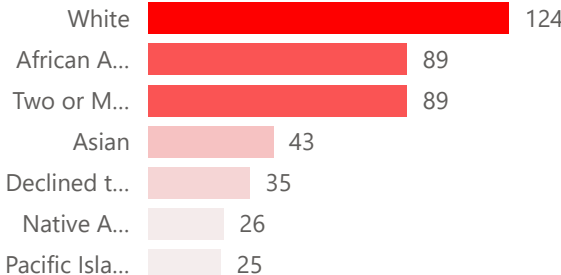
No of Patients by Time



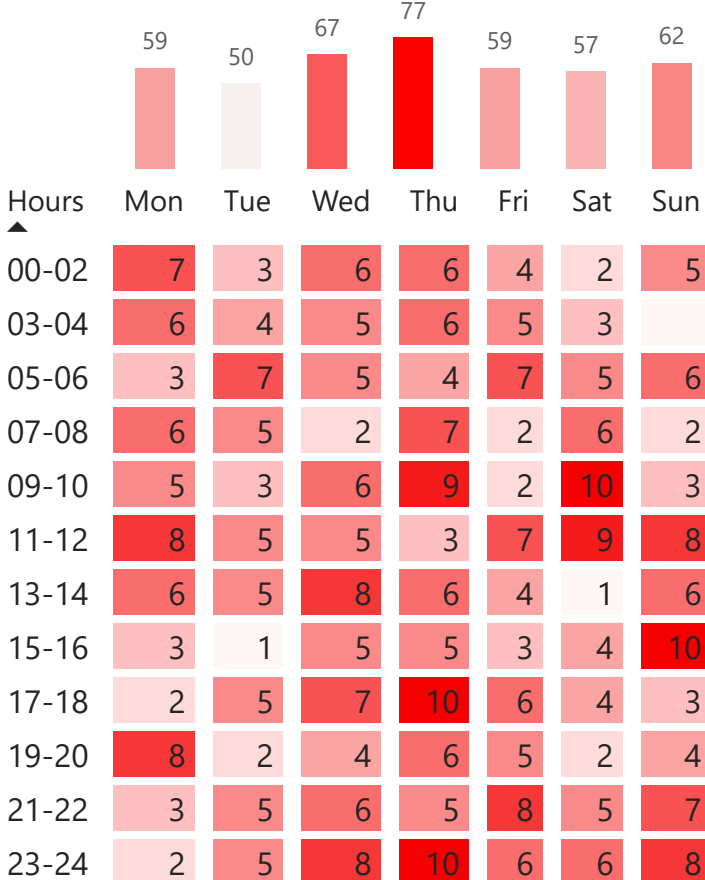
No of Patients by Patient Gender



No of Patients by Patient Race



No of Patients by Day & Hour





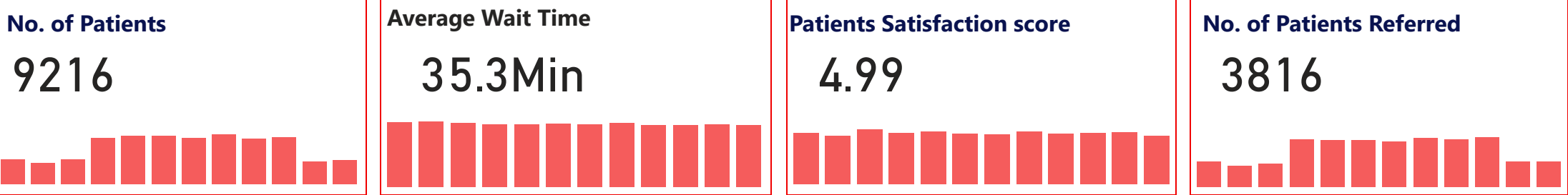
HOSPITAL EMERGENCY ROOM DASHBOARD

CONSOLIDATED VIEW

DATE

01/04/2023

30/10/2024

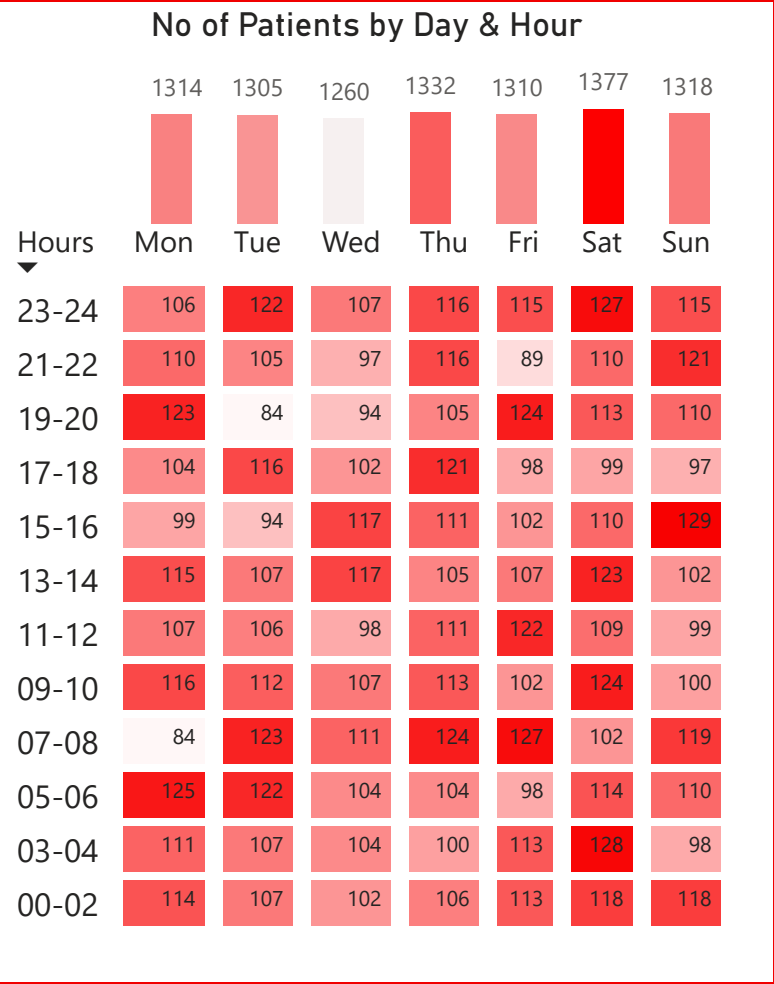
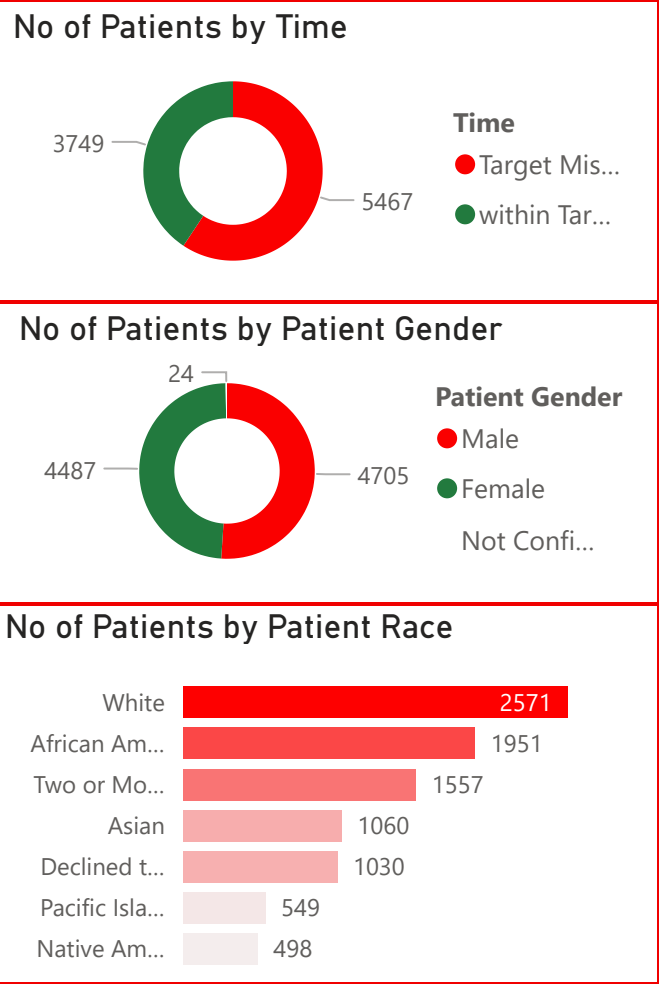
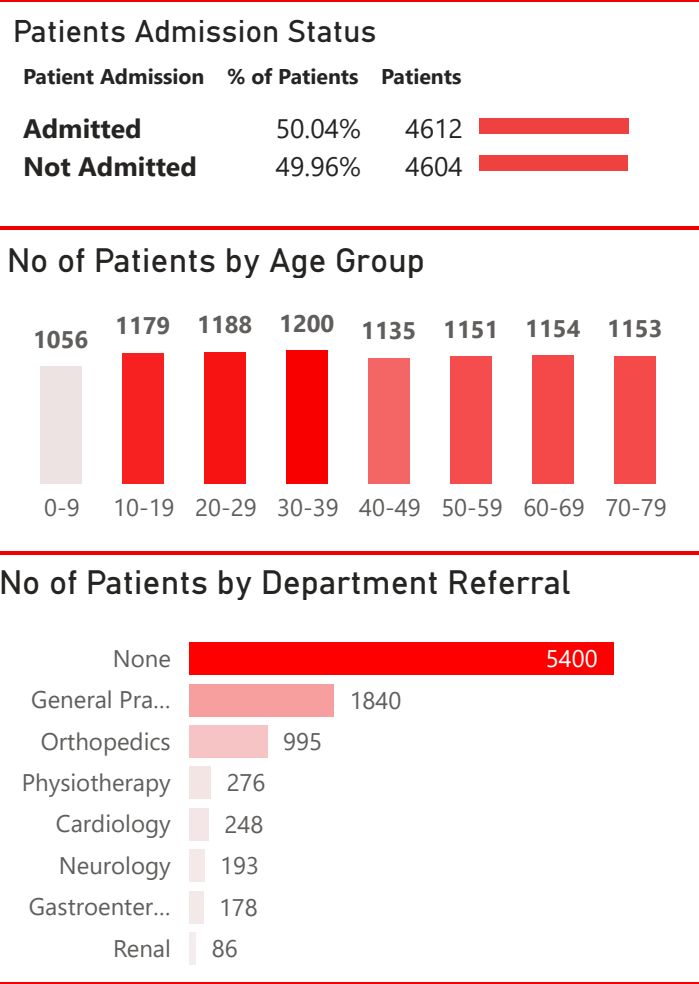


- Menu
- MONTHLY VIEWS

CONSOLIDATED VIEW

PATIENTS DETAILS

FINDINGS





HOSPITAL EMERGENCY ROOM DASHBOARD

PATIENTS DETAILS

Menu

MONTHLY VIEWS

CONSOLIDATED VIEW

PATIENTS DETAILS

FINDINGS

Patient Id	Patient Full Name	Patient Gender	Sum of Patient Age	Patient Admin date	Patient Race	Sum of Patient Waittime	Department Referral
100-04-3993	M St Ange	Female	29	04/04/2023 00:00:00	White	16	None
100-17-5081	V Flicker	Male	67	14/01/2024 00:00:00	African American	60	None
100-21-9648	W Marran	Female	39	17/01/2024 00:00:00	Pacific Islander	22	None
100-34-6753	B Paulus	Male	43	13/05/2024 00:00:00	Pacific Islander	25	General Practice
100-34-9587	U Lamburn	Male	20	01/04/2024 00:00:00	Declined to Identify	24	Neurology
100-40-2709	O Cammack	Male	77	08/05/2024 00:00:00	White	48	None
100-66-0896	I Prickett	Male	2	26/03/2024 00:00:00	African American	23	Orthopedics
100-66-8222	F Mullane	Female	65	23/12/2023 00:00:00	Asian	17	General Practice
100-67-1276	S Hallbird	Male	55	03/11/2023 00:00:00	White	11	Orthopedics
100-70-0071	R Downham	Male	38	14/01/2024 00:00:00	African American	57	None
100-72-5705	N Dudny	Female	60	19/06/2024 00:00:00	African American	45	None
100-74-3943	M Hallard	Female	3	17/09/2023 00:00:00	White	14	None
100-74-5636	A Warwicker	Female	47	13/08/2024 00:00:00	Declined to Identify	25	None
100-79-0109	P Ulyatt	Female	19	27/02/2024 00:00:00	Pacific Islander	36	Neurology
100-81-9769	Y Moncaster	Male	28	09/03/2024 00:00:00	White	59	None
100-84-7203	K Ybarra	Female	37	13/06/2023 00:00:00	White	55	None
101-08-8798	L Willeson	Female	72	31/07/2024 00:00:00	Two or More Races	48	None
101-13-4808	V Gowdridge	Female	30	25/04/2023 00:00:00	Declined to Identify	30	None
101-35-3930	W Andreotti	Female	30	24/01/2024 00:00:00	White	25	None
101-35-7039	T Ganter	Male	26	08/02/2024 00:00:00	White	56	General Practice
101-38-5868	J Saddington	Male	14	08/10/2024 00:00:00	White	20	None
101-50-7359	D Sabey	Female	50	13/10/2023 00:00:00	White	56	None
101-56-3319	M Kilduff	Female	44	08/10/2023 00:00:00	Asian	55	None



HOSPITAL EMERGENCY ROOM DASHBOARD

FINDINGS VIEW

DESCRIPTIVE ANALYSIS

April 2023 - October 2024

Emergency Room Datasets Covering a Periods of 19th Months, Record a total number of 9216 Unique Patients.

KPI's

Total patient is 9216. Total Average wait time is 35.3Mins. Total patients satisfaction score 4.99 out of 10 scale and Total number of patients referred is 3816.

PATIENT ADMISSION STATUS

Total Patients Analyzed is 9216, there are 4612 Admitted which is 50.04% while 4604 Not Admitted which is 49.96%.

PATIENTS BY AGE

Age Groups

0 - 9 years : 1056 Patients

10 - 19 years : 1179 Patients

20 - 29 years : 1188 Patients

30 - 39 years : 1200 Patients

40 - 49 years : 1135 Patients

50 - 59 years : 1151 Patients

60 - 69 years : 1159 Patients

70 - 79 years : 1153 Patients

insight: Children and Younger adults from age 10 - 39 years formed the bulk of ER visits, possibly due to work injury, active lifestyle etc.

NO OF PAATIENTS BY GENDER

Male : 4705 Patients (51.05%)

Female : 4487 Patients (48.69%)

Not confirm : 24 Patients

Insight : Males patients slightly outnumber female patients, which may suggest differences in their daily activities

NO OF PATIENTS BY RACE

White: : 2571 Patients

Menu

MONTHLY VIEWS

CONSOLIDATED VIEW

PATIENTS DETAILS

FINDINGS