



Total Sales

₦533.5K

YoY\_Sales\_Diff -₦5.463K

YoY\_Growth -2.03%

Year, Quaters, Mo...

All

ProductCategory

All

# SALES REPORT



Total Orders

5K



Quantity Sold

10K

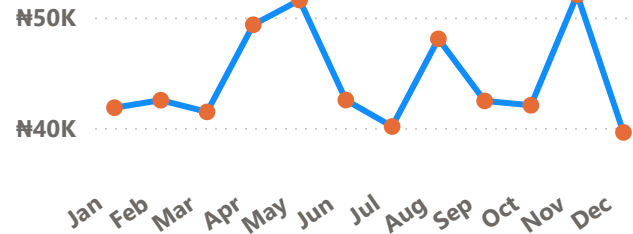


Average Order

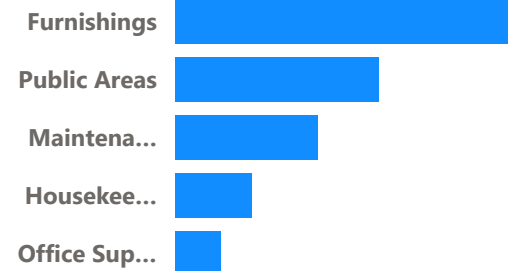
₦106.7

- ☐ Arizona
- ☐ California
- ☐ Colorado
- ☐ Florida
- ☐ Georgia
- ☐ Illinois
- ☐ Louisiana
- ☐ Massachuse...
- ☐ Missouri

## Total Sales by Month



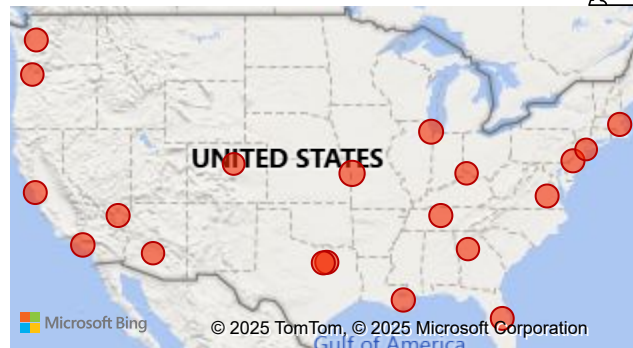
## Total Sales by ProductCategory



## ProductID Total Sales Price

37	₦32,700.0	\$300
38	₦27,500.0	\$250
86	₦22,360.0	\$215
62	₦21,614.0	\$202
55	₦17,800.0	\$200
60	₦27,300.0	\$195
54	₦16,350.0	\$150
60	₦18,251.0	\$120
Total	₦533,479.0	\$4,963

## Total Sales by PropertyCity

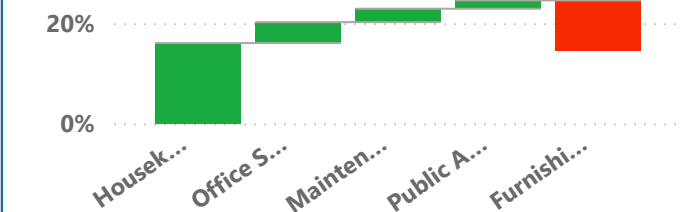


## PropertyState Total Sales YoY\_Sales\_Diff YoY\_Growth

Washington	₦26,595.0	-₦579	-4.26%
Virginia	₦53,429.0	-₦6,223	-20.86%
Texas	₦26,957.0	-₦2,961	-19.79%
Tennessee	₦26,973.0	-₦1,399	-9.86%
Pennsylvania	₦26,907.0	-₦3,133	-20.86%
Oregon	₦25,425.0	₦1,583	13.28%
Ohio	₦25,405.0	-₦1,407	-10.50%

## YoY\_Growth by Category

● Increase ● Decrease





ProductName	ProductCategory	Total Sales	Quantity Sold
Hand Towel	Housekeeping	¥620.0	124
Total		¥620.0	124