

# proto.io



## MyFundiApp

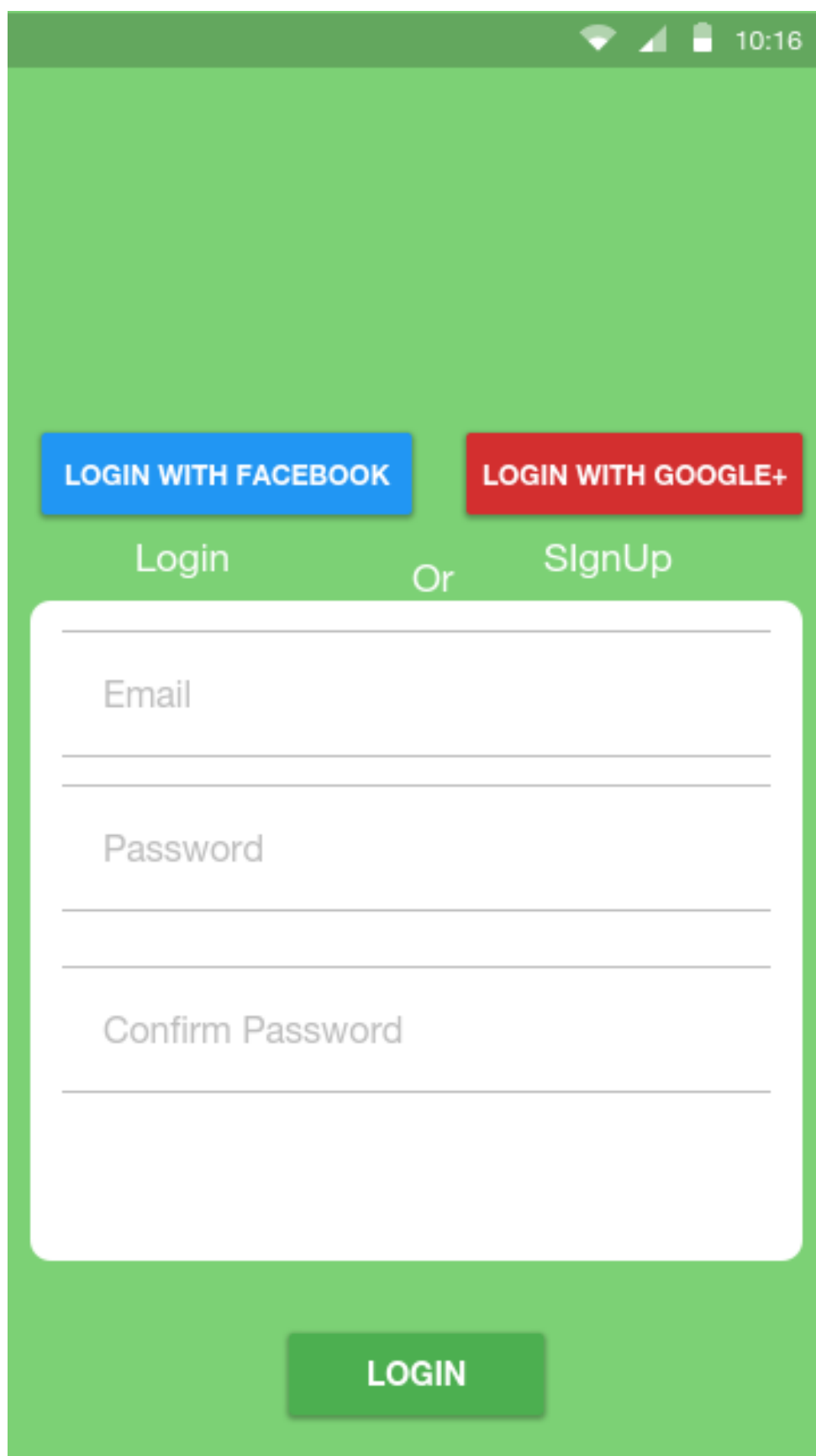
Joseph GM



9

screens





A mobile application login screen with a green background. At the top, a status bar shows a Wi-Fi icon, signal strength bars, a battery icon, and the time 10:16. Below the status bar, there are two buttons: a blue button labeled "LOGIN WITH FACEBOOK" and a red button labeled "LOGIN WITH GOOGLE+". Below these buttons, the text "Login Or SignUp" is displayed. In the center, there is a white rounded rectangle containing three input fields: "Email", "Password", and "Confirm Password". At the bottom of the screen, there is a green button labeled "LOGIN".

10:16

LOGIN WITH FACEBOOK

LOGIN WITH GOOGLE+

Login Or SignUp

Email

Password

Confirm Password

LOGIN

10:16

CREATE JOB

Artisan Type:

Job Description:

Location:

Date & Time of the Job:

Budget:

CREATE

10:27

ARTISAN AVAILABLE

NAME:	HOURLY RATE	SELECT
JAMES	500	<input checked="" type="checkbox"/>
DAVID	200	<input checked="" type="checkbox"/>

REQUEST BID

10:29

**JOBS AVAILABLE**

CLIENT	JOB DESCRIPTION	BIDS
JAMES	Change wiring	<div>Bid</div>
DAVID	Extend balcony	<div>Bid</div>

BID FOR JOBS


10:29

FUND BID 12345

Electrician David

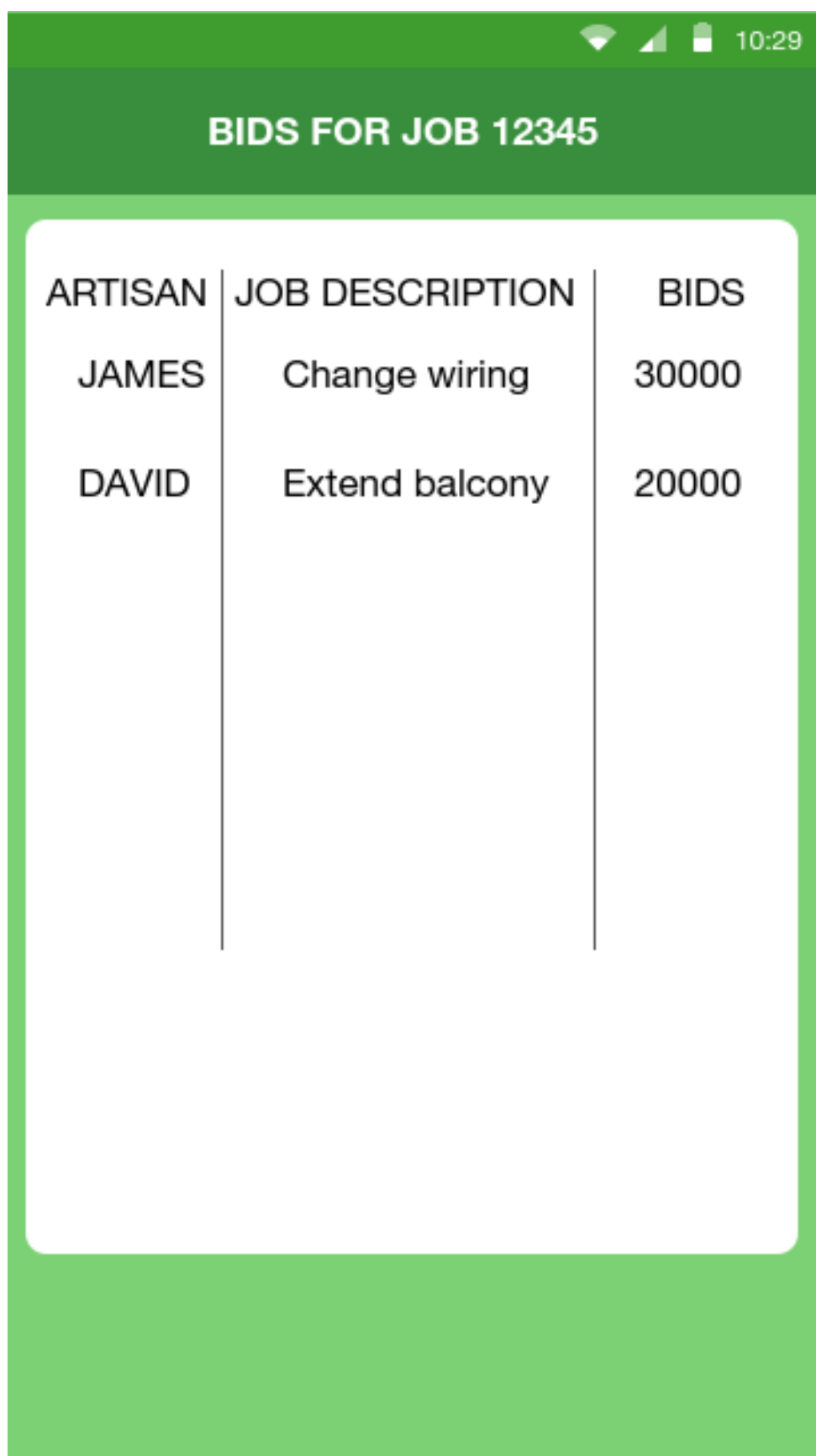
Change wiring

Karen

Date & Time of the Job: 

20000

FUND BID



The image shows a mobile application interface with a green header and a light green body. The header contains the text "BIDS FOR JOB 12345". The body contains a table with three columns: "ARTISAN", "JOB DESCRIPTION", and "BIDS". The table has two rows of data: James with a bid of 30000 for "Change wiring", and David with a bid of 20000 for "Extend balcony".

ARTISAN	JOB DESCRIPTION	BIDS
JAMES	Change wiring	30000
DAVID	Extend balcony	20000




10:29

REQUEST PAYMENT

Electrician David

Change wiring

Karen

Date & Time of the Job: 

20000

REQUEST PAYMENT

10:36


APPROVE PAYMENT

Electrician David

Change wiring

Karen

Rate Fundi



20000

APPROVE PAYMENT