


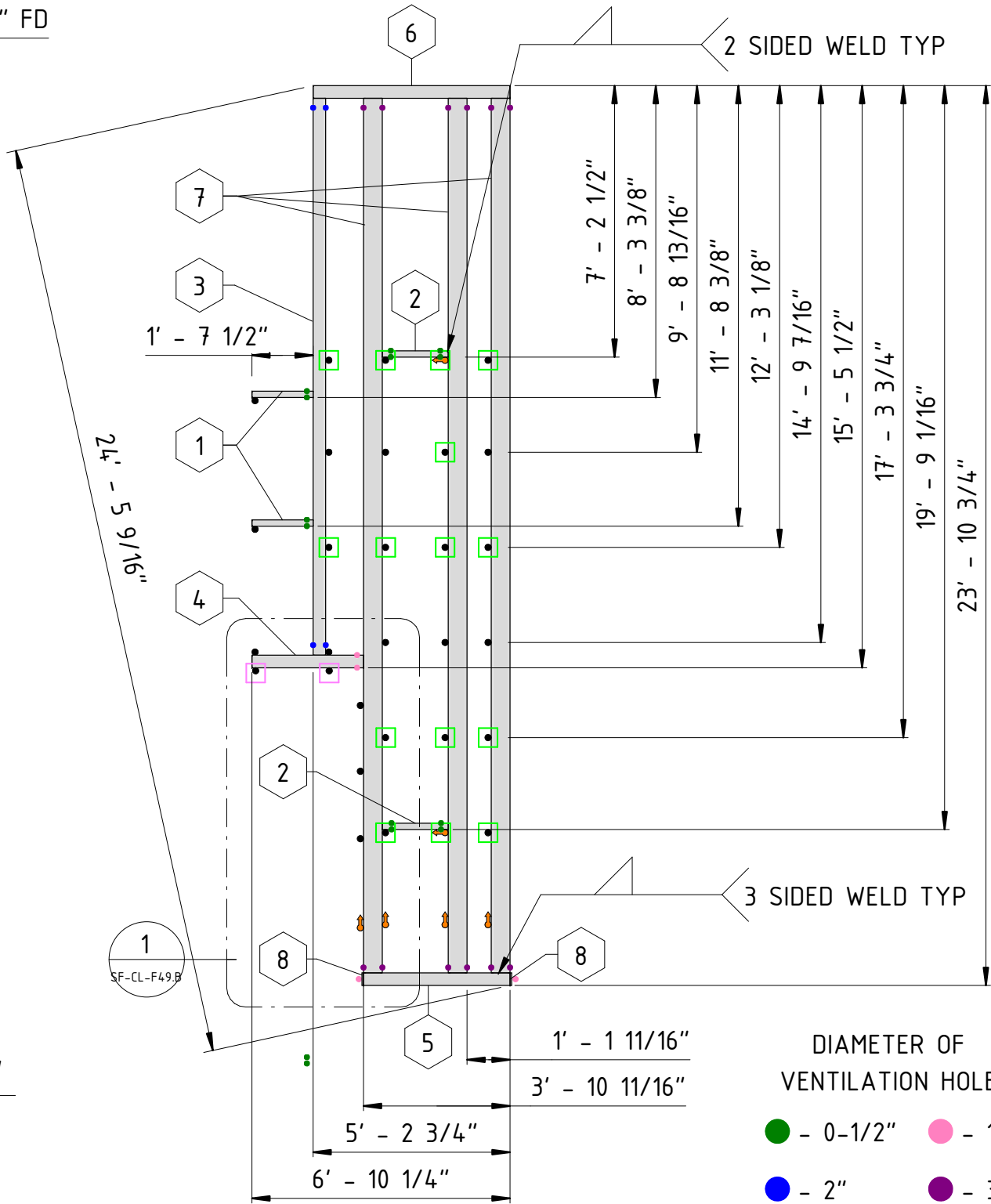
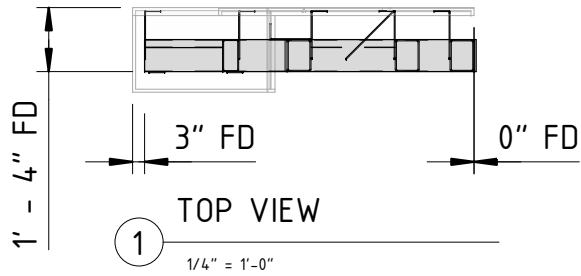


-  3/8 GRAVITY
-  3/8 SEISMIC
-  3/8 FLEX



SF-CL-F49.B

2 SIDE VIEW





1/4" = 1'-0"

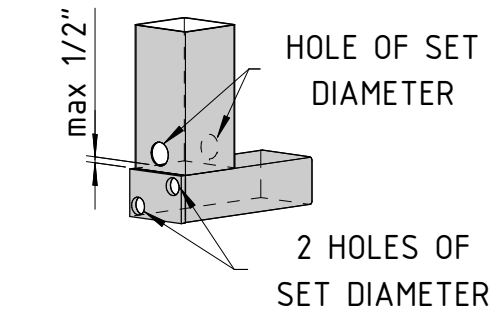
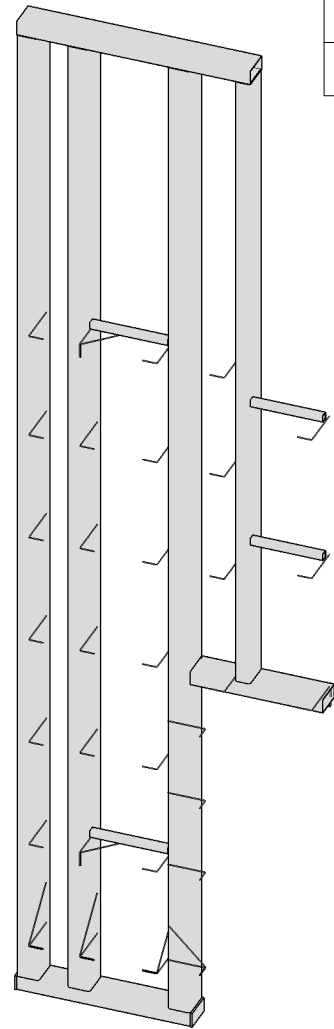
3 FRAME VIEW

1/4" = 1'-0"

APPROVED SIGNATURE:

DIAMETER OF VENTILATION HOLE




-  - 0-1/2"
-  - 1-1/2"
-  - 2"
-  - 3"



LOCATION OF HOLES

3/4" = 1'-0"

STEEL TAKE OFF			
MARK	TYPE	COUNT	LENGHT
1	HSS 2x2x1/8	2	1' - 7 1/2"
2	HSS 2x2x1/8	2	1' - 9"
3	HSS 8x4x1/4	1	14' - 9 1/2"
4	HSS 8x4x1/8	1	2' - 11 9/16"
5	HSS 8x4x1/8	1	3' - 10 11/16"
6	HSS 8x4x1/8	1	5' - 2 3/4"
7	HSS 8x6x5/16	3	23' - 2 3/4"
8	PLATE 1/2"	2	4" X 8"

ANCHOR TAKE OFF		
SYMBOL	TYPE	Q-TY
	FLEX	28
	GRAVITY	4
	SEISMIC	2

* PENCIL RODS CIRCLED GREEN WILL NEED TO BE SHORTER THAN OTHERS DUE TO JOINT REVEAL BY AT LEAST 1/4"

* PENCIL RODS CIRCLED IN PINK MUST BE 5/16" DIAMETER

* PENCIL ROD NOT TO BE LONGER THAN 12"

REVISIONS:

STAMP
OF
APPROVAL



PROJECT

CLEVELAND OH TEMPLE

BRECKSVILLE ROAD (SOUTH OF LONGAND DRIVE)
INDEPENDENCE, OHIO 44131

QTY #:

FACE:

BACKING:

OVERALL:

MATERIAL:

COLOR:

FINISH: HDG

P.M. : Brent Lynch

DRAFTER: ORIGIN

DATE:

WEIGHT:

SQFT:

PART#:

CL-F49

PAGE #:

SF-CL-F49