



PC1



R01.BRL

eth0


192.168.30.5

ether2

10.10.1.2/30

dhcp-server

192.168.30.5 - 192.168.30.254





r4

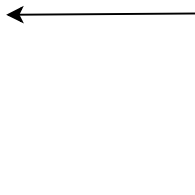
30.1/24

server1=3

92.168.30.250

ether3

10.10.3.2/30





R01.MSK

PC2

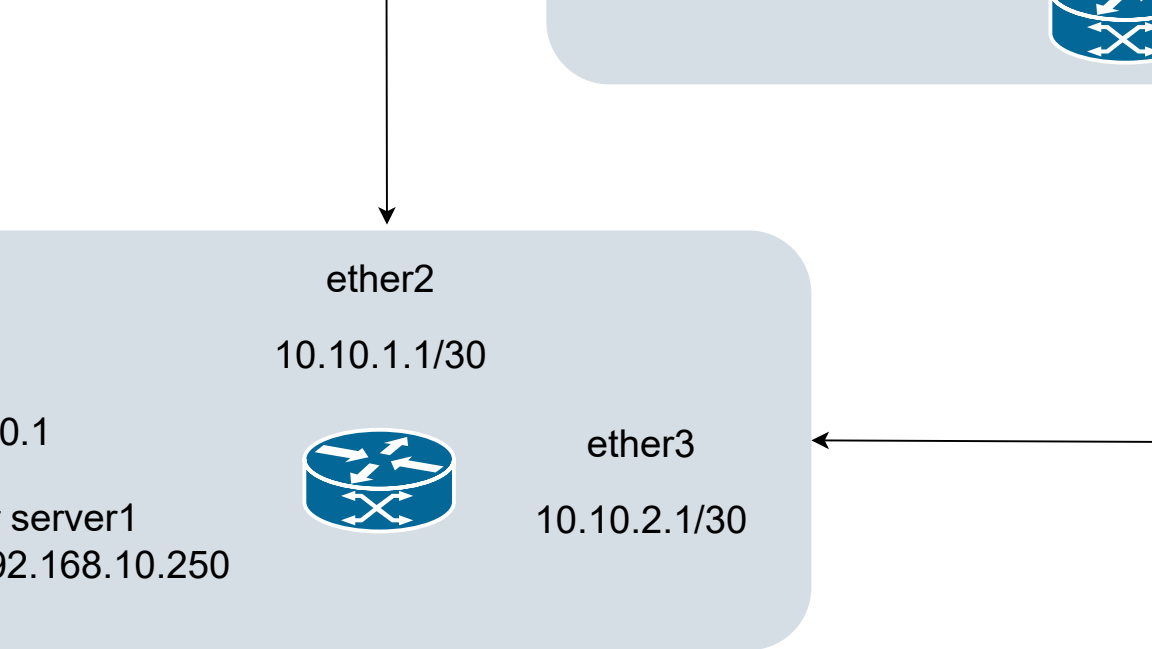



ether4

192.168.1

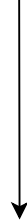
dhcp-server

192.168.10.5 - 19





R01.FRT



ether2

10.10.3.1/30

ether

192.168.


ether3

10.10.2.2/30




dhcp-server

192.168.20.5 - 1



4  
20.1  
er server1  
192.168.20.250



PC2

