

TESLA SALES DATA

\$6bn

SalesAmount

86K

Total Sales Count

\$2bn

TotalGrossProfit

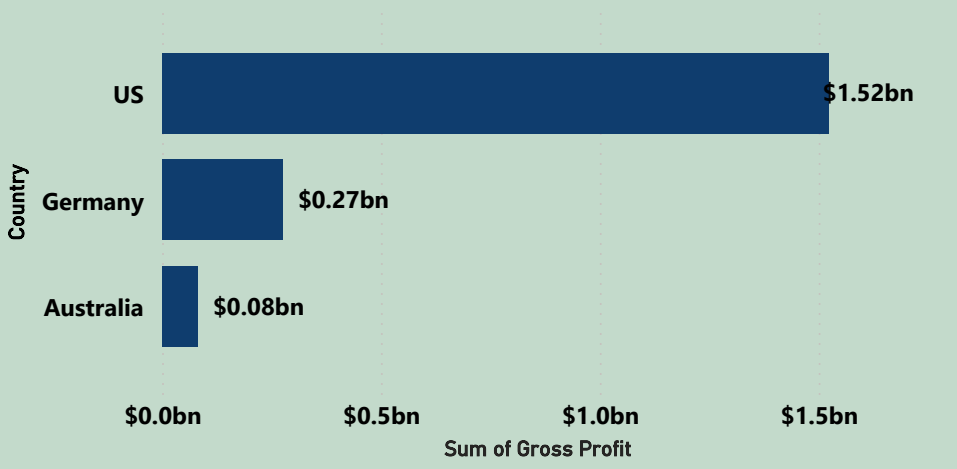
0.29

GrossProfitMargin

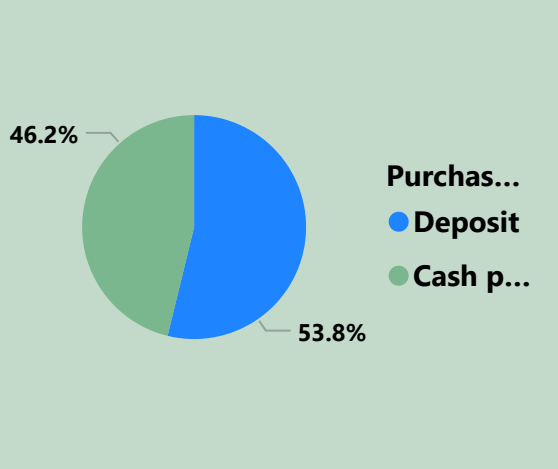
\$75.25K

AveragePrice

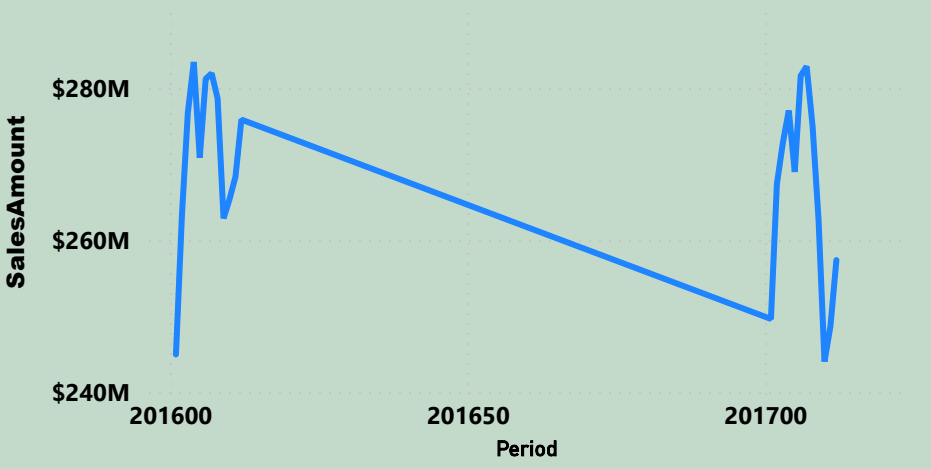
Sum of Gross Profit by Country



Sales Amount by Purchase type



SalesAmount by Period



| Model | Sum of SalesAmount |
|---------|-----------------------|
| Model S | \$248,786,232,187,500 |
| Model X | \$302,517,617,272,500 |
| Total | \$551,303,849,460,000 |

| Version | 60D AWD | | 75 RWD | | 75D AWD | | 90D | | 90D AWD | |
|-----------|------------------|---------------|------------------|-----------------|------------------|---------------|------------------|-----------------|------------------|---------------|
| Country | TotalGrossProfit | SalesAmount | TotalGrossProfit | SalesAmount | TotalGrossProfit | SalesAmount | TotalGrossProfit | SalesAmount | TotalGrossProfit | SalesAmount |
| Australia | \$4,575,553 | \$16,695,000 | \$30,460,136 | \$152,499,900 | \$1,090,692 | \$2,119,600 | \$8,626,089 | \$39,760,000 | \$746,668 | \$1,111,111 |
| Total | \$195,520,131 | \$670,174,400 | \$289,395,215 | \$1,165,984,400 | \$226,532,186 | \$655,562,000 | \$294,891,381 | \$1,064,960,000 | \$127,351,729 | \$393,939,393 |