

Total number of employee			
874			

GENDER DISTRIBUTION BY REGION			
Location	Female	Male	Total
Abuja	144	160	304
Kaduna	151	186	337
Lagos	111	122	233
Total	406	468	874

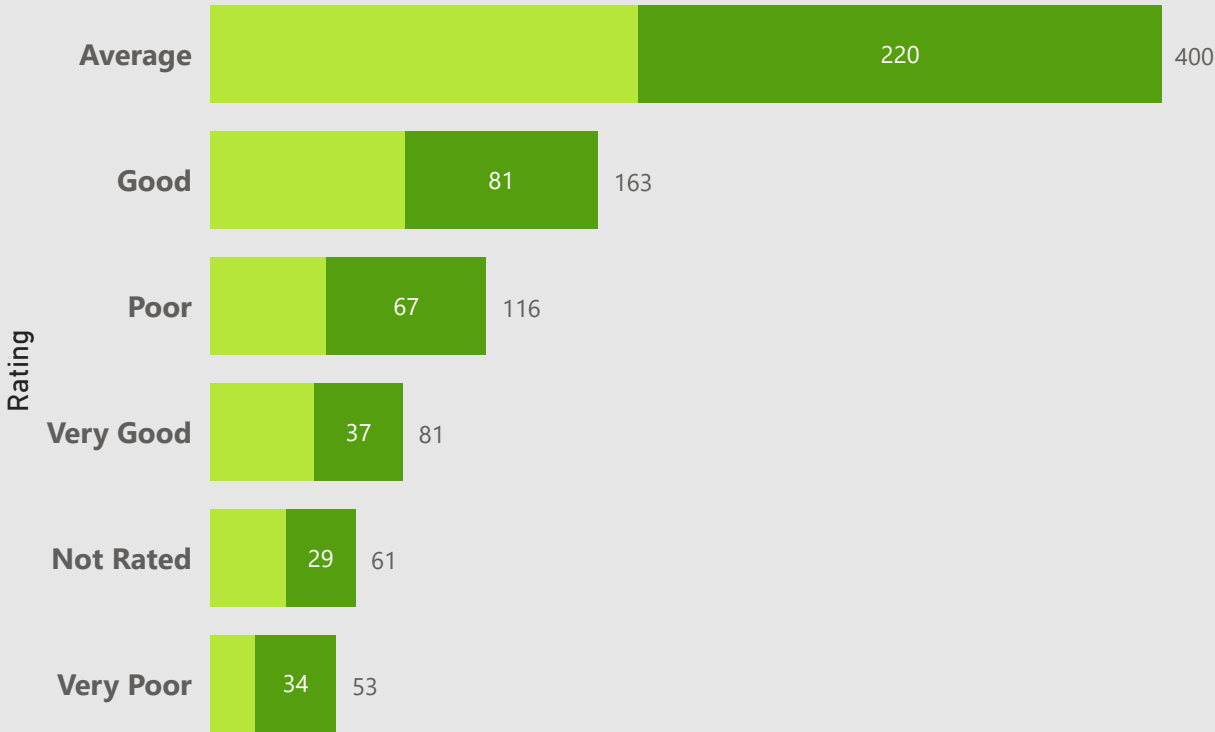
GENDER DISTRIBUTION BY DEPT.			
Department	Female	Male	Total
+ Accounting	27	38	65
+ Business Development	38	36	74
+ Engineering	35	40	75
+ Human Resources	37	36	73
+ Legal	32	48	80
+ Marketing	31	32	63
+ Product Management	39	41	80
+ Research and Development	32	33	65
+ Sales	32	43	75
+ Services	39	38	77
+ Support	30	45	75
+ Training	34	38	72
Total	406	468	874

RATING BASED ON GENDER


Rating	Female	Male	Total
Average	180	220	400
Good	82	81	163
Not Rated	32	29	61
Poor	49	67	116
Very Good	44	37	81
Very Poor	19	34	53
Total	406	468	874

Count of Name by Rating and Gender

Gender ● Female ● Male



Sum of Salary by Gender



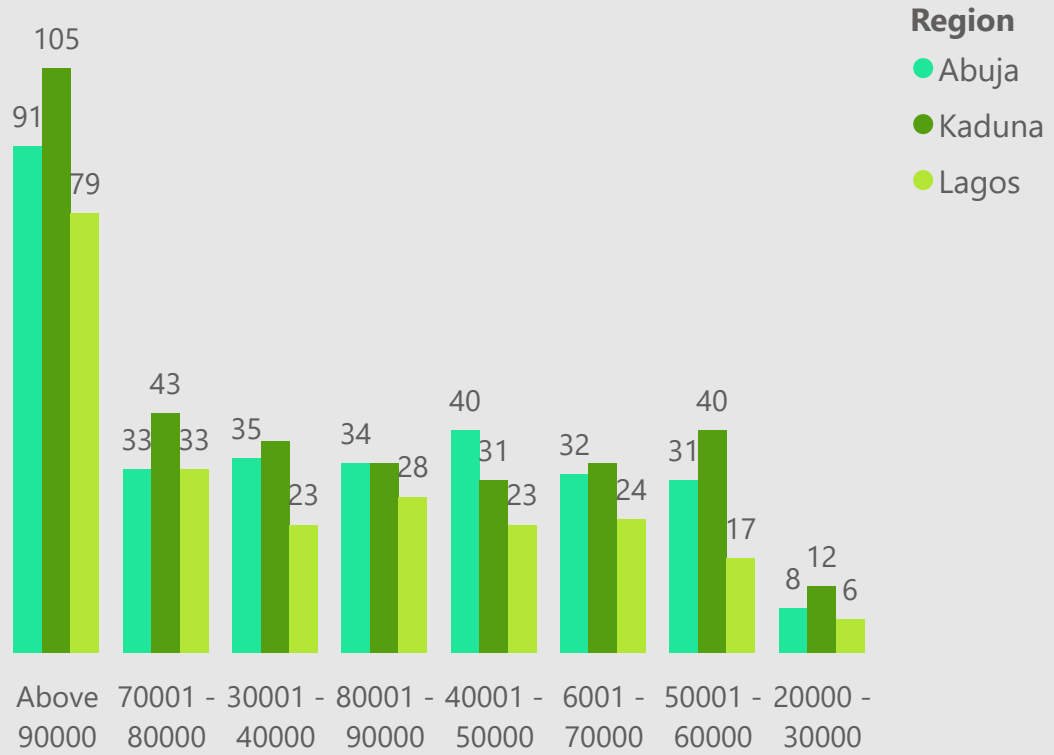
Average salary by Dept			
Department	Female	Male	Total
Accounting	72814	78086	75896
Business Development	74667	78043	76309
Engineering	74868	69413	71959
Human Resources	67062	76006	71473
Legal	69904	74503	72663
Marketing	79108	74262	76646
Product Management	71558	72581	72082
Research and Development	67888	71592	69768
Sales	70144	72947	71751
Services	74161	79328	76711
Support	71586	76980	74823
Training	77579	75092	76266
Total	72610	74891	73832

Average of Salary by Location and Gender

Gender ● Female ● Male



Salary Distribution by Region



Sum of New Salary by Gender

