

BANK LOAN REPORT | SUMMARY



State

All

Grade

All

Purpose

All

Total Loan Application

38.6K

MTD

4.3K

MoM

6.9%

Total Funded Amount

\$435.8M

MTD

\$54.0M

MoM

13.0%

Total Amount Received

\$473.1M

MTD

\$58.1M

MoM

15.8%

Average Interest Rate

12.0%

MTD

12.4%

MoM

3.5%

Average Interest Rate

13.3%

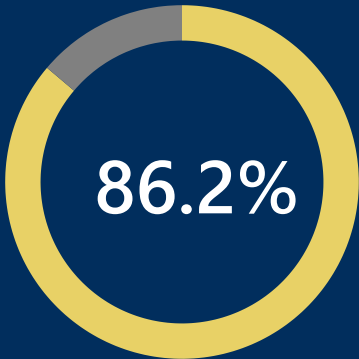
MTD

13.7%

MoM

2.7%

GOOD LOAN ISSUED



Good Loan Application

33K

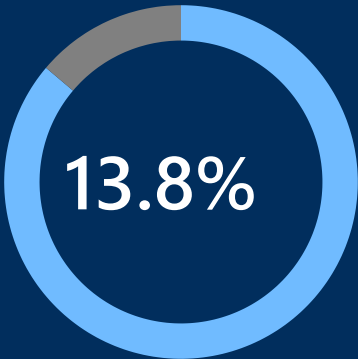
Good Loan Funded Amount

\$370.2M

Good Loan Amount Recieved

\$435.8M

BAD LOAN ISSUED



Bad Loan Application

5K

Bad Loan Funded Amount

65.5M

Bad Loan Amount Recieved

\$37.3M

LOAN STATUS

Loan Status	Total Loan Application	Total Funded Amount	Total Amount Recieved	MTD Funded Amount	MTD Amount Recieved	Average int rate	Average DT
Current	1098	\$18,866,500	\$24,199,914	\$3,946,625	\$4,934,318	15.10%	14.72%
Charged Off	5333	\$65,532,225	\$37,284,763	\$8,732,775	\$5,324,211	13.88%	14.00%
Fully Paid	32145	\$351,358,350	\$411,586,256	\$41,302,025	\$47,815,851	11.64%	13.17%
Grand Total	38576	\$435,757,075	\$473,070,933	\$53,981,425	\$58,074,380	12.05%	13.33%

BANK LOAN REPORT | OVERVIEW



Selected Measure

Total Loan Application

State

All

Grade

All

Good vs Bad

All

Total Loan Application

38.6K

MTD

4.3K

MoM

6.9%

Total Funded Amount

\$435.8M

MTD

\$54.0M

MoM

13.0%

Total Amount Received

\$473.1M

MTD

\$58.1M

MoM

15.8%

Average Interest Rate

12.0%

MTD

12.4%

MoM

3.5%

Average Interest Rate

13.3%

MTD

13.7%

MoM

2.7%

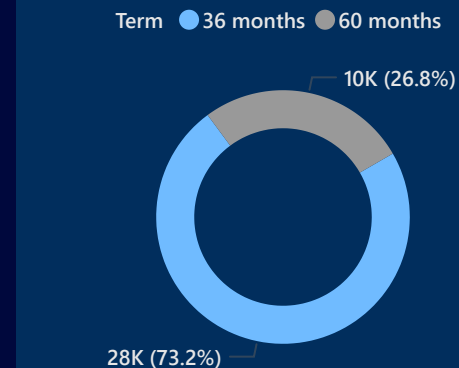
Total Loan Application by Month




Total Loan Application by address_state



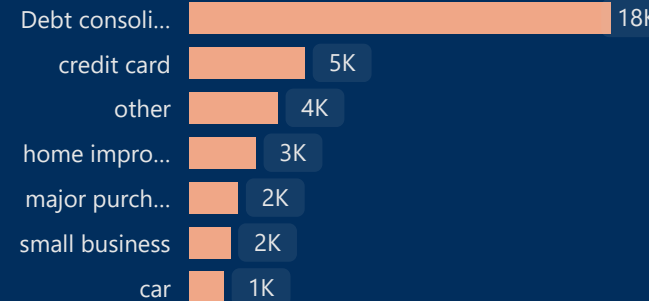
Total Loan Application by Term



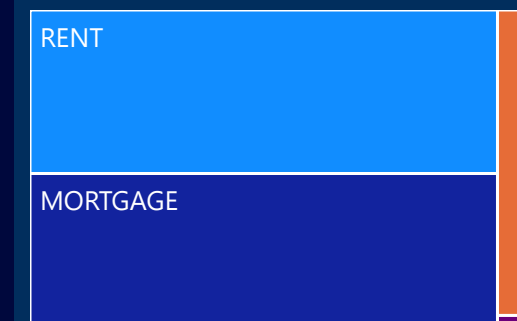
Total Loan Application by Employee length



Total Loan Application by Purpose



Total Loan Application by Home ownership



BANK LOAN REPORT | DETAILS



Total Loan Application

38.6K

MTD

4.3K

MoM

6.9%

Total Funded Amount

\$435.8M

MTD

\$54.0M

MoM

13.0%

Total Amount Received

\$473.1M

MTD

\$58.1M

MoM

15.8%

Average Interest Rate

12.0%

MTD

12.4%

MoM

3.5%

Average Interest Rate

13.3%

MTD

13.7%

MoM

2.7%

State

All



Grade

All



Good vs Bad

All



id	purpose	grade	sub_grade	issue_date	Total Funded Amount	Sum of int_rate	Sum of installment	Total Amount Recieved
54734	Debt consolidation	B	B4	Monday, August 09, 2021	\$25,000	0.12	829.10	\$29,330
55742	credit card	B	B5	Saturday, May 08, 2021	\$7,000	0.11	228.22	\$8,216
57245	Debt consolidation	C	C2	Wednesday, March 10, 2021	\$1,200	0.13	40.50	\$1,458
57416	Debt consolidation	C	C3	Tuesday, November 09, 2021	\$10,800	0.14	366.86	\$13,208
58915	Debt consolidation	B	B3	Thursday, April 08, 2021	\$7,500	0.10	162.34	\$5,844
59006	credit card	C	C5	Thursday, September 09, 2021	\$3,000	0.14	102.92	\$3,705
61390	credit card	A	A5	Wednesday, February 10, 2021	\$4,000	0.08	125.13	\$4,452
61419	Debt consolidation	D	D2	Wednesday, February 10, 2021	\$5,600	0.15	194.02	\$6,475
62102	Debt consolidation	B	B1	Saturday, April 10, 2021	\$3,200	0.10	103.08	\$3,414
65426	car	B	B1	Monday, August 09, 2021	\$4,000	0.11	131.22	\$2,755
65640	home improvement	C	C2	Saturday, May 08, 2021	\$5,000	0.11	87.19	\$3,154
66431	Debt consolidation	B	B5	Tuesday, February 09, 2021	\$2,525	0.12	84.12	\$3,028
66749	Debt consolidation	C	C4	Wednesday, December 08, 2021	\$10,625	0.13	360.43	\$12,975