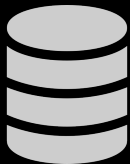




Overview Analysis

Time Analysis

Details



Uber Trip Analysis | Overview Analysis

Date

6/1/2024

6/30/2024

City

All

\$1.6M

Total Booking Amount

103.7K

Total Bookings

349K miles

Total Trip Distance

\$15.0

Average Bookings Amount

3 miles

Average Trip Distance

16min

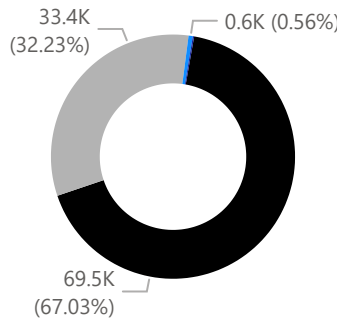
Average Trip Time

Total Booking Amount

Total Bookings

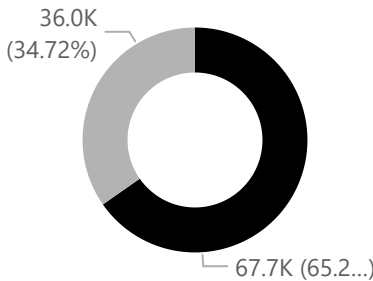
Total Trip Distance

Total Bookings by Payment_type



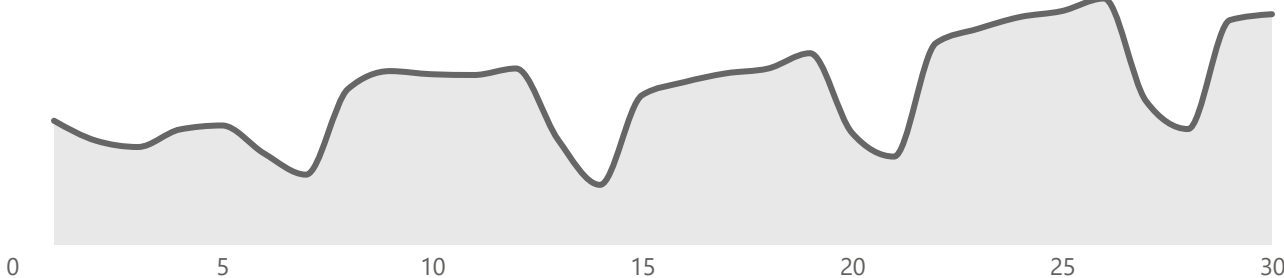
● Uber Pay
● Cash
● Amazon ...
● Google ...

Total Bookings by Trip Type(Day/Night)



● DayTrip
● NightTrip

Total Bookings by Day



Location Analysis

Most Frequent Pickup Point

Penn Station/Madison Sq West

Most Frequent Dropoff Point

Upper East Side North

Farthest Trip

Pickup:→Drop-off: (116924.0miles)

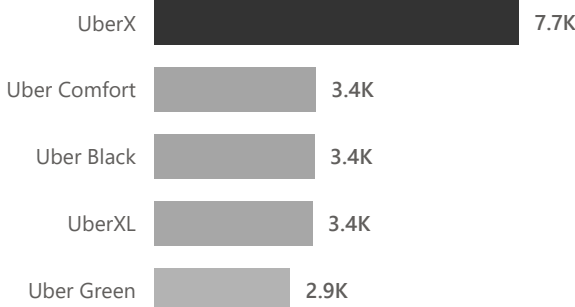
Vehicle type Analysis

	Vehicle	Total Booking Amount	Total Bookings	Total Trip Distance 2	Average Bookings Amount
	Uber Black	\$250,192	16710	56,149	\$15
	Uber Comfort	\$253,995	17078	56,790	\$15
	Uber Green	\$216,181	14498	48,778	\$15
	UberX	\$583,880	38744	131,496	\$15
	UberXL	\$249,424	16698	55,721	\$15

Total Bookings by Location



Most Preferred vehicle for Location





Uber Trip Analysis | Time Analysis

Date

6/1/2024

6/30/2024

City

All

\$1.6M

Total Booking Amount

103.7K

Total Bookings

349K miles

Total Trip Distance

\$15.0

Average Bookings Amount

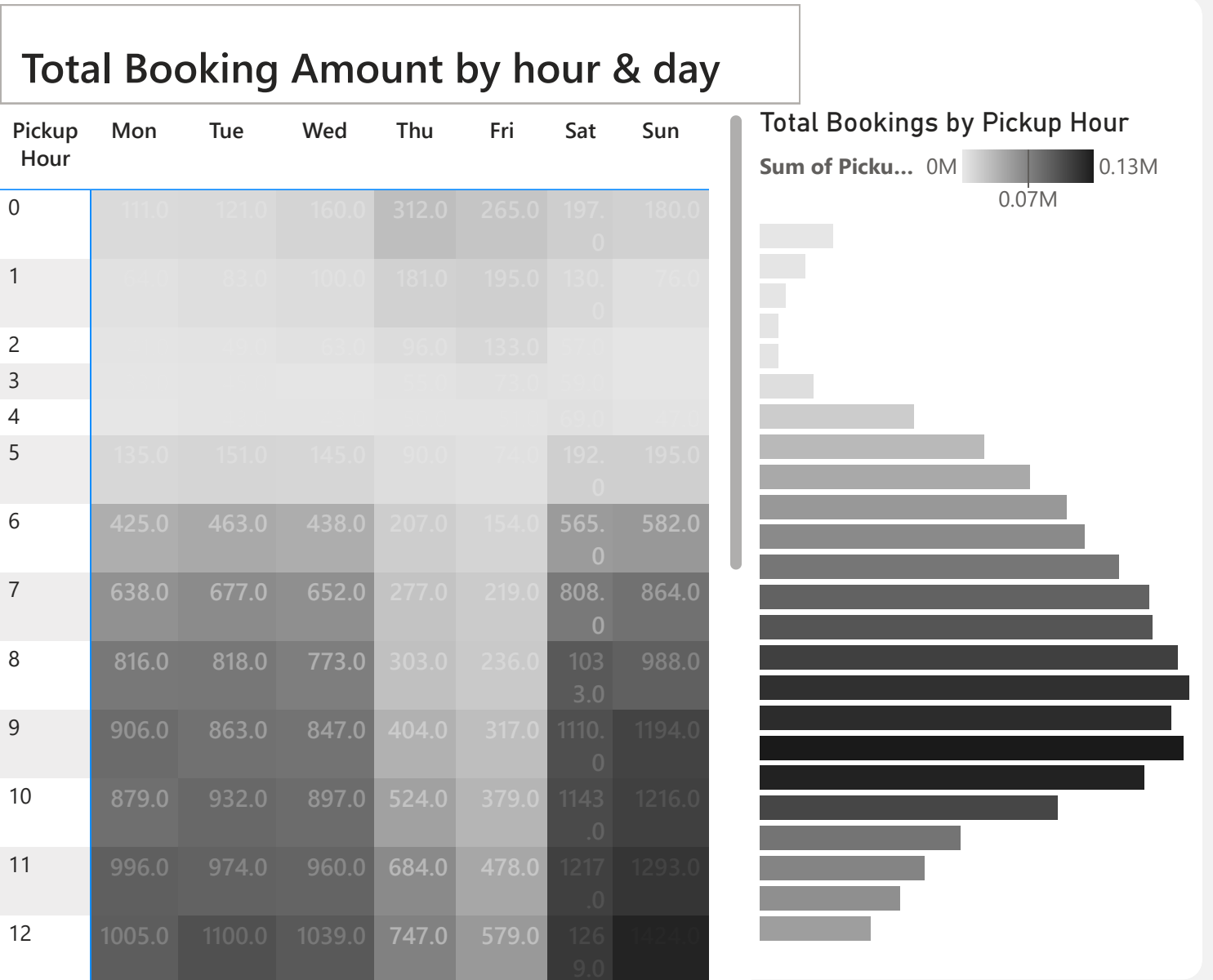
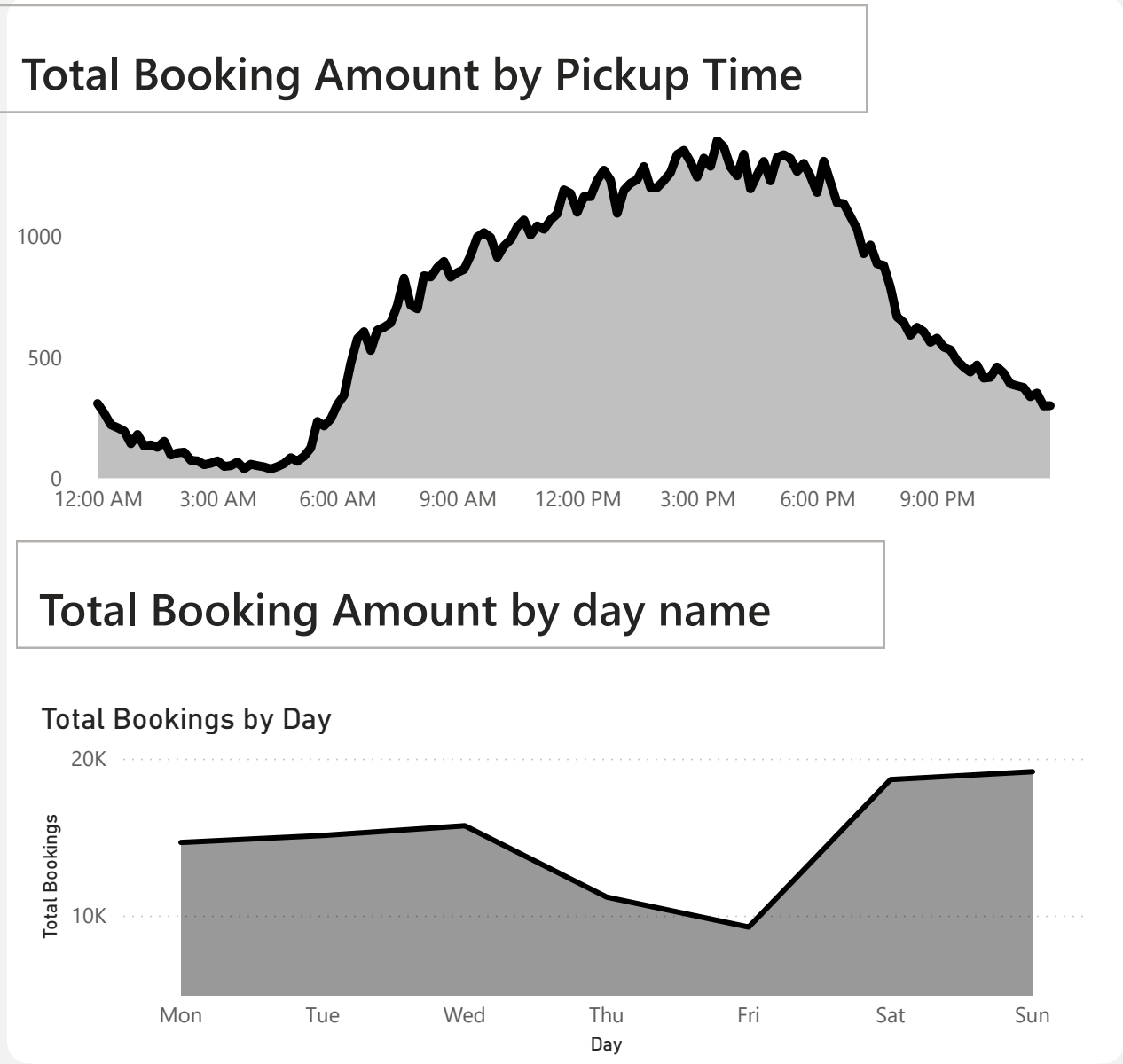
3 miles

Average Trip Distance

16min

Average Trip Time

Total Booking Amount	Total Bookings	Total Trip Distance
----------------------	----------------	---------------------





Uber Trip Analysis | Details



Overview Analysis

Time Analysis

Details



Trip ID	Pick up Date	Sum of Pickup Hour	Vehicle	Payment_type	No of Passengers	Total Trip Distance 2	Total Booking Amount	Location	Total Bookings
1	06/01/2024	0	UberX	Uber Pay	1	5.60	\$21.5	East Village	1.0
2	06/01/2024	0	Uber Black	Cash	1	1.72	\$8.0	Lincoln Square East	1.0
3	06/01/2024	0	Uber Black	Cash	1	3.41	\$13.0	Sutton Place/Turtle Bay North	1.0
4	06/01/2024	0	UberX	Cash	1	1.81	\$9.0	Prospect-Lefferts Gardens	1.0
5	06/01/2024	0	Uber Black	Cash	1	1.89	\$8.0	Garment District	1.0
6	06/01/2024	0	UberX	Cash	6	3.29	\$14.0	Central Harlem	1.0
7	06/01/2024	0	UberX	Cash	2	2.05	\$8.5	Lincoln Square East	1.0
8	06/01/2024	0	Uber Comfort	Cash	2	3.54	\$12.5	Clinton East	1.0
9	06/01/2024	0	Uber Green	Cash	1	1.10	\$5.5	Clinton East	1.0
10	06/01/2024	0	UberX	Uber Pay	2	1.90	\$11.6	Lenox Hill East	1.0
11	06/01/2024	0	UberXL	Uber Pay	1	6.66	\$28.5	Clinton East	1.0
12	06/01/2024	0	Uber Comfort	Uber Pay	2	13.12	\$36.5	Kips Bay	1.0
13	06/01/2024	0	Uber Green	Cash	1	12.59	\$37.0	JFK Airport	1.0
14	06/01/2024	0	UberXL	Cash	1	1.10	\$5.5	Clinton East	1.0
15	06/01/2024	0	UberX	Cash	1	9.00	\$27.0	Morningside Heights	1.0
16	06/01/2024	0	Uber Black	Uber Pay	1	2.12	\$10.4	Kips Bay	1.0
17	06/01/2024	0	UberXL	Uber Pay	1	3.00	\$13.0	Midtown North	1.0
18	06/01/2024	0	Uber Comfort	Uber Pay	1	3.10	\$14.6	Greenwich Village South	1.0
19	06/01/2024	0	UberXL	Uber Pay	1	5.63	\$21.3	East Williamsburg	1.0
20	06/01/2024	0	Uber Green	Uber Pay	1	1.53	\$8.6	Clinton East	1.0
21	06/01/2024	0	Uber Comfort	Cash	1	1.70	\$8.5	Fort Greene	1.0
22	06/01/2024	0	UberXL	Uber Pay	1	5.80	\$25.5	Penn Station/Madison Sq West	1.0
23	06/01/2024	0	Uber Comfort	Uber Pay	1	2.50	\$10.5	Penn Station/Madison Sq West	1.0
24	06/01/2024	0	Uber Comfort	Uber Pay	1	4.59	\$21.2	Clinton East	1.0
26	06/01/2024	0	UberX	Cash	1	1.08	\$7.0	East Village	1.0
27	06/01/2024	0	Uber Green	Cash	1	1.90	\$7.0	Clinton East	1.0
28	06/01/2024	0	UberX	Uber Pay	1	8.18	\$33.2	Kips Bay	1.0
29	06/01/2024	0	UberXL	Uber Pay	1	6.54	\$23.5	Kips Bay	1.0
30	06/01/2024	0	UberXL	Uber Pay	6	3.68	\$19.0	Lenox Hill East	1.0
31	06/01/2024	0	UberX	Cash	1	1.90	\$8.5	Murray Hill	1.0
32	06/01/2024	1	UberXL	Cash	1	2.40	\$9.0	East Harlem South	1.0
Total		1410768			146478	348,933.81	\$1,553,672.8		103728.0