



2022 GTB OPERATION SEGMENT DASHBOARD

Total Assets

6bn

Total Revenue

536M

PAT

165M

Net operating Income

456M

Customer Deposit

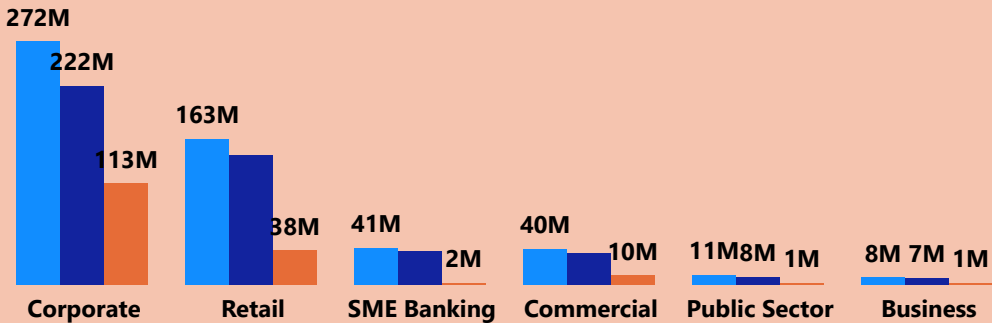
4bn

Customer Loan

2bn

Performance Overview by Operating Segment

● Total Revenue ● Net operating Income ● PAT



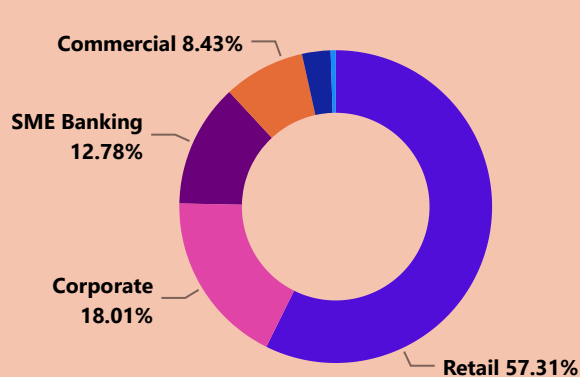
Total Revenue by Operating Segments



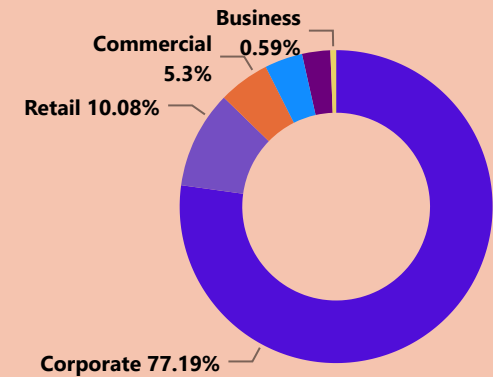
Operating Segments

- Business
- Commercial
- Corporate
- Public Sector
- Retail
- SME Banking

Customer Deposit by Operating Segments



Customer Loan by Operating Segments



Operating Expenses by Operating Segments

