

# Ecommerce Sales Dashboard

Segment

Consumer

Corporate

Home Office

YTD Sales

\$11.53M

▼ -0.83%

YTD Profit

\$1.34M

▲ 4.50%

YTD Concatenated QTY

#107.2K

▼ -7.29%

YTD Profit Margin

11.58%

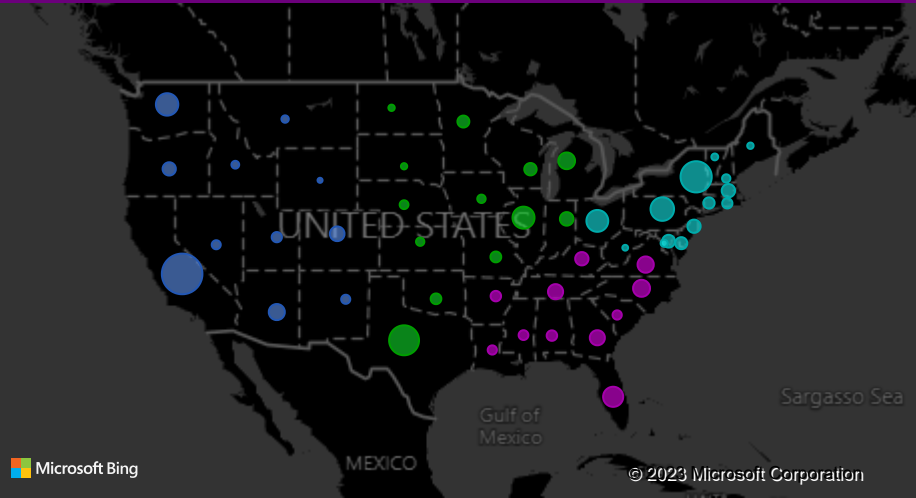
▲ 5.37%

## Sales by Category


Category	YTD Sales	PYTD Sales	YOY Sales	Trend
Technology	\$2.10M	\$2.13M	-1.37%	▼
Furniture	\$2.52M	\$2.50M	0.73%	▲
Office Supplies	\$6.92M	\$7.00M	-1.22%	▼

## Sales by State


Region ● Central ● East ● South ● West



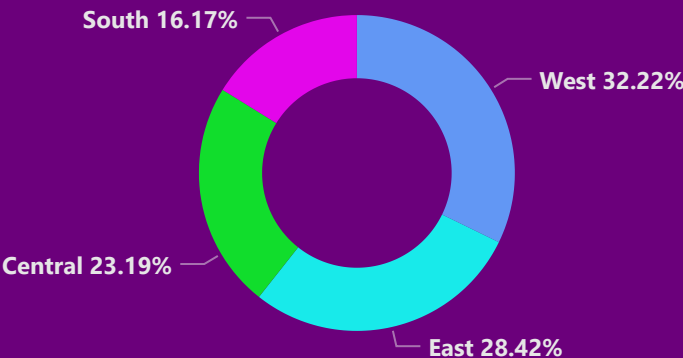
## Top 5 Product by YTD Sales



## Bottom 5 Product by YTD Sales



## YTD Sales by Region



## YTD Sales by Shipping Type

