

HR ANALYTICS DASHBOARD

Associates Degree

Bachelor's Degree

Doctoral Degree

High School

Master's Degree

Overall EMPLOYEE

3K

Attrition

492

Attrition Rate

16.82%

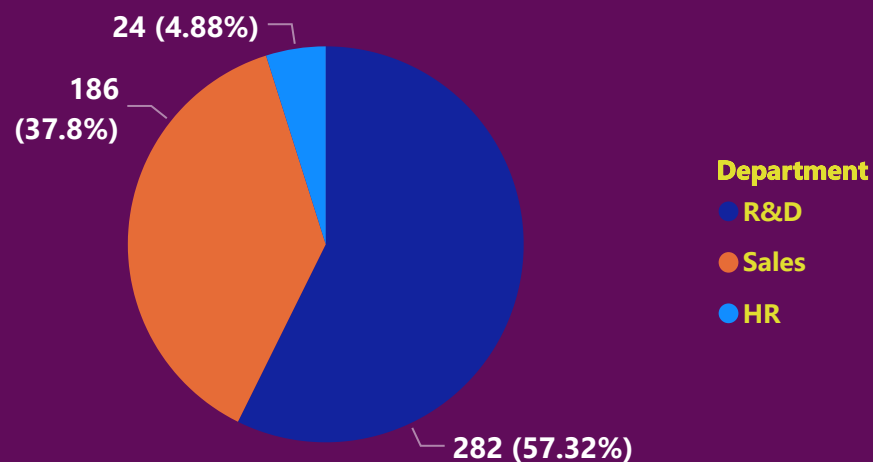
Active Employees

2K

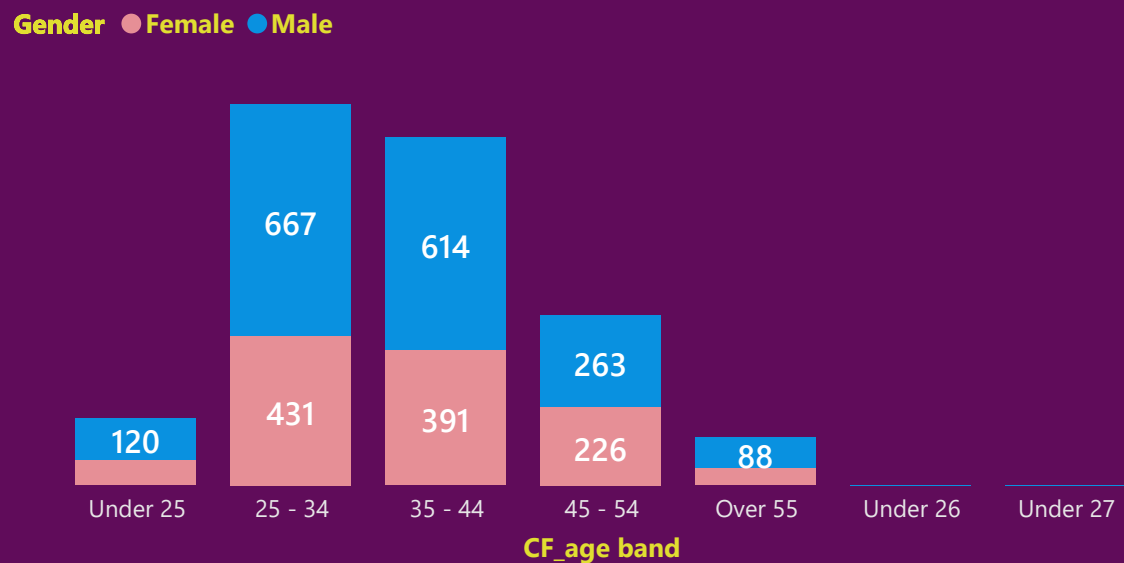
Average Age

37

Department Wise Attrition



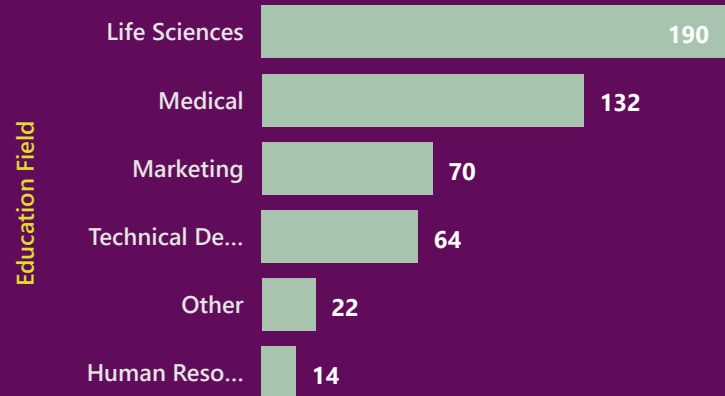
No of Employee by Age Group



Job Satisfaction Rating

Job Role	1	2	3	4	Total
Healthcare Representative	52	38	85	86	261
Human Resources	20	32	26	26	104
Laboratory Technician	111	94	146	158	509
Manager	42	42	54	66	204
Manufacturing Director	51	64	97	76	288
Research Director	30	32	54	44	160
Research Scientist	108	104	178	190	580
Sales Executive	138	108	182	223	651
Sales Representative	24	42	54	48	168

Education Field Wise Attrition



Attrition Rate by Gender for Different age Group

