

HR ATTENDANCE DASHBOARD

Apr 22

May 22

Jun 22

Presence %

91.55%

WFH %

11.15%

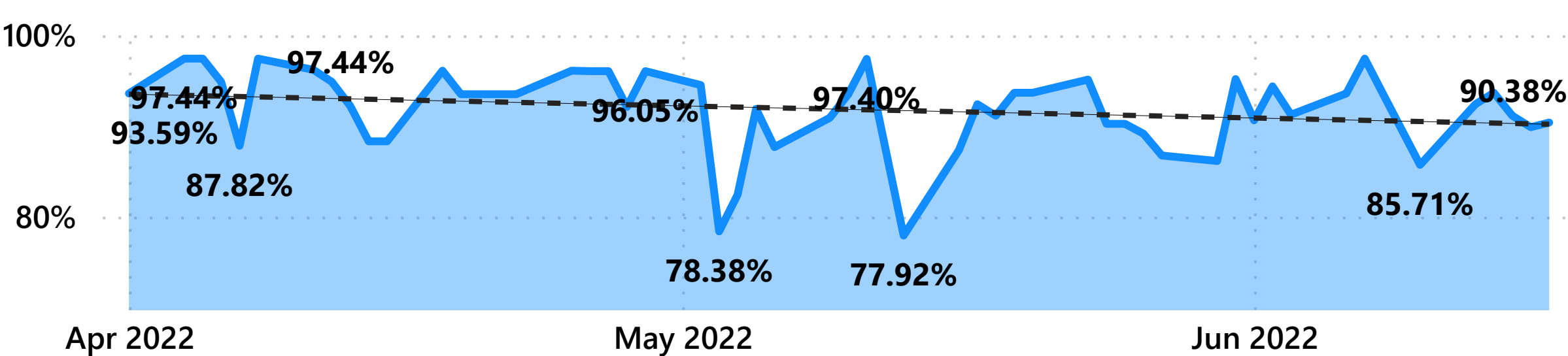
SL %

1.08%

Overall Attendance %

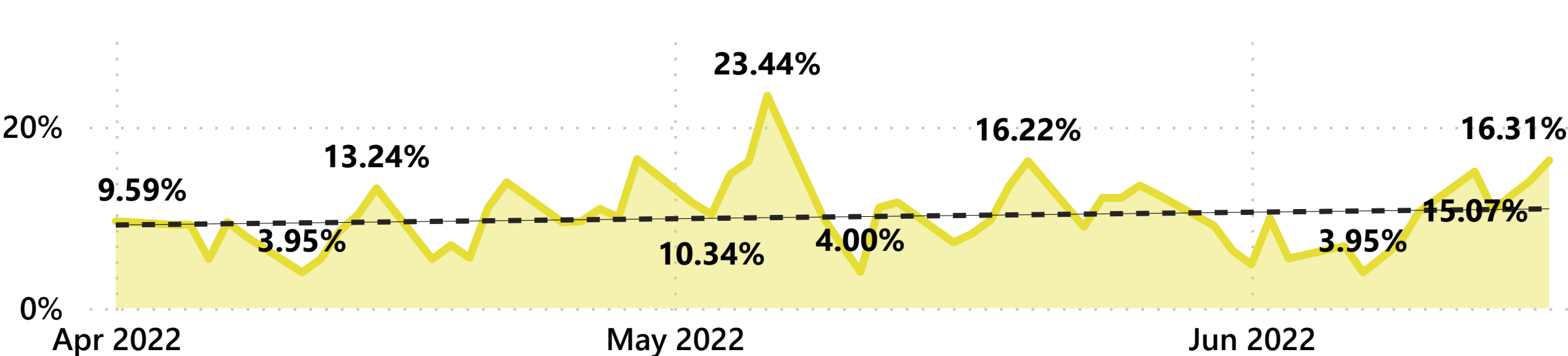
Name	Presence %	WFH %	SL %
Zaiden Wheeler	92.86%	100.00%	0.00%
Xiomara Ruiz	92.86%	1.92%	3.57%
Will Mahoney	94.64%	3.77%	0.00%
Weston Horton	91.07%	1.96%	0.00%
Tucker Austin	89.83%	1.89%	3.39%
Trystan Ortega	72.22%	0.00%	1.85%
Tori Shannon	98.21%	0.00%	0.00%
Titus Andersen	96.43%	0.00%	2.68%
Total	91.55%	11.15%	1.08%

Presence % by Date



Day of week	Presence %
Tue	92.69%
Mon	92.66%
Wed	91.89%
Thu	90.54%
Fri	90.08%
Sat	0.00%
Total	91.55%

WFH % by Date

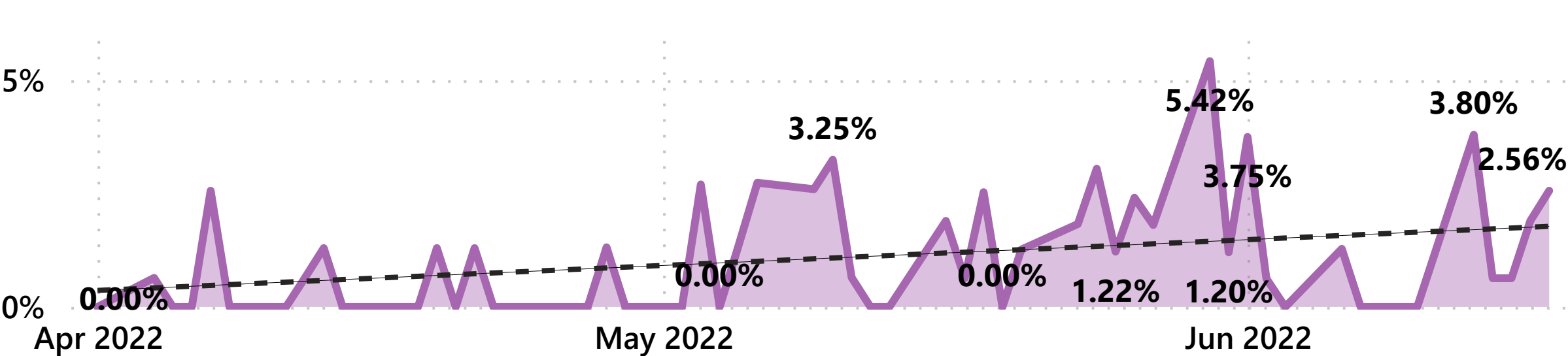


Day of week	WFH %
Fri	13.83%
Mon	10.01%
Sat	0.00%
Sun	0.00%
Thu	12.86%
Total	11.15%

Employee Absence

Name	Friday, April 01, 2022	Saturday
Aditya Walls		
Adriel Pace	P	WO
Adyson Moyer	P	WO
Alexander Davenport		
Total	HML	WO

SL % by Date



Day of week	SL %
Fri	0.69%
Mon	1.59%
Sat	0.00%
Sun	0.00%
Thu	1.03%
Tue	1.20%
Total	1.08%