



View by Sub-Cat and City



view by Customer and Segment

Region

Central

East

South

Category

Furnit...

Office
Suppl...

Techn...

Profit Margin

12.45%

Total Profit

1.43M

Total Quantity

38K

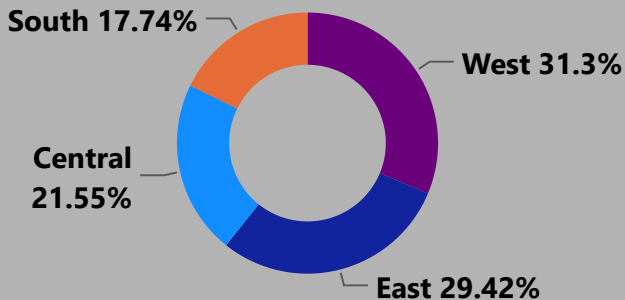
Total sales

11.49M

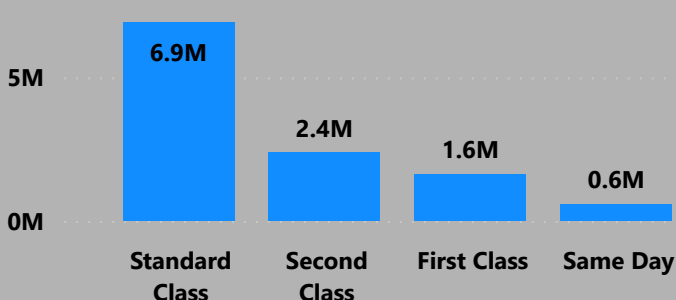
Total Transaction

10K

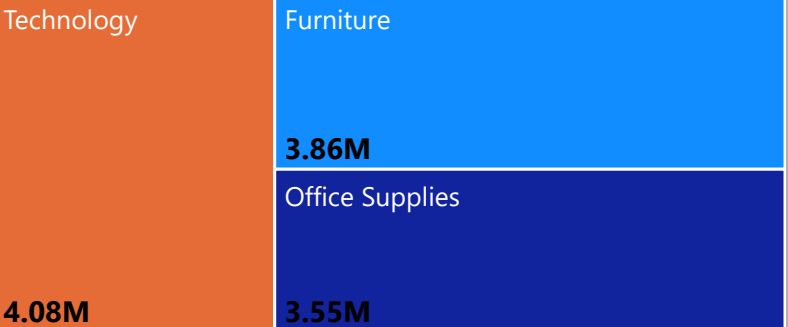
Total sales by Region



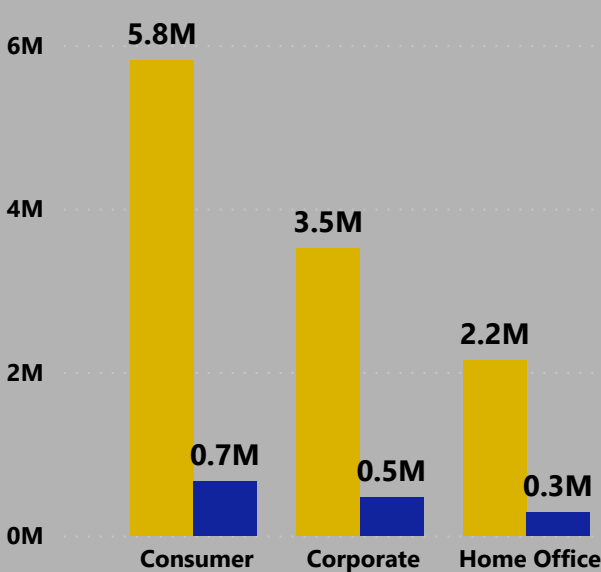
Total sales by Ship Mode



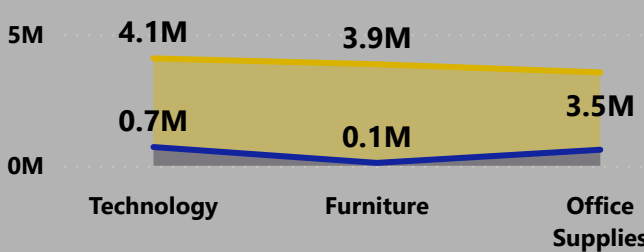
Total sales by Category



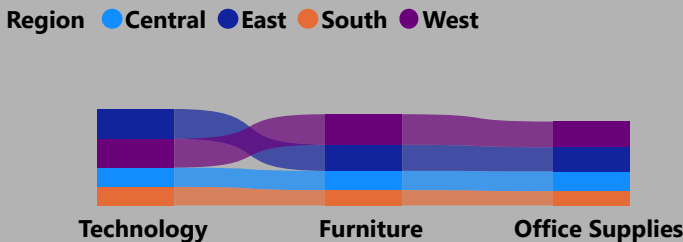
Total sales and Total Profit by Segment



Total sales and Total Profit by Category



Total sales by Category and Region



Customer Name	Total Transaction	Total sales
Aaron Bergman	6	1,984.48
Aaron Hawkins	11	11,459.55
Aaron Smayling	10	9,088.88
Adam Bellavance	18	35,390.58
Adam Hart	20	9,664.27
Adam Shillingsburg	25	14,436.83
Adrian Barton	20	143,857.71
Adrian Hane	16	7,796.52
Adrian Shami	3	278.58
Aimee Bixby	12	3,111.24
Alan Barnes	14	3,625.51
Alan Dominguez	12	24,777.96
Total	9994	11,488,062.07