

# Sales Channel Analytics

Sales Channel

All

Month

All

Region

All

Total Revenue

2bn

Total Opportunities

486

Highest Earning Region

East (895M)

Best Performing Partner

Direct (645M)

Conversion Rate

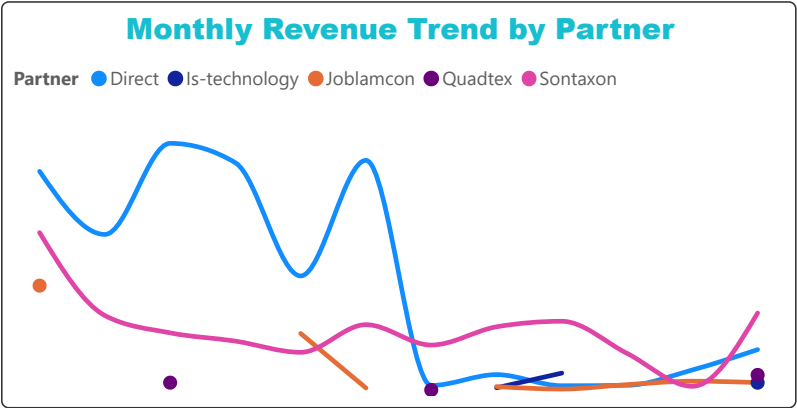
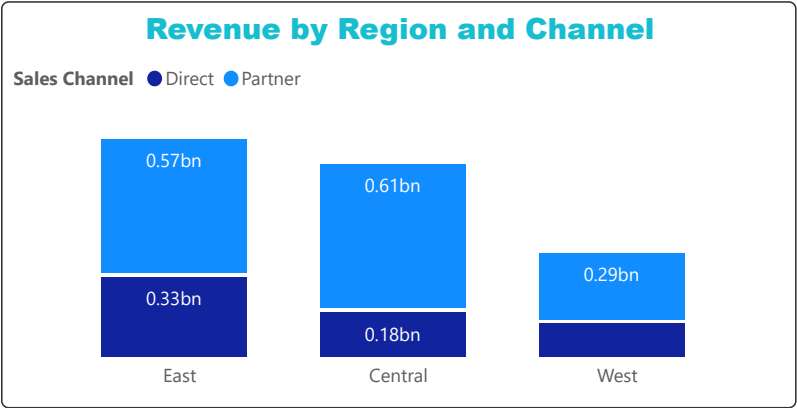
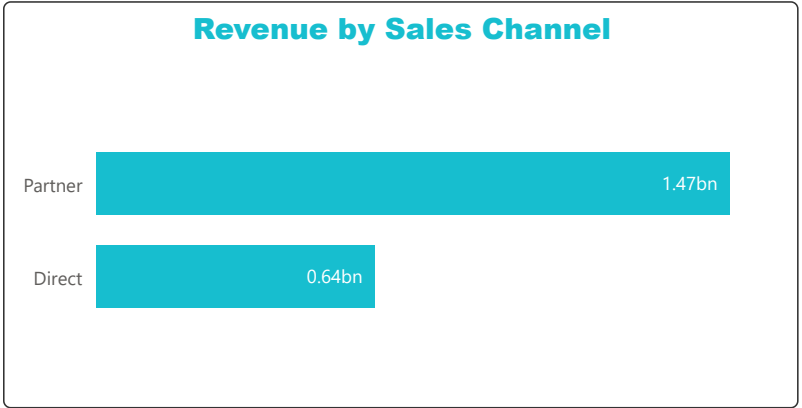
1.00

Average Sales Duration

455.87

Untapped Opportunities

487



Top 10 Partners by Revenue			
Partner	Total Opportunities	Average Deal Size	Total Revenue
Bamgreen	1	11,303,295.00	11303295
Canezap	4	5,709,147.75	22836591
Daltpouch	2	6,250,684.50	12501369
Dantech	2	6,983,451.00	13966902
Direct	216	2,985,600.65	644889741
Flexzim	3	6,304,209.67	18912629
Free-electronics	5	4,245,067.20	21225336
Is-technology	5	6,904,996.00	34524980
Joblamcon	28	4,751,175.29	133032908
kan-dom	2	6,589,817.50	13179635
Kanlam	2	7,317,051.00	14634102
Konkdom	2	9,105,556.00	18211112
Konktom	2	6,612,019.50	13224039
Medfax	3	5,864,643.00	17593929
mediaphase	1	11,888,801.00	11888801
Quadsoloace	2	7,590,910.50	15181821
Quadtex	5	6,138,555.60	30692778
Quo-planet	2	7,977,345.00	15954690
quotechi	3	6,958,141.00	20874423
Songreen	2	5,949,439.50	11898879
Sontaxon	90	5,849,100.57	526419051
Stimsanlux	2	7,724,970.50	15449941
Trioice	3	5,761,596.33	17284789
Ventolane	4	3,979,918.50	15919674
Vivastreet	2	8,028,719.50	16057439

