



BANK LOAN REPORT | SUMMARY

Total Loan Applications

38.6K

MTD

4.3K

MoM

6.9%

Total Funded Amount

\$435.8M

MTD

\$54.0M

MoM

0.1

Total Amount Received

\$473.1M

MTD

\$58.1M

MoM

15.8%

Avg Interest Rate

12.0%

MTD

12.4%

MoM

0.0

Avg DTI

13.3%

MTD

13.7%

MoM

2.7%

Summary

Overview

Details

State

All

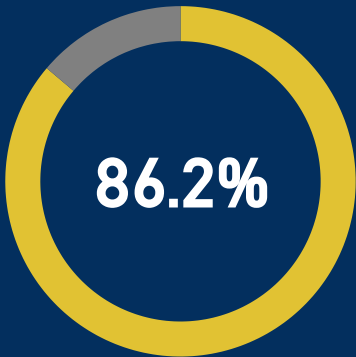
Grade

All

Purpose

All

GOOD LOAN ISSUED



Good Loan Applications

33.2K

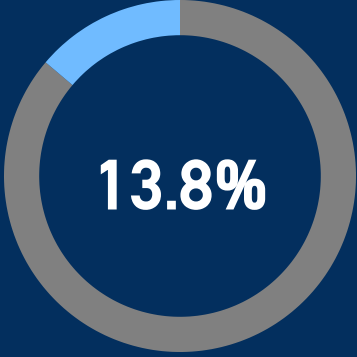
Good Loan Funded Amount

\$370.2M

Good Loan Amount Received

435.8M

BAD LOAN ISSUED



Bad Loan Applications

5.3K

Bad Loan Funded Amount

\$65.5M

Bad Loan Amount Received

\$37.3M

LOAN STATUS

| Loan Status | Total Loan Applications | Total Funded Amount | Total Amount Received | MTD Funded Amount | MTD Amount Received | Avg Interest Rate | Avg DTI |
|-------------|-------------------------|---------------------|-----------------------|-------------------|---------------------|-------------------|---------|
| Current | 1098 | \$1,88,66,500 | \$2,41,99,914 | \$39,46,625 | \$49,34,318 | 15.10% | 14.72% |
| Charged Off | 5333 | \$6,55,32,225 | \$3,72,84,763 | \$87,32,775 | \$53,24,211 | 13.88% | 14.00% |
| Fully Paid | 32145 | \$35,13,58,350 | \$41,15,86,256 | \$4,13,02,025 | \$4,78,15,851 | 11.64% | 13.17% |
| Grand Total | 38576 | \$43,57,57,075 | \$47,30,70,933 | \$5,39,81,425 | \$5,80,74,380 | 12.05% | 13.33% |



BANK LOAN REPORT | OVERVIEW

Total Loan Applications

38.6K

MTD

4.3K

MoM

6.9%

Total Funded Amount

\$435.8M

MTD

\$54.0M

MoM

0.1

Total Amount Received

\$473.1M

MTD

\$58.1M

MoM

15.8%

Avg Interest Rate

12.0%

MTD

12.4%

MoM

0.0

Avg DTI

13.3%

MTD

13.7%

MoM

2.7%

Summary

Overview

Details

Select Measure

Total Loan Applicati... ▾

State

All ▾

Grade

All ▾

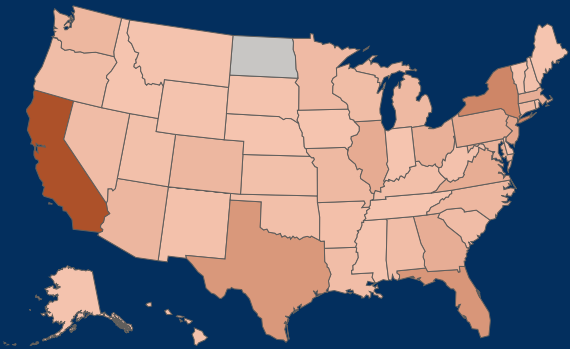
Good vs Bad Loan

All ▾

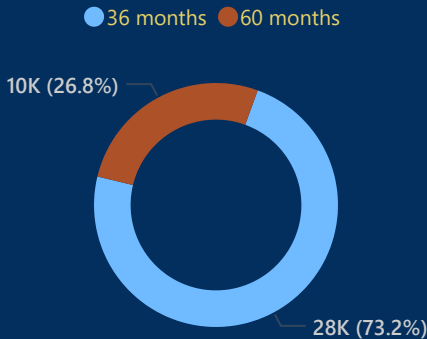
Total Loan Applications by Month



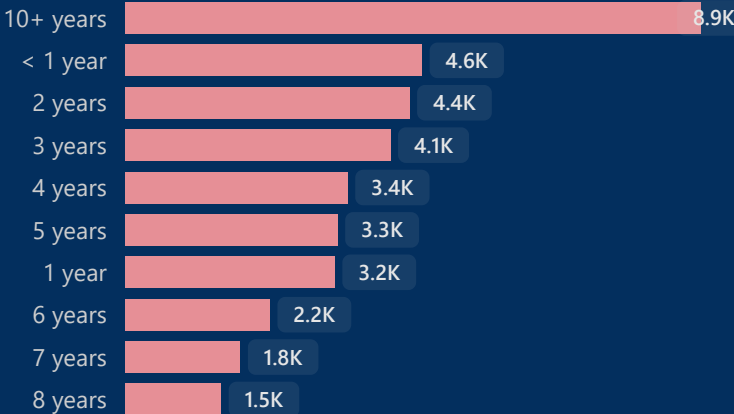
Total Loan Applications by State



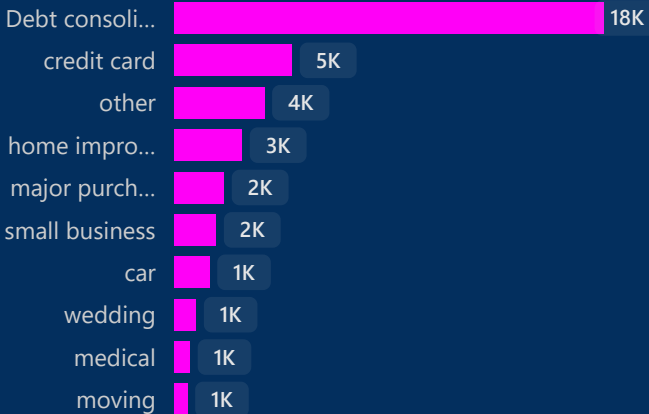
Total Loan Applications by Term



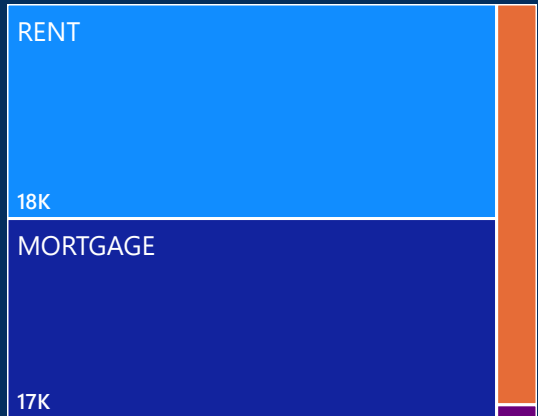
Total Loan Applications by Employee Length



Total Loan Applications by Purpose



Total Loan Applications by Home Ownership





BANK LOAN REPORT | DETAILS

Total Loan Applications

38.6K

MTD

4.3K

MoM

6.9%

Total Funded Amount

\$435.8M

MTD

\$54.0M

MoM

0.1

Total Amount Received

\$473.1M

MTD

\$58.1M

MoM

15.8%

Avg Interest Rate

12.0%

MTD

12.4%

MoM

0.0

Avg DTI

13.3%

MTD

13.7%

MoM

2.7%

Summary

Overview

Details

State

All

Grade

All

Good vs Bad Loan

All

| ID | Purpose | Home Ownership | Grade | Sub Grade | Issue Date | Funded Amount | Int Rate | Installment | Amount Received |
|-------|--------------------|----------------|-------|-----------|-------------------|---------------|----------|-------------|-----------------|
| 54734 | Debt consolidation | RENT | B | B4 | 09 August 2021 | \$25,000 | 0.12 | 829.10 | \$29,330 |
| 55742 | credit card | RENT | B | B5 | 08 May 2021 | \$7,000 | 0.11 | 228.22 | \$8,216 |
| 57245 | Debt consolidation | OWN | C | C2 | 10 March 2021 | \$1,200 | 0.13 | 40.50 | \$1,458 |
| 57416 | Debt consolidation | RENT | C | C3 | 09 November 2021 | \$10,800 | 0.14 | 366.86 | \$13,208 |
| 58915 | Debt consolidation | RENT | B | B3 | 08 April 2021 | \$7,500 | 0.10 | 162.34 | \$5,844 |
| 59006 | credit card | MORTGAGE | C | C5 | 09 September 2021 | \$3,000 | 0.14 | 102.92 | \$3,705 |
| 61390 | credit card | MORTGAGE | A | A5 | 10 February 2021 | \$4,000 | 0.08 | 125.13 | \$4,452 |
| 61419 | Debt consolidation | RENT | D | D2 | 10 February 2021 | \$5,600 | 0.15 | 194.02 | \$6,475 |
| 62102 | Debt consolidation | RENT | B | B1 | 10 April 2021 | \$3,200 | 0.10 | 103.08 | \$3,414 |
| 65426 | car | MORTGAGE | B | B1 | 09 August 2021 | \$4,000 | 0.11 | 131.22 | \$2,755 |
| 65640 | home improvement | MORTGAGE | C | C2 | 08 May 2021 | \$5,000 | 0.11 | 87.19 | \$3,154 |
| 66431 | Debt consolidation | RENT | B | B5 | 09 February 2021 | \$2,525 | 0.12 | 84.12 | \$3,028 |
| 66749 | Debt consolidation | MORTGAGE | C | C4 | 08 December 2021 | \$10,625 | 0.13 | 360.43 | \$12,975 |
| 66943 | Debt consolidation | RENT | B | B4 | 10 August 2021 | \$2,800 | 0.11 | 61.57 | \$3,144 |
| 66964 | Debt consolidation | MORTGAGE | D | D3 | 08 June 2021 | \$7,500 | 0.13 | 253.58 | \$9,129 |
| 67503 | Debt consolidation | MORTGAGE | A | A4 | 09 October 2021 | \$10,000 | 0.09 | 316.11 | \$11,280 |
| 68163 | small business | MORTGAGE | A | A3 | 10 February 2021 | \$3,000 | 0.07 | 92.82 | \$3,342 |
| 68381 | Debt consolidation | RENT | A | A5 | 08 March 2021 | \$6,625 | 0.09 | 209.54 | \$7,542 |
| 68817 | major purchase | MORTGAGE | C | C1 | 08 March 2021 | \$10,000 | 0.11 | 327.53 | \$11,709 |