



## Mobile Sales Dashboard

Brand  
All

Mobile Model  
All

Payment Method  
All

MTD Report

Total\_Sales

769M



Total\_Quantity

19K



Total\_Transactions

4K



Average\_Price

40.1K



Same Period Last Year

January

February

March

April

May

June

July

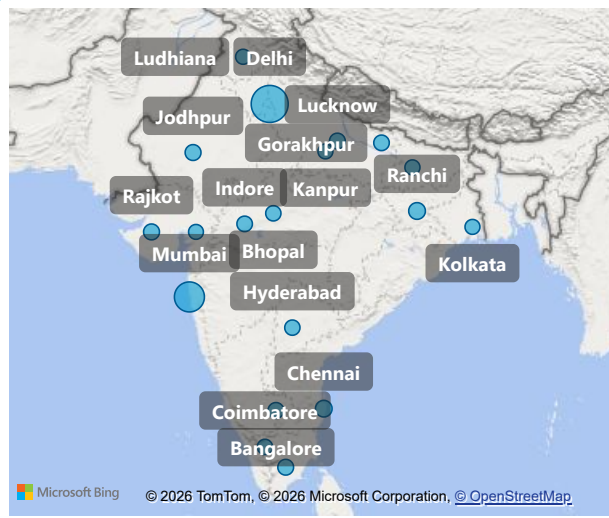
August

September

October

November

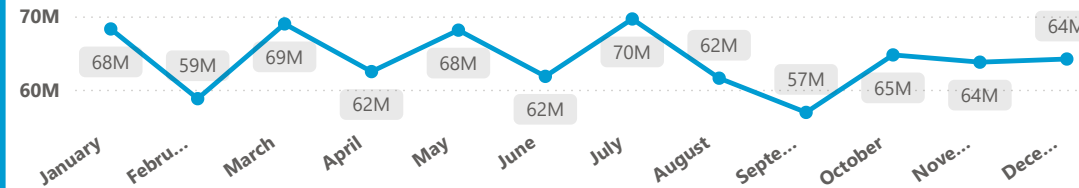
December



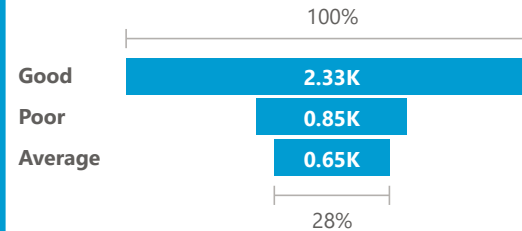
Microsoft Bing © 2026 TomTom, © 2026 Microsoft Corporation, © OpenStreetMap

Brand	Mobile Model	Sum of Units Sold	Total_Sales
Apple	iPhone 11	1263	51520221
Apple	iPhone 12	1239	50523505
Apple	iPhone SE	1430	59572004
OnePlus	OnePlus 8T	1224	49378105
OnePlus	OnePlus 9	1197	46452743
Total		19150	769204988

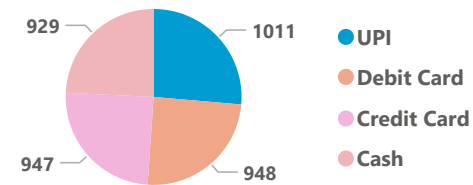
Total Sales by Month



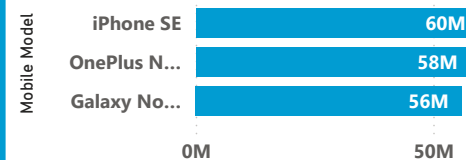
Count of Rating Status by Rating Status



Total Transactions by Payment Method



Total Sales by Mobile Model



Total Sales by Day Name

