

\$18.26M

Sum of Unit Price

\$1.24T

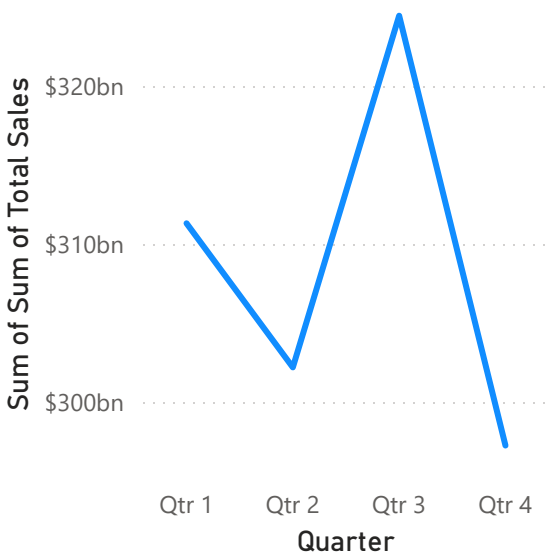
Sum of Sum of Total Sales

\$11.44M

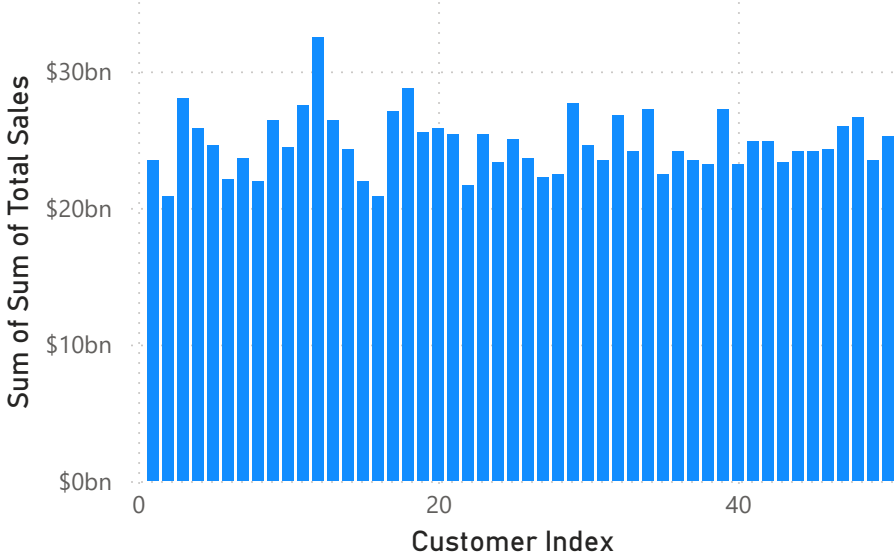
Sum of Total Unit Cost

2017	2019
2018	

Sum of Sum of Total Sales by Quarter



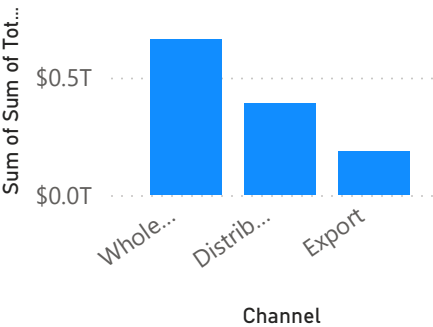
Sum of Sum of Total Sales and First Customer Names by Customer Index



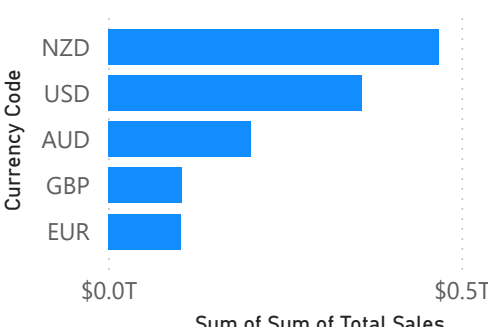
Channel

- ☐ Distributor
- ☐ Export
- ☐ Wholesale

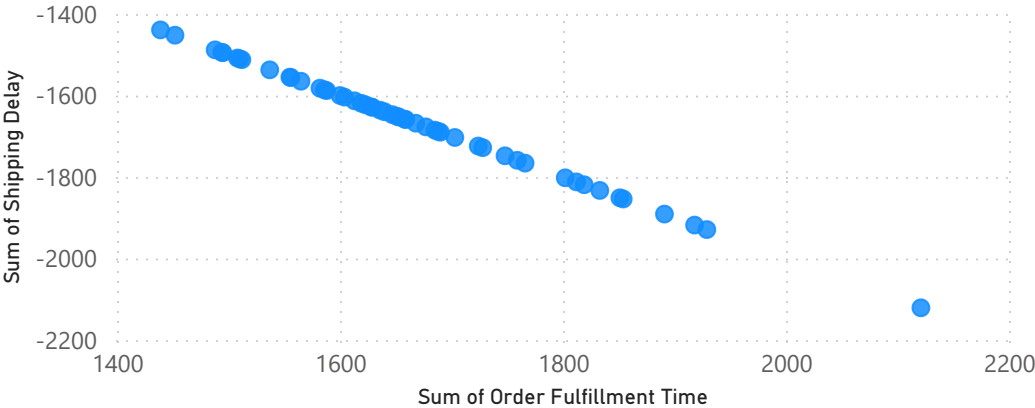
Sum of Sum of Total Sales by Channel



Sum of Sum of Total Sales by Currency Code



Sum of Order Fulfillment Time and Sum of Shipping Delay by Customer Index

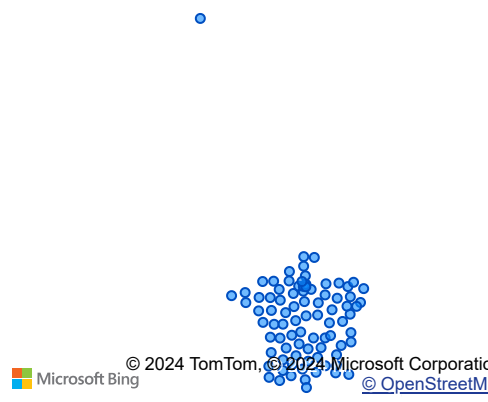


Warehouse Code

- ☐ AXW291
- ☐ FLR025
- ☐ GUT930
- ☐ NXH382

Customer Index	Sum of Total Sales
1	\$2,694,76
2	\$2,364,959.3000000
3	\$3,209,956.6000000
4	\$3,288,01
5	\$2,974,210.3999999
6	\$2,792,25
7	\$2,862,00
8	\$2,825,81
9	\$3,273,65
10	\$3,170,11
Total	\$154,573,140.60000

Sum of Total Sales by Delivery Region Index



Sum of Unit Price, Sum of Total Unit Cost and Average of Profit Margin by Product Description Index

