



FILTER PANEL

Employee

All

City

All

Buying Group

All



Developed by



Summary Sales Analysis Report

Welcome to your Report Overview



Sales

Profit

Details

\$20M

TOTAL SALES

\$1M

QUANTITY

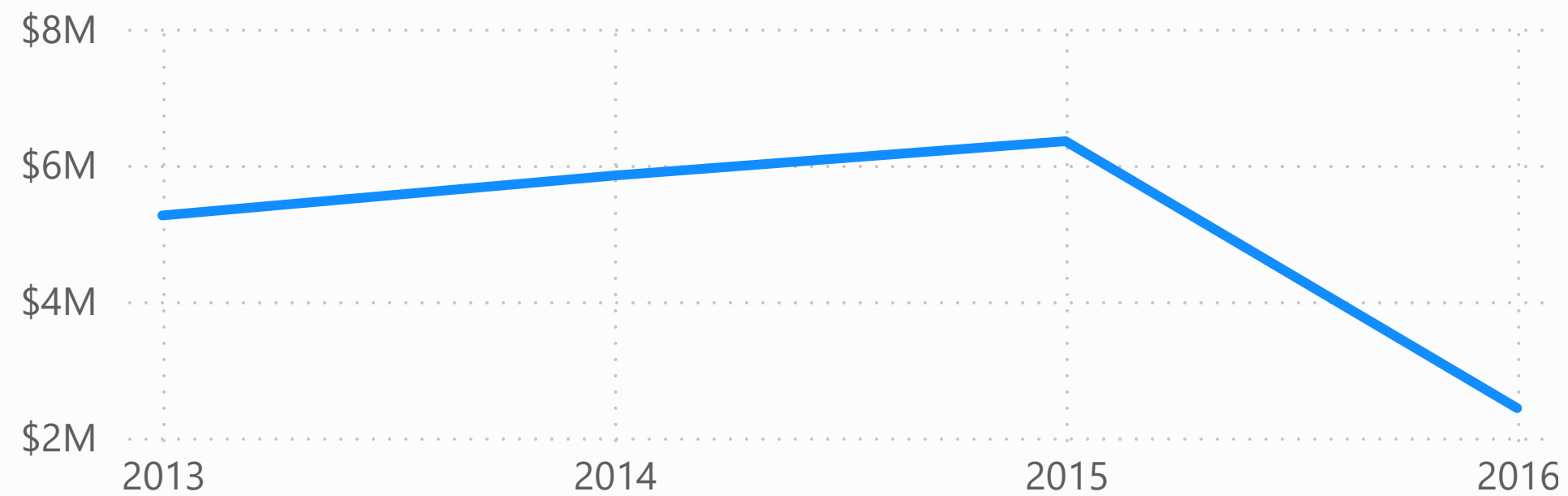
\$14.4K

TOTAL CHILLER ITEM

\$1M

TOTAL DRY ITEM

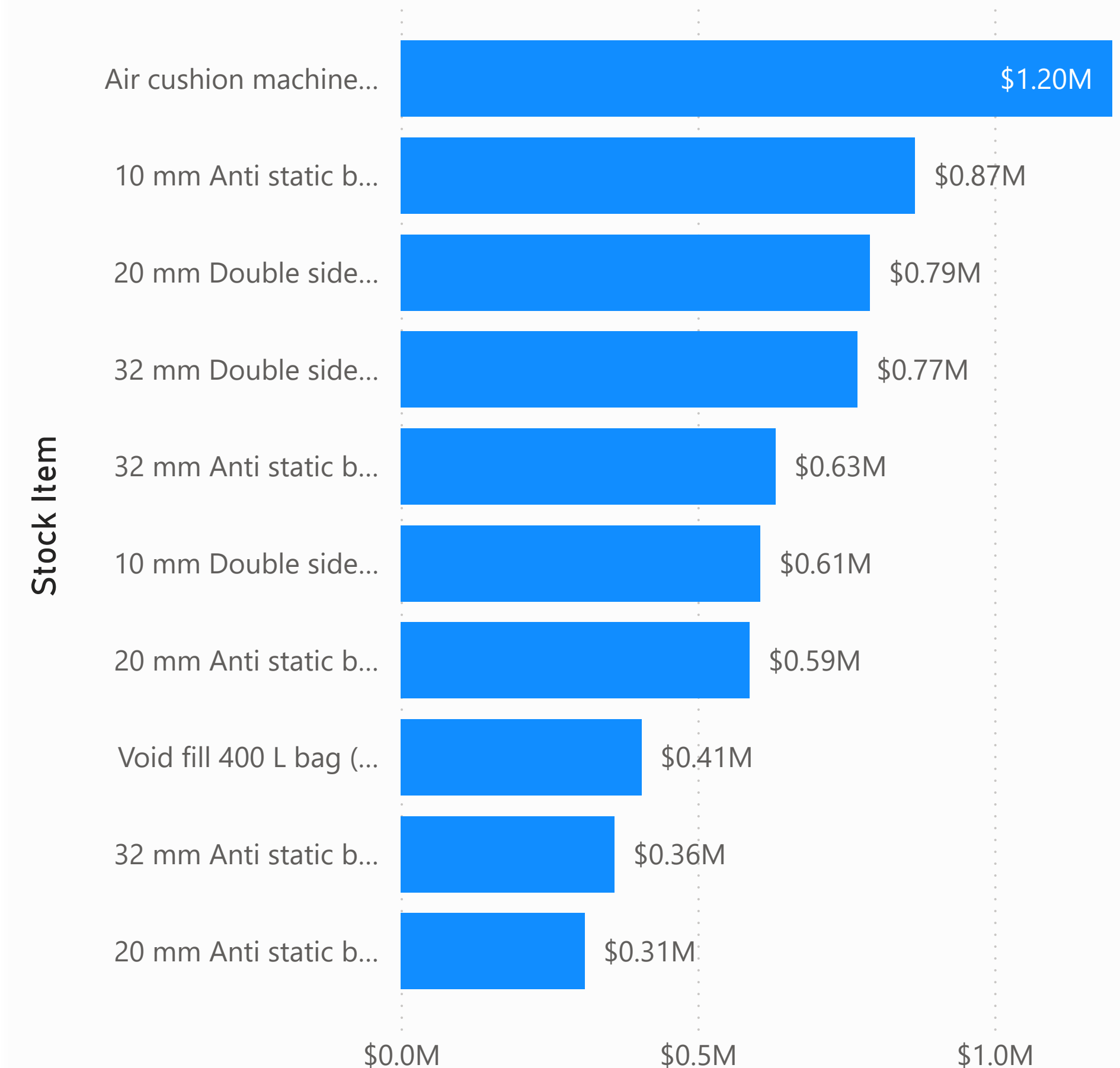
Total Sales by Year



Sales By State

State Province	Total Sales	Total Quantity	Sales Perf	Total Profit
California	\$8,831,112	\$461,064	Amazing	\$4,434,686
Washington	\$4,227,220	\$210,392	Average	\$2,093,724
Alaska	\$3,002,074	\$159,538	Average	\$1,484,470
Oregon	\$2,251,097	\$112,041	Average	\$1,121,763
Nevada	\$1,251,230	\$70,342	Poor	\$627,297
Hawaii	\$316,856	\$15,293	Poor	\$161,952
Total	\$19,879,589	\$1,028,670	Amazing	\$9,923,892

Total Sales and Quantity by Stock Item





FILTER PANEL

Employee


All

City

All

Buying Group

All



Developed by



Shoman

Summary Sales Analysis Report

Welcome to your Report Overview



Sales

Profit

Details

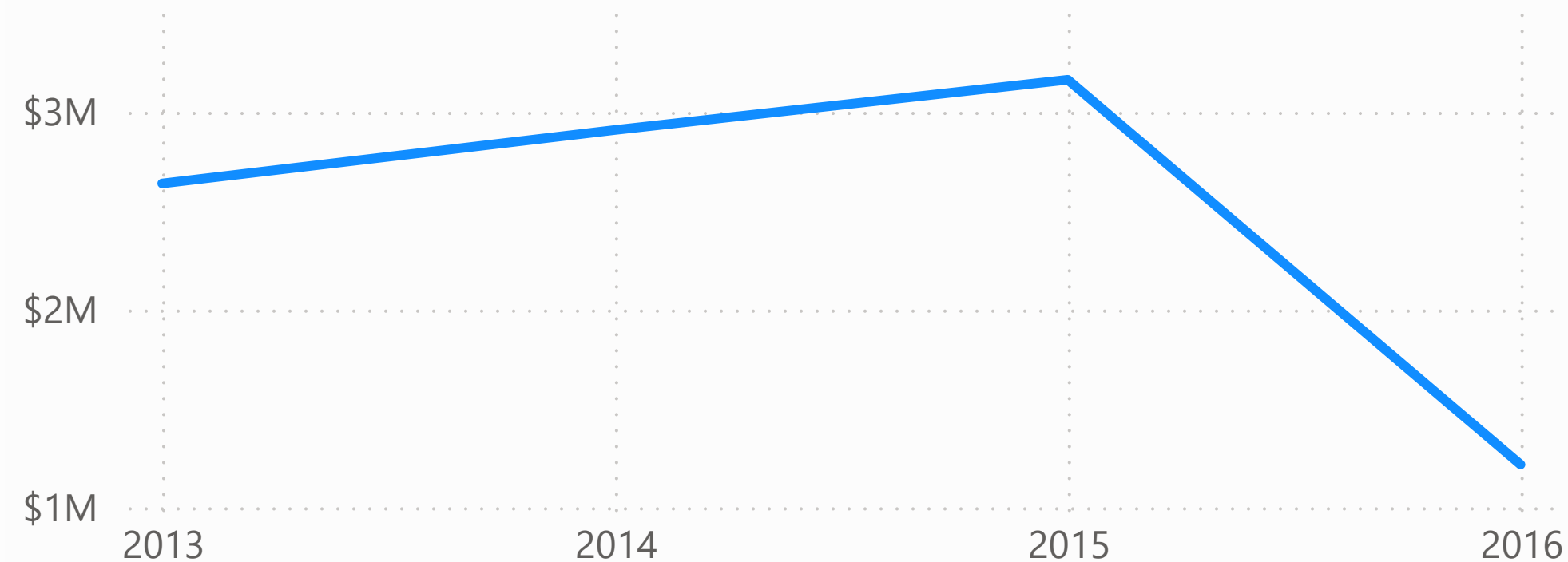
\$20M
TOTAL SALES

\$10M
COGS

\$10M
TOTAL PROFIT

49.9%
PROFITABILITY

Total Profit by Year

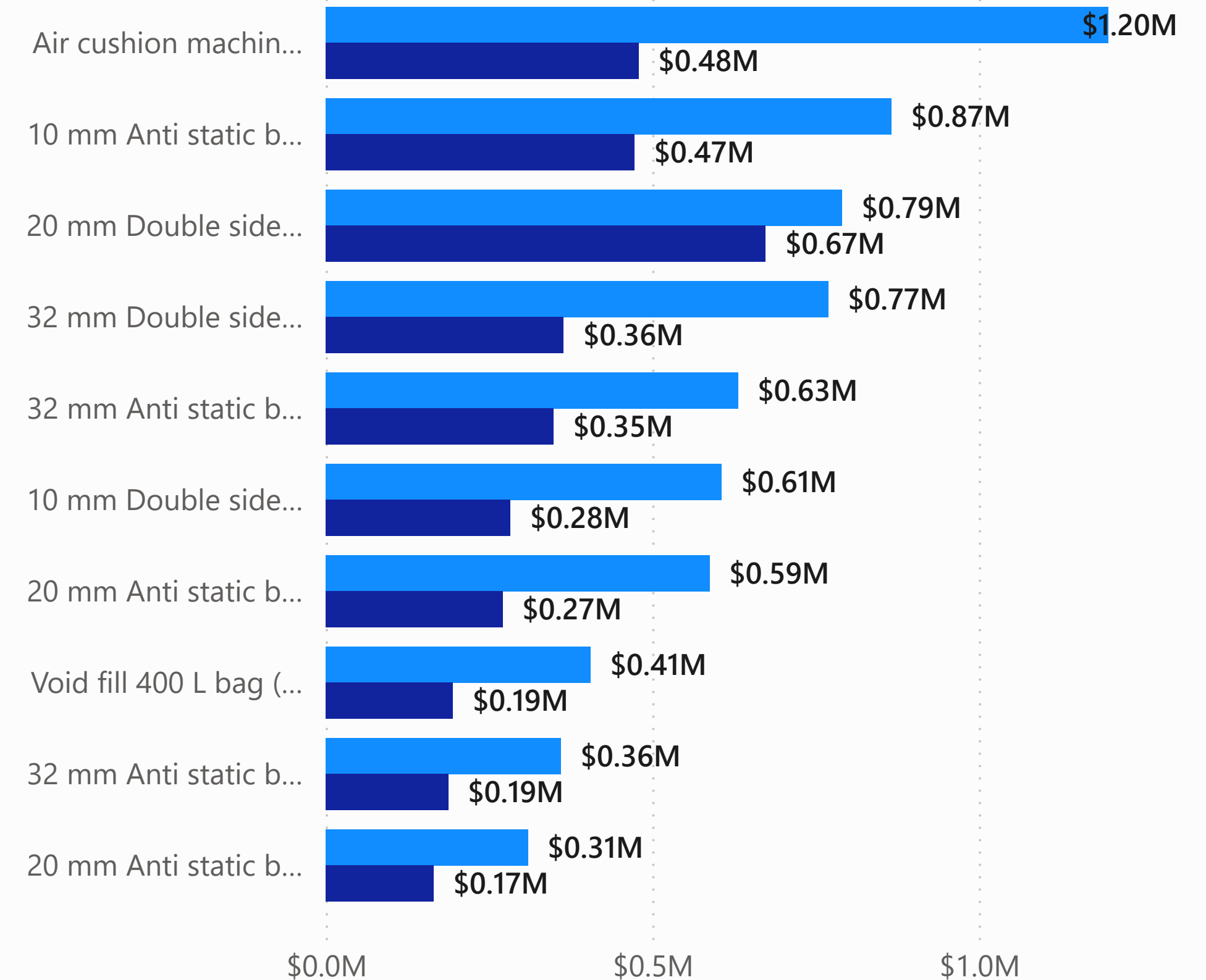


Sales By State

State Province	Total Sales	Total Quantity	Total COGS	Total Profit
Alaska	\$3,002,074	\$159,538	\$1,517,604	\$1,484,470
California	\$8,831,112	\$461,064	\$4,396,426	\$4,434,686
Hawaii	\$316,856	\$15,293	\$154,904	\$161,952
Nevada	\$1,251,230	\$70,342	\$623,933	\$627,297
Oregon	\$2,251,097	\$112,041	\$1,129,334	\$1,121,763
Washington	\$4,227,220	\$210,392	\$2,133,496	\$2,093,724
Total	\$19,879,589	\$1,028,670	\$9,955,697	\$9,923,892

Total Sales, Profit and Quantity by Stock Item

Total Sales Profit





FILTER PANEL

Employee

All

City

All

Buying Group

All



Developed by



Summary Sales Analysis Report

Welcome to your Report Overview

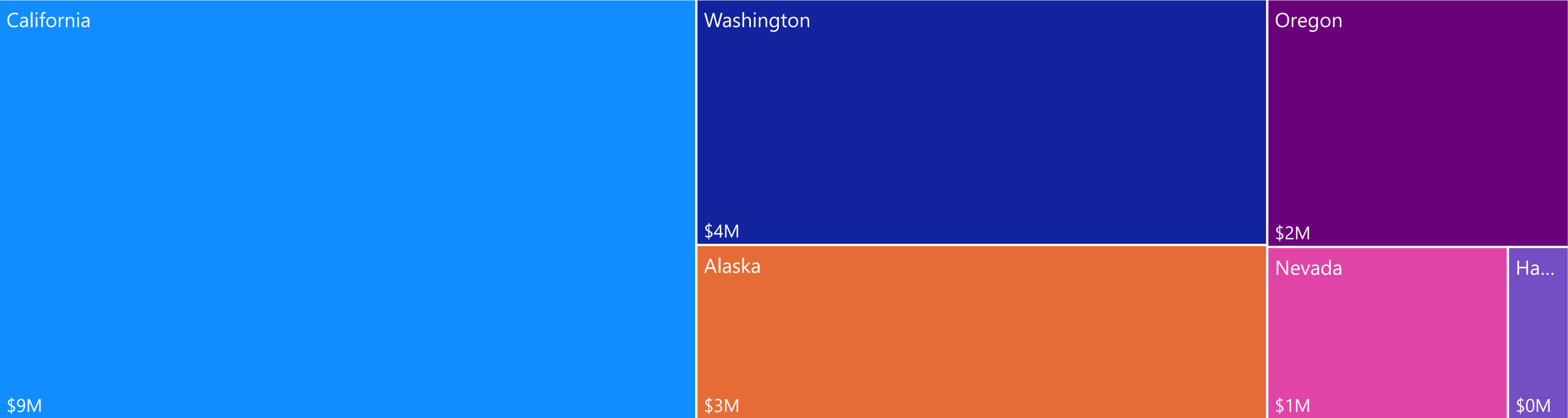


Sales

Profit

Details

Total Sales by State Province



City	Quantity	Excluding Tax	Tax Amount	COGS	Total Profit
Yermo	\$11,242	\$264,769	39,643.56	\$130,205	\$134,564
Yerington	\$12,639	\$232,520	34,642.04	\$113,792	\$118,728
Wrangell	\$11,138	\$232,872	34,930.78	\$113,717	\$119,155
Wasco	\$14,706	\$265,652	39,847.55	\$129,417	\$136,235
Wapinitia	\$14,402	\$343,235	51,454.66	\$180,150	\$163,085
Venersborg	\$16,405	\$322,725	48,408.82	\$171,144	\$151,581
Valley View Park	\$14,597	\$234,286	35,080.95	\$119,286	\$115,000
Total	\$1,028,670	\$19,879,589	2,975,484.85	\$9,955,697	\$9,923,892

Sum of Quantity by Buying Package

