

Practical Task Report

\$24M

Total Sales Revenue

\$4M

Total Profit

154K

Total Quantity

51K

Product Orderd

Segment

All

Category

All

Month, Ord...

☐ Jan

☐ Feb

☐ Mar

☐ Apr

☐ May

☐ Jun

☐ Jul

☐ Aug

☐ Sep

☐ Oct

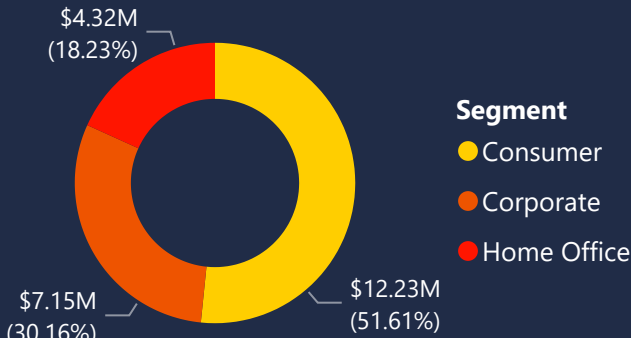
☐ Nov

☐ Dec

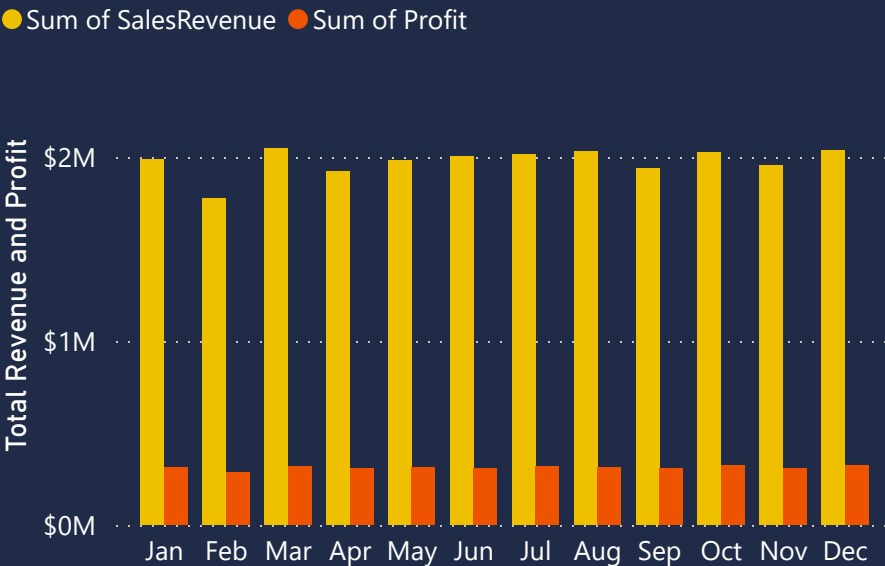
Total Revenue by Product



Total Revenue by Segment



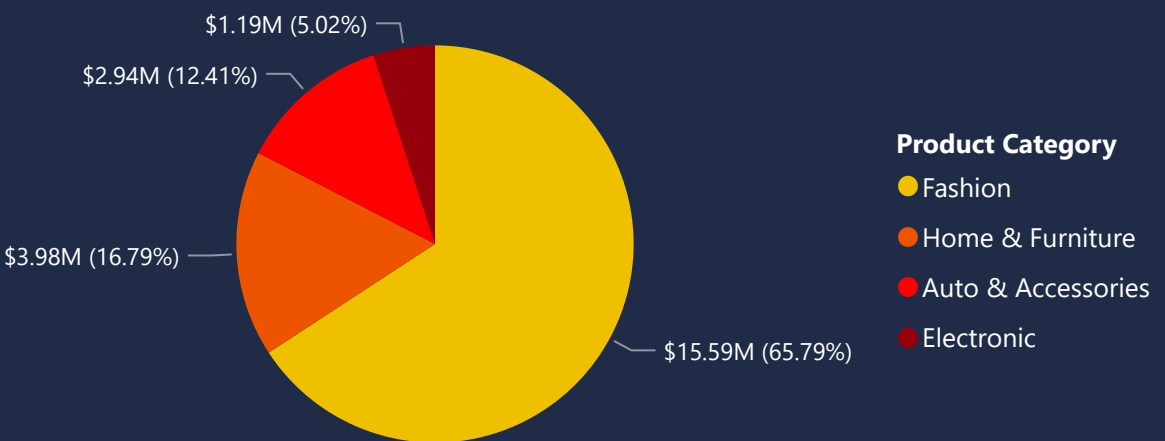
Total Revenue and Profit by OrderMonth



Total Revenue by OrderDay



Total Revenue by Product Category





Practical Task Report

\$24M

Total Sales Revenue

\$4M

Total Profit

154K

Total Quantity

51K

Product Orderd

Segment

All

Category

All

Month, O...

☐ Jan

☐ Feb

☐ Mar

☐ Apr

☐ May

☐ Jun

☐ Jul

☐ Aug

☐ Sep

☐ Oct

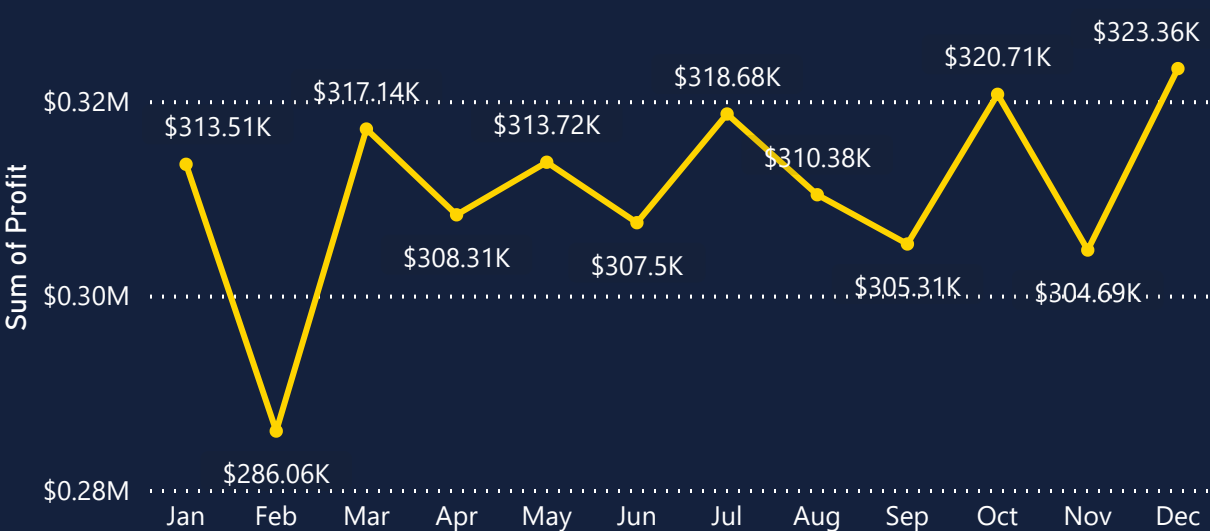
☐ Nov

☐ Dec

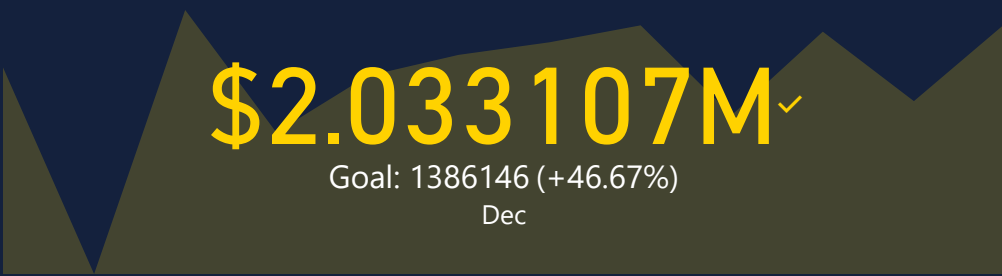
Total Revenue by OrderMonth



Total Profit by OrderMonth



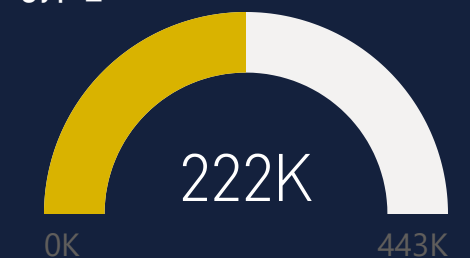
Sum of SalesRevenue and RevenueTarget by OrderMonthName



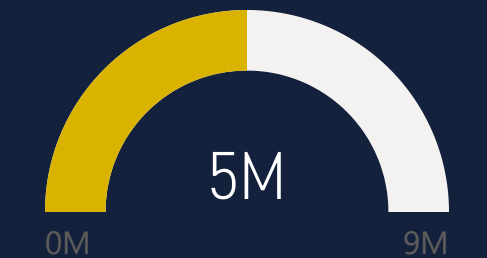
Sum of Profit and ProfitTarget by OrderMonth



Egypt_Revenue



U.S_Revenue



Egypt_Revenue and U.S_Revenue by OrderMonth

