

102

Count of EmpID

47

Average of Age

1

Last Attrition_Cou...

17....

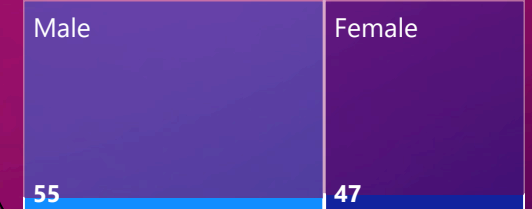
Average of Monthlyl...

14

Average of YearsAtCo...

HR DASHBOARD

Count of Attrition by Gender

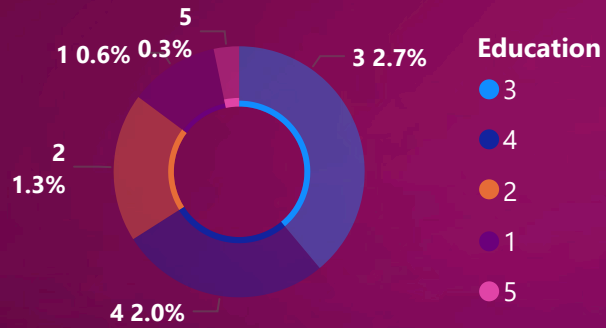


Human Resources

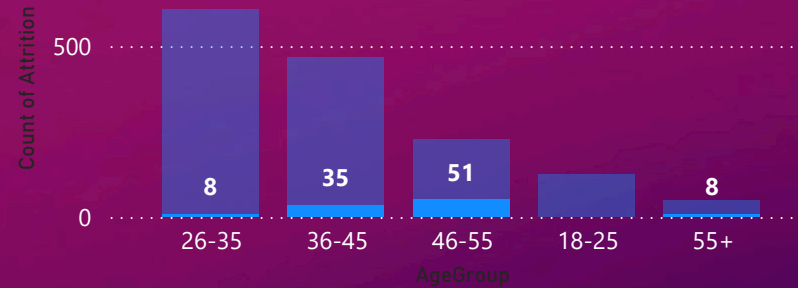
Research & Development

Sales

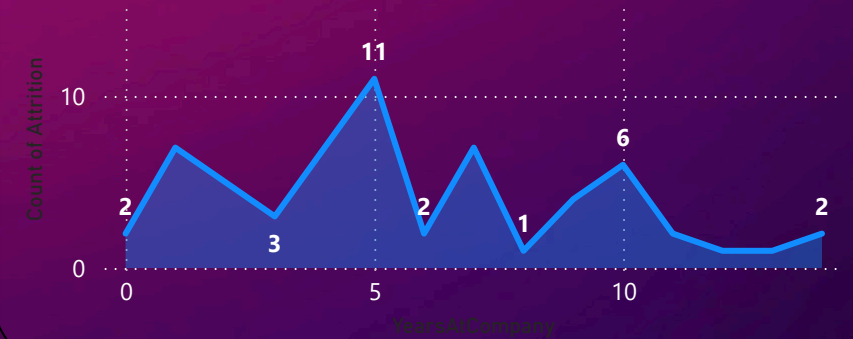
Count of Attrition by Education



Count of Attrition by AgeGroup

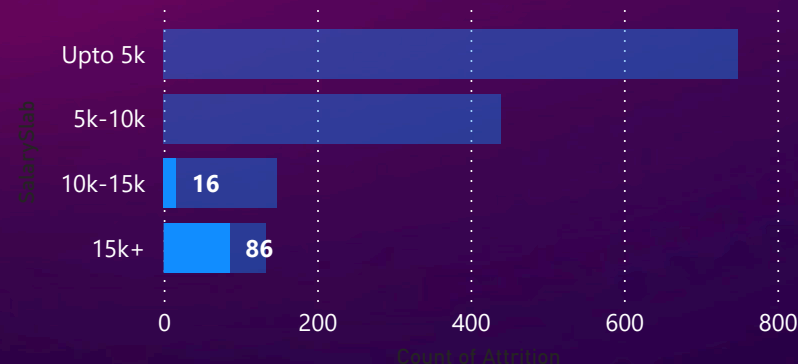


Count of Attrition by YearsAtCompany



JobRole	1	2	3	4	Total
Healthcare Representative	0	0	0	0	0
Human Resources	0	0	0	0	0
Laboratory Technician	0	0	0	0	0
Manager	0	0	0	0	0
Manufacturing Director	0	0	0	0	0
Research Director	0	0	0	0	0
Research Scientist	0	0	0	0	0
Sales Executive	0	0	0	0	0
Total	0	0	0	0	0

Count of Attrition by SalarySlab



Count of Attrition by JobRole

