

**CATEGORY**

Arts and Humanities

Business

Computer Science

Data Science

Health

Information Technology

Language Learning

Math and Logic

Personal Development

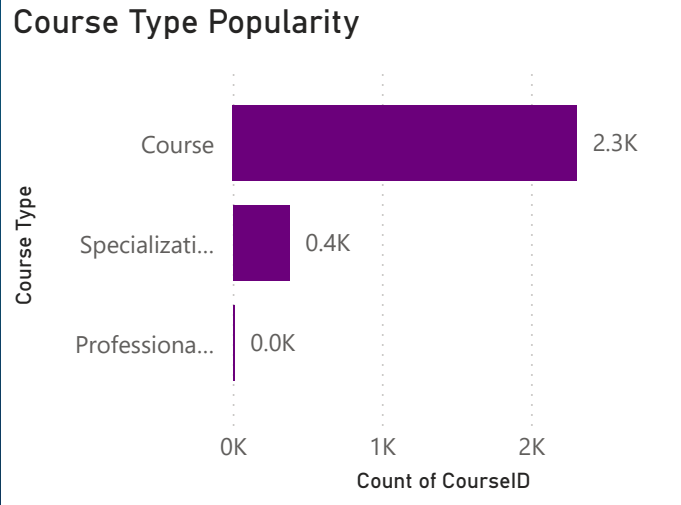
Physical Science and Engineering

Social Sciences

## ONLINE COURSES ANALYSIS

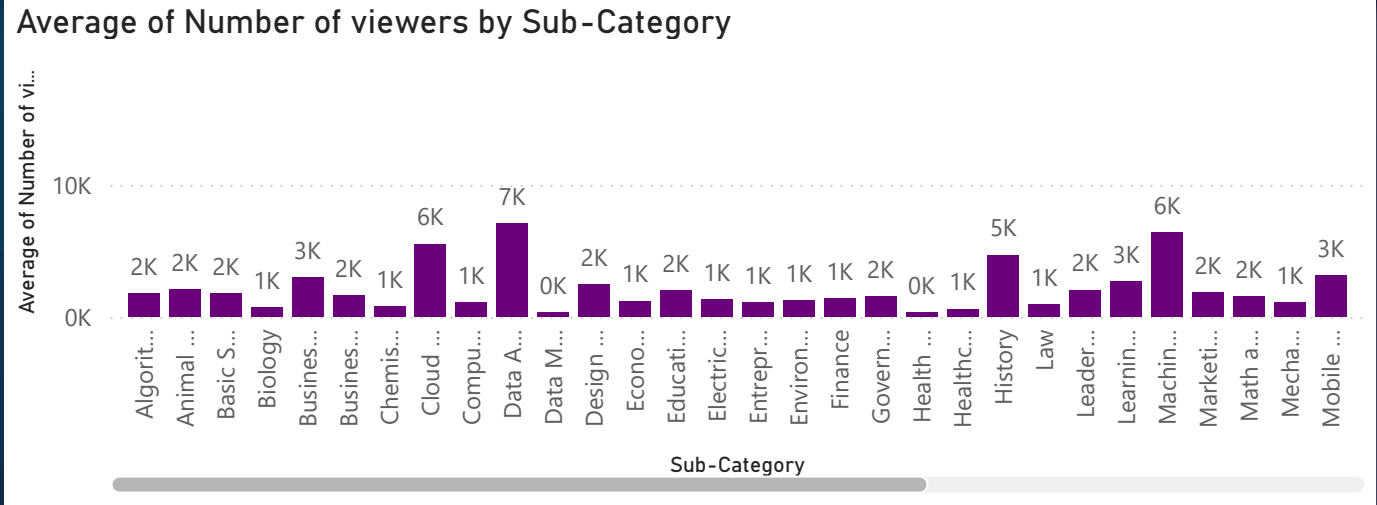
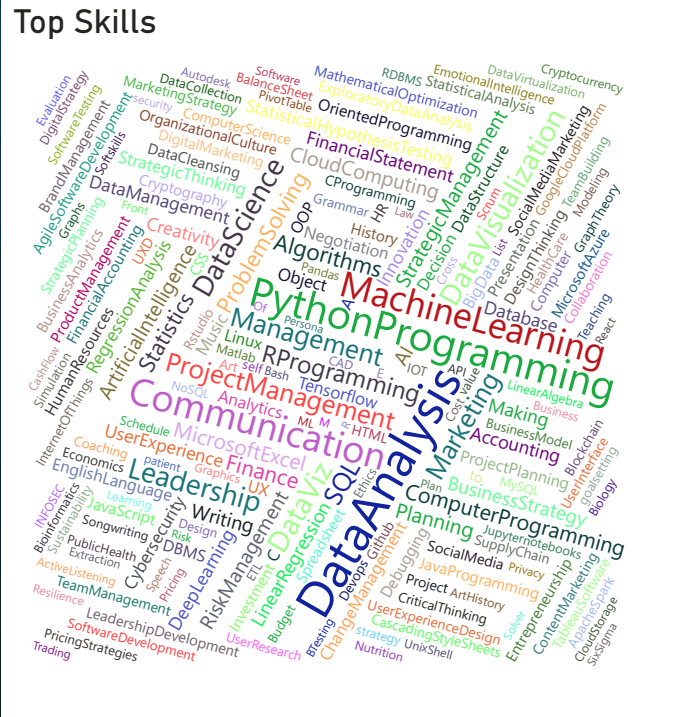
### Course Type Popularity

Course Type	Count of CourseID
Course	2.3K
Specialization	0.4K
Professional	0.0K



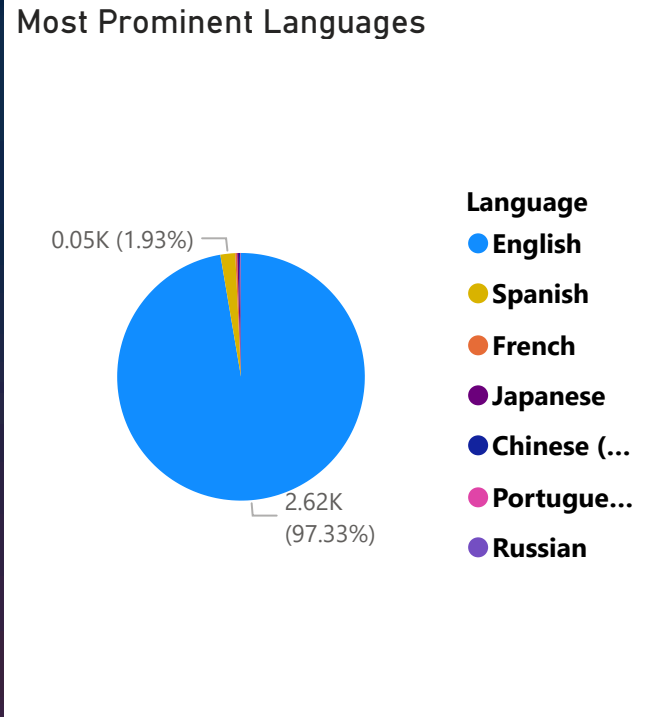
### Average of Number of viewers by Sub-Category

Sub-Category	Average of Number of viewers
Algorit...	2K
Animal ...	2K
Basic S...	2K
Biology	1K
Busines...	3K
Busines...	2K
Chemis...	1K
Cloud ...	6K
Compu...	1K
Data A...	7K
Data M...	0K
Design ...	2K
Econo...	1K
Educati...	2K
Electric...	1K
Entrepr...	1K
Environ...	1K
Finance	1K
Govern...	2K
Health ...	0K
Healthc...	1K
History	5K
Law	1K
Leader...	2K
Learnin...	3K
Machin...	6K
Marketi...	2K
Math a...	2K
Mecha...	1K
Mobile ...	3K

[illegible]

### Most Prominent Languages

Language	Count	Percentage
English	2.62K	97.33%
Spanish	0.05K	1.93%
French		
Japanese		
Chinese (...)		
Portuguese...		
Russian		



Language	Rank_By_Category_Views
+ Chinese (Simplified)	102
+ English	3296
<b>Total</b>	<b>3242</b>

Average of Number...

Subtitle\_language\_count

Subtitle_language_count	Average of Number...
1	1K
10	6K
11	7K
12	16K
13	14K
14	20K
15	10K
16	38K
18	11K
2	1K
21	14K
23	0K

