

Credit Card Transaction Report

Category	Revenue	Acquisition Cost	Interest
Blue	47188612	904589	6614173
Gold	2533682	18086	384755
Platinum	1135608	6570	161629
Silver	5659109	61915	821923

Week Start Date

All

57M

Revenue

8M

Interest Earned

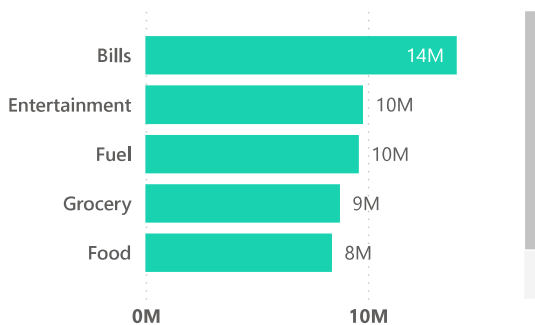
46M

Transaction Amt

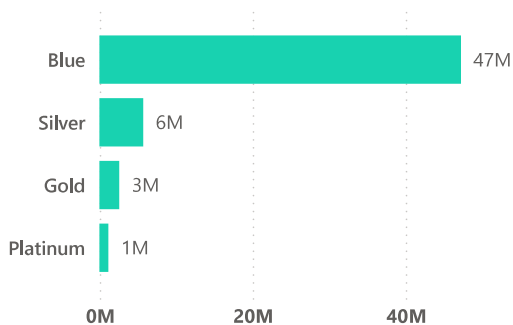
667K

Transaction Count

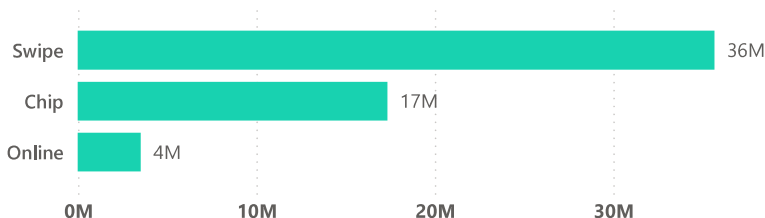
Revenue by Exp Type



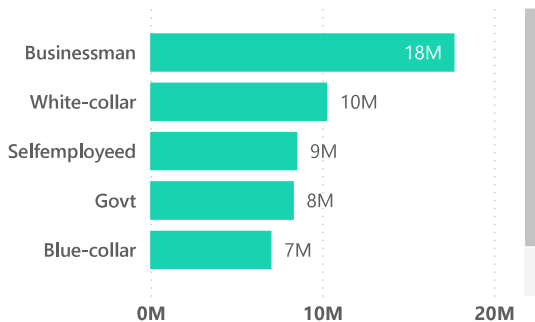
Revenue by Card Category



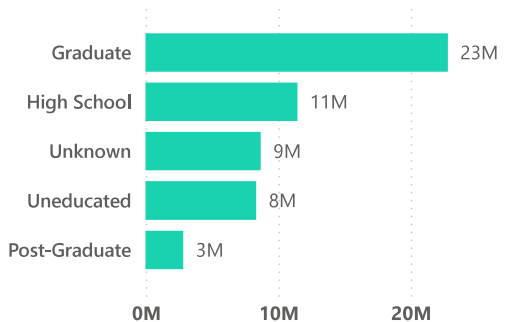
Revenue by Use Chip



Revenue by Job



Revenue by Education Level



QTR Revenue and Total Trans Count

