

Revenue

1.69bn

0.20%▲

RevPAR

7,337

0.20%▲

DSRN

2528

0.00% =

Occupancy %

57.8%

0.01%▲

ADR

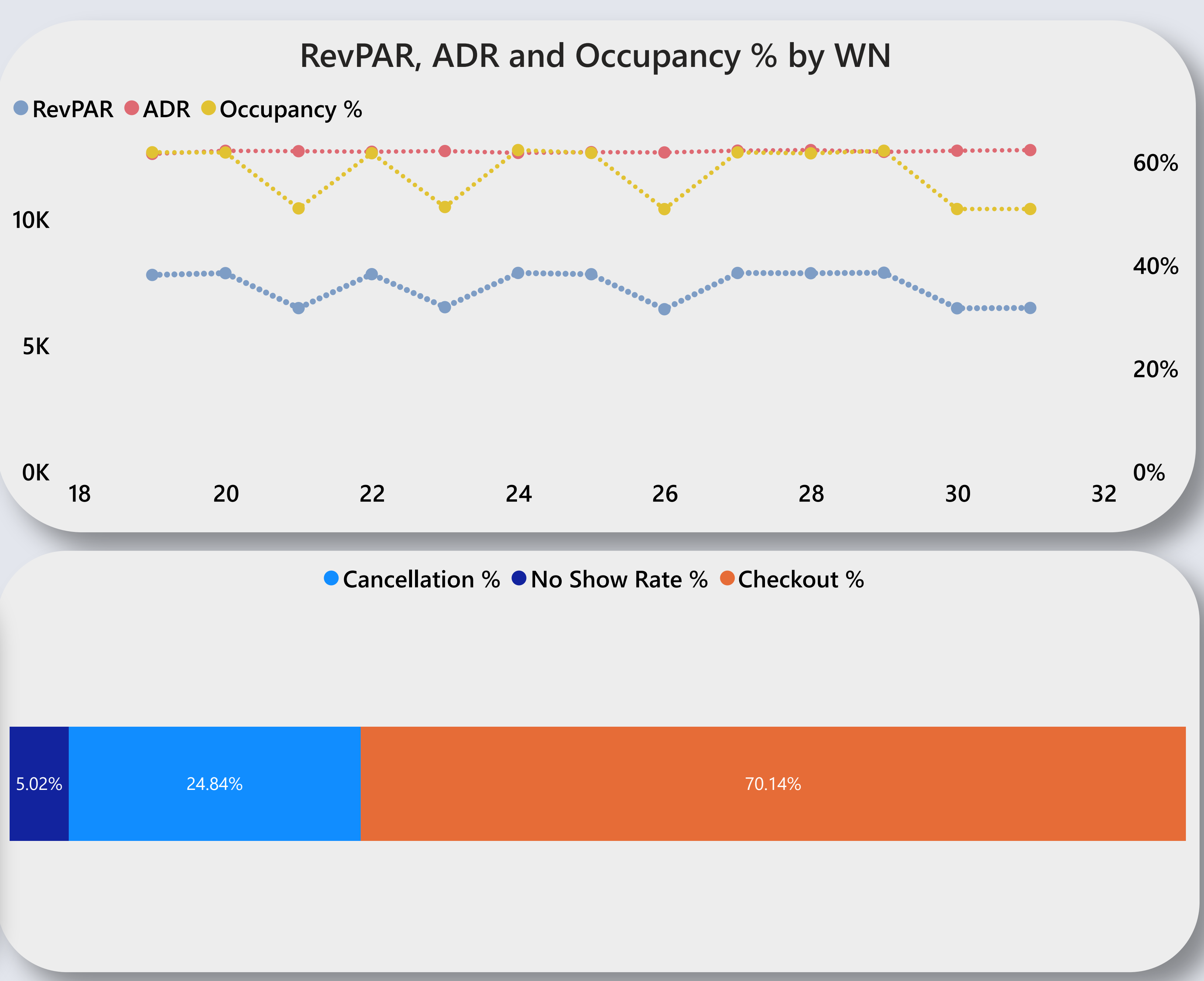
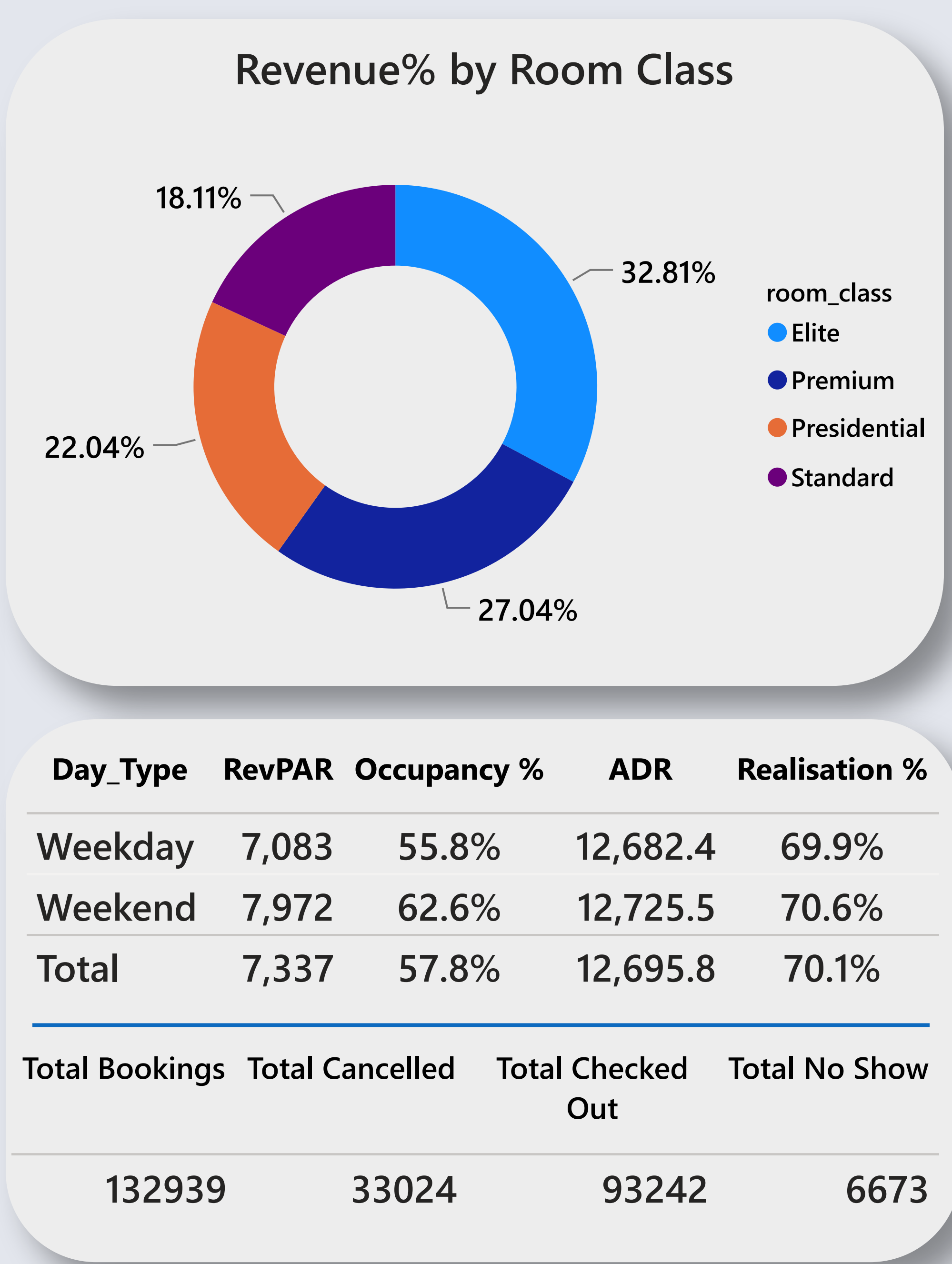
12.7K

0.19%▲

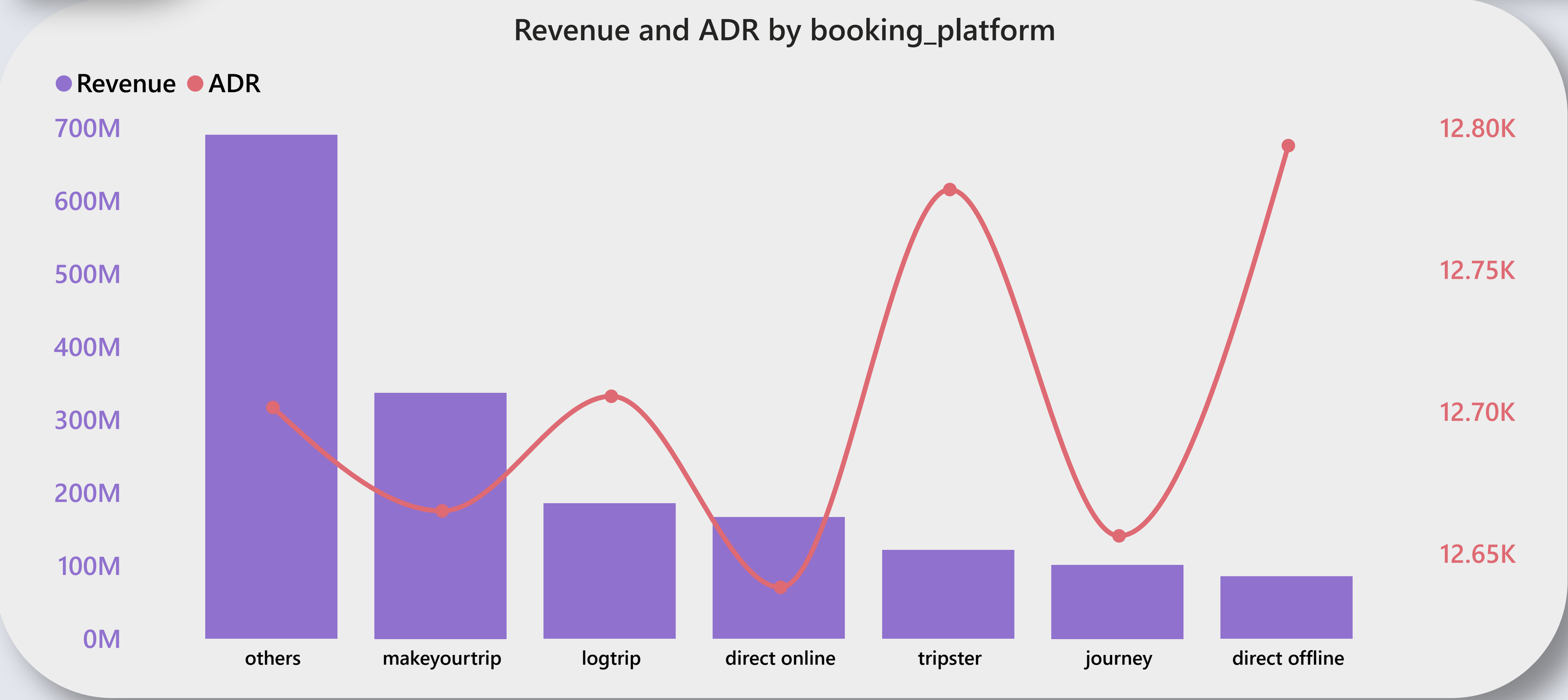
Realisation %

70.1%

-0.03%▼



AtliQ Grants Hospitality & Hotel Chain Domain Project



Property id	Property Name	City	Revenue	RevPAR	Occupancy %	ADR	DSRN	DBRN	DURN	Realisation %	Cancellation %	Average Rating
16559	Atliq Exotica	Mumbai	117.04M	10,629	65.9%	16,141	121	80	56	70.4%	24.63%	4.32
17563	Atliq Palace	Mumbai	100.25M	10,592	66.1%	16,016	104	69	49	70.7%	24.38%	4.29
17559	Atliq Exotica	Mumbai	92.89M	10,107	66.1%	15,293	101	67	47	70.8%	24.04%	4.32
16563	Atliq Palace	Delhi	88.04M	8,269	66.3%	12,480	117	78	54	70.0%	25.19%	4.27
17560	Atliq City	Mumbai	86.89M	7,763	53.1%	14,629	123	65	45	69.5%	25.12%	3.04
Total	AtliQ Bay	Bangalore	1687.76M	7,337	57.8%	12,696	2528	1,461	1,025	70.1%	24.84%	3.62