

Credit Card Transaction Report

Revenue

57M

Total trans_Amt

46M

Interest Earned

8M

Total tran_ct

667K

Card_Category	Sum of Revenue	Sum of Total_Trans_Amt	Sum of Interest_Earned
---------------	----------------	------------------------	------------------------

Blue	47188612	37840749	6614173
------	----------	----------	---------

Gold	2533682	2091362	384755
------	---------	---------	--------

Platinum	1135608	953314	161629
----------	---------	--------	--------

Silver	5659109	4647596	821923
--------	---------	---------	--------

Total	56517011	45533021	7982480
--------------	-----------------	-----------------	----------------

Q4

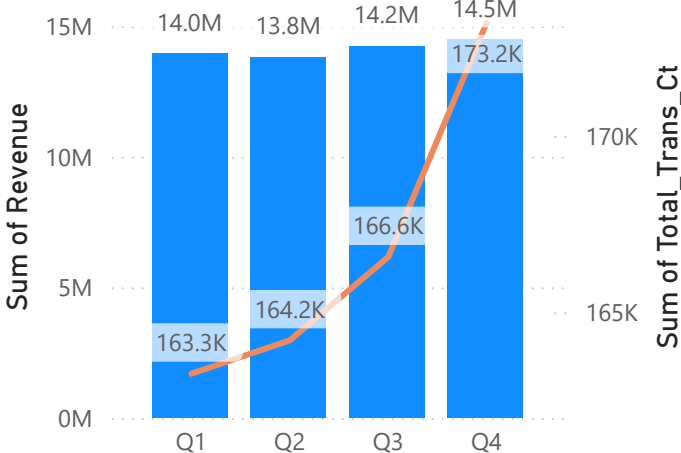
Q3

Q2

Q1

QTR Revenue and total trans count

Sum of Revenue Sum of Total_Trans_Ct



Week_Start_Date

All

F

M

Gold

Silver

Blue

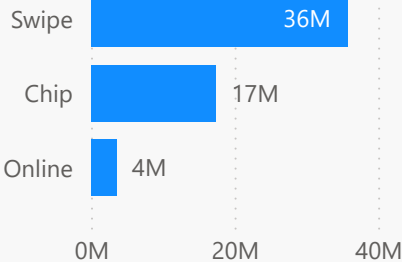
Platin...

Low Inco...

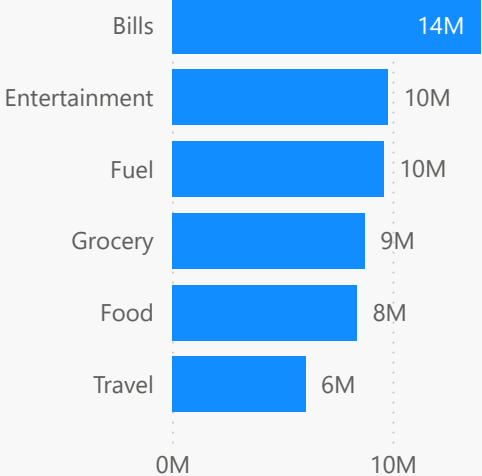
Medium ...

High Inc...

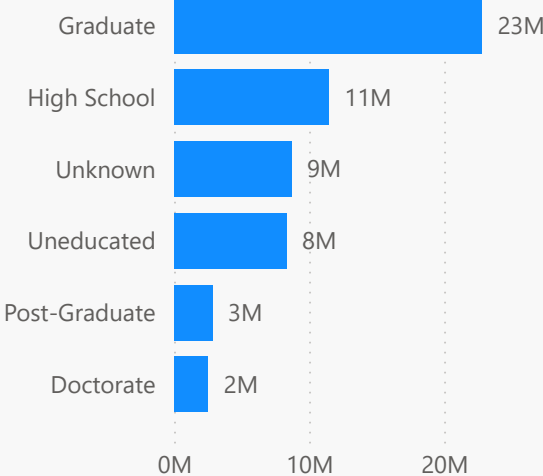
Revenue by Use Chip



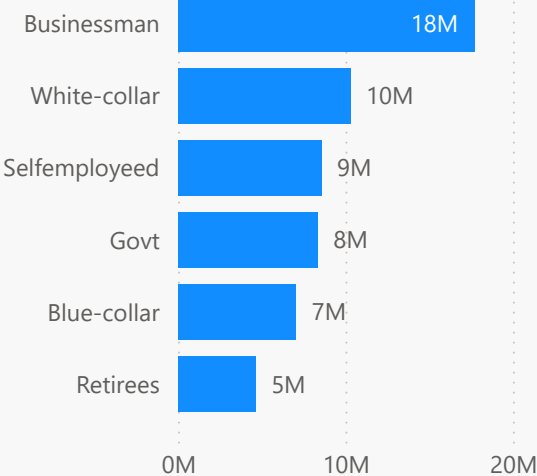
Revenue by Expenditure Type




Revenue by Education



Revenue by Customer Job



Revenue by Card Type



Credit Card Customer Report

Revenue

57M

Total
trans_Amt

46M

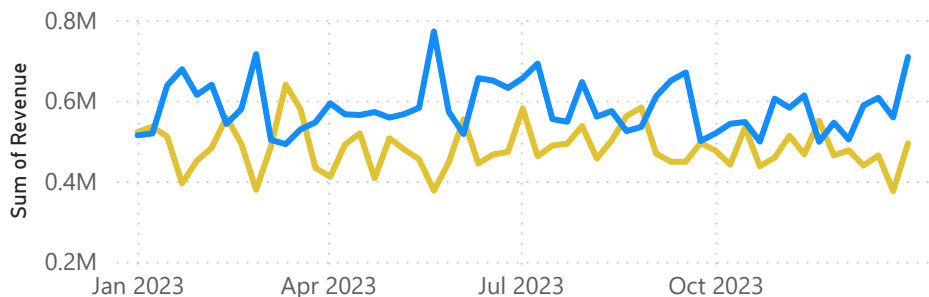
Income

588M


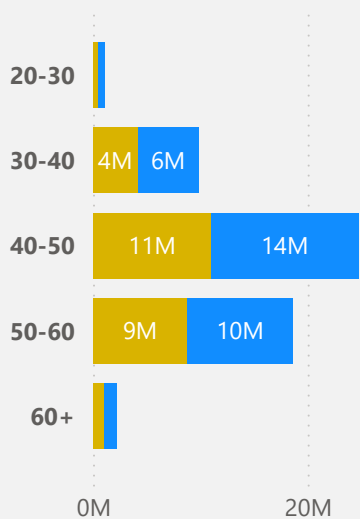
CSS

3.19

Revenue by week



Revenue by Age Group



Week_Start_Date

All

Swipe

Online

Chip

Gold

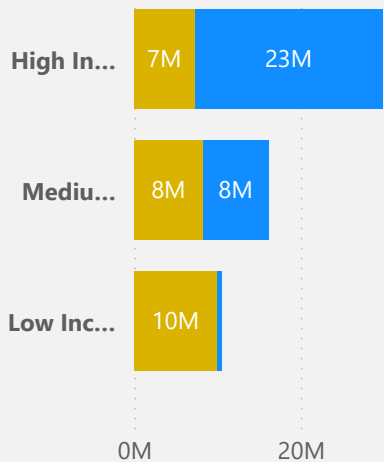
Silver

Blue

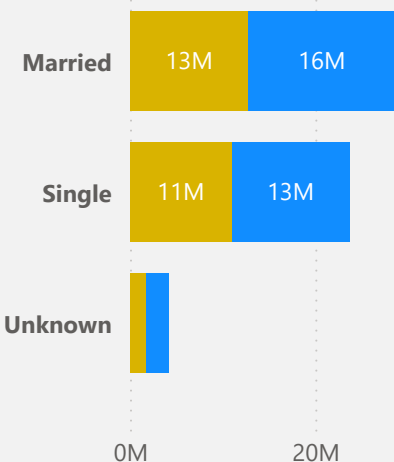
Platinum

Customer_Job	Sum of Revenue	Sum of Interest_Earned	Sum of Income
Blue-collar	7040606	967751	73516911
Businessman	17697472	2584604	190350431
Govt	8335534	1182231	90834727
Retirees	4617448	641692	49619308
Total	56517011	7982480	587599783

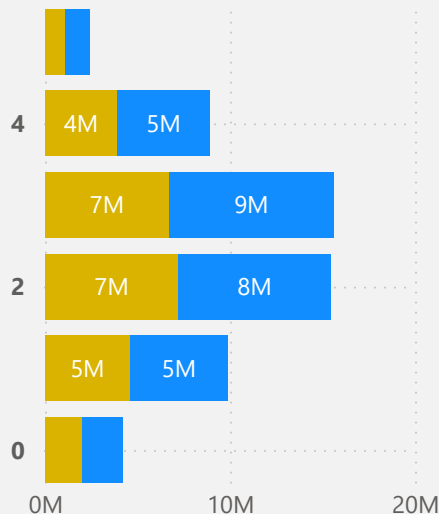
Revenue by Income level



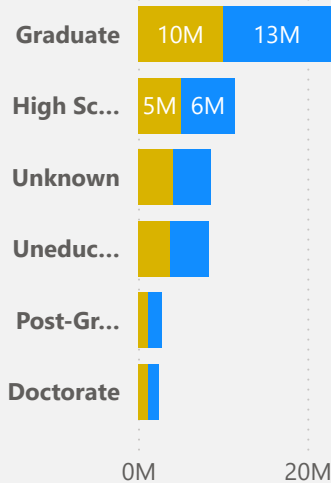
Revenue by Marital Status



Revenue by Age Group



Revenue by Education



Top 5 States

