

# Blinkit

India's Last Minute App

## FILTER PANEL

Outlet Location Ty...

All

Outlet Size

All

Item Type

All

\$1.20M

TOTAL SALES



\$141

AVG SALES



8523

NO OF ITEMS



3.9

AVG RATING



total sales

Avg sales

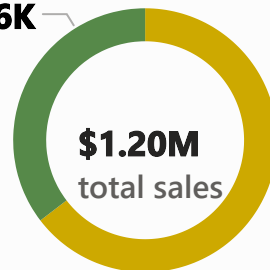
No. of Items

Avg. Rating

## FAT CONTENT

Low Fat Regular

\$425.36K



\$1.20M  
total sales

\$776.32K

## FAT BY OUTLET

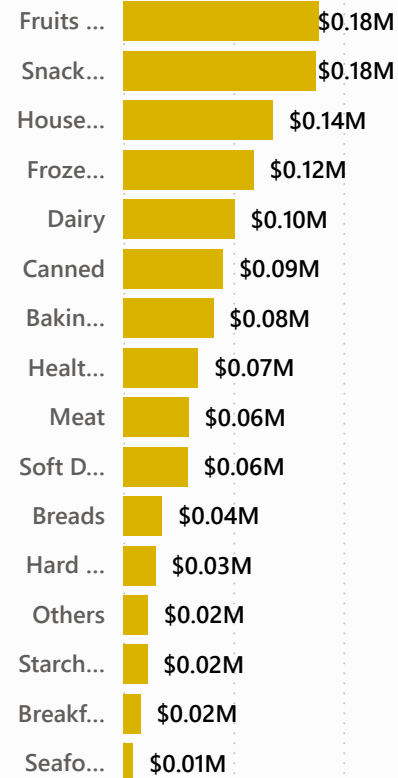
Low Fat Regular

Tier 3 \$0.31M \$0.17M

Tier 2 \$0.25M \$0.14M

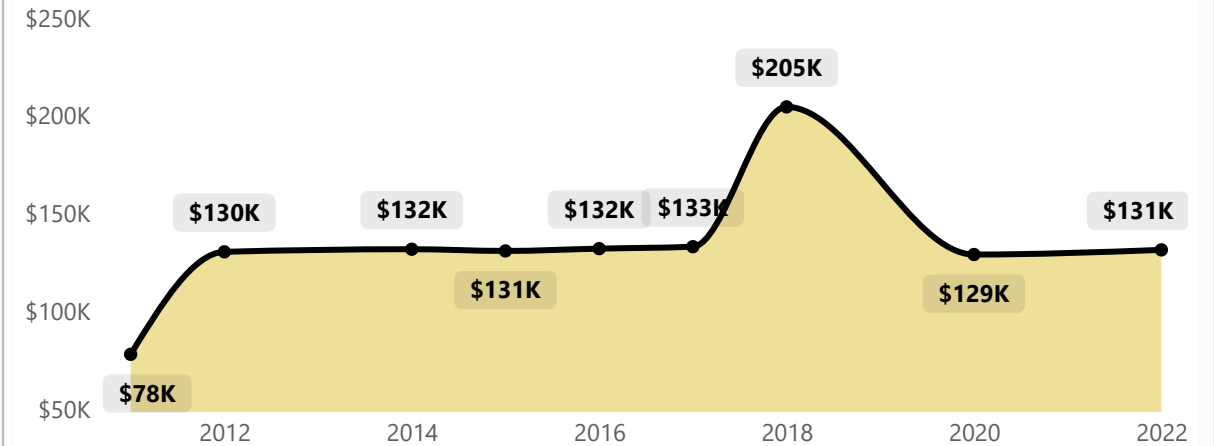
Tier 1 \$0.22M \$0.12M

## Item Type



\$0.0M \$0.1M \$0.2M

## Outlet Establishment



## Outlet Size

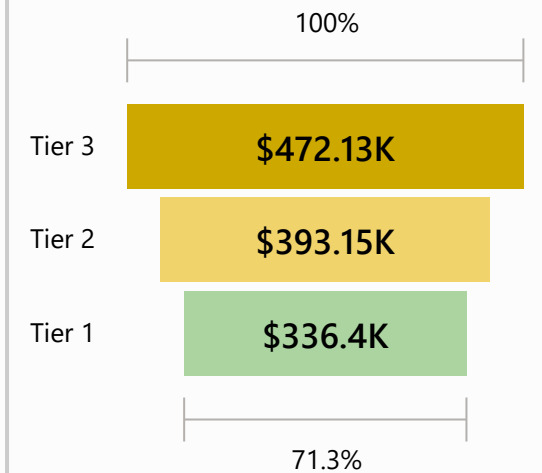
Medium Small High

\$248.99K

\$444.79K

\$507.90K

## Outlet Location



## Outlet Type

Outlet Type	Total Sales	No. of Items	Avg sales	Avg. Rating	Item Visibility
Grocery Store	\$151.94K	1083	\$140	4	0.10
Supermarket Type1	\$787.55K	5577	\$141	4	0.06
Supermarket Type2	\$131.48K	928	\$142	4	0.06
Supermarket Type3	\$130.71K	935	\$140	4	0.06