

# Super Profit Report

State

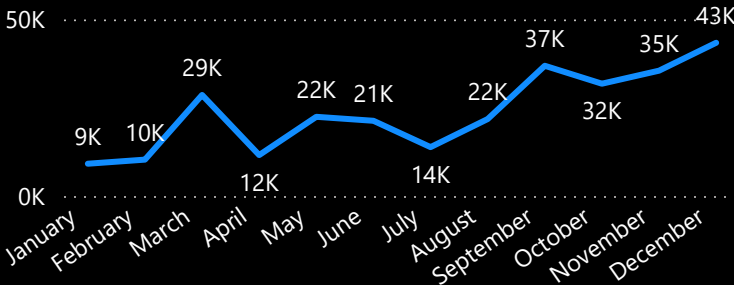
- ☐ Alabama
- ☐ Arizona
- ☐ Arkansas
- ☐ California
- ☐ Colorado
- ☐ Connecticut
- ☐ Delaware
- ☐ District of Co...
- ☐ Florida
- ☐ Georgia
- ☐ Idaho
- ☐ Illinois
- ☐ Indiana
- ☐ Iowa
- ☐ Kansas
- ☐ Kentucky
- ☐ Louisiana
- ☐ Maine
- ☐ Maryland
- ☐ Massachusetts

**2.30M**  
Sales

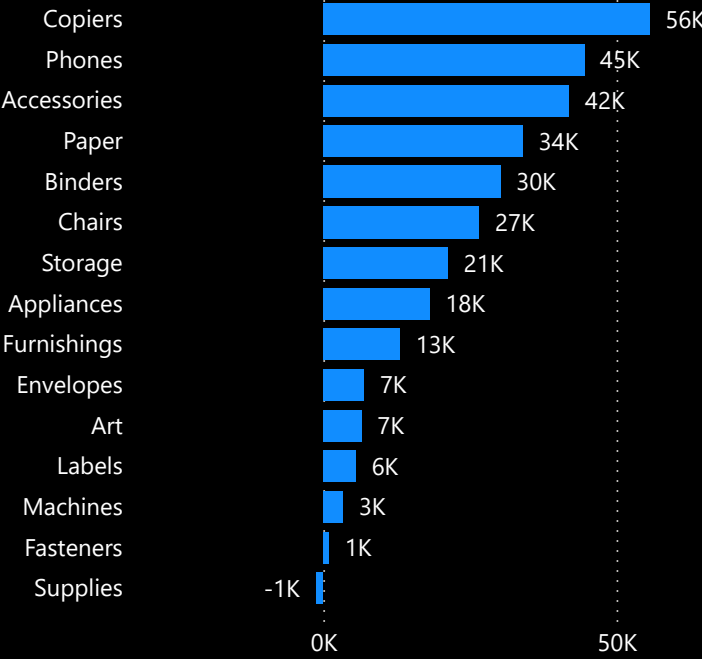
**286.40K**  
Profit

Sub-Category	Central	East
Accessories	33,956.08	45,033.3
Appliances	23,582.03	34,188.4
Art	5,765.34	7,485.7
Binders	56,923.28	53,498.0
Bookcases	24,157.18	43,819.3
Chairs	85,230.65	96,260.6
Copiers	37,259.57	53,219.4
Envelopes	4,636.87	4,375.8
Fasteners	778.03	819.7
Furnishings	15,254.37	29,071.3
Labels	2,451.47	2,602.9
Machines	26,797.38	66,106.7
Paper	17,491.90	20,172.6
Phones	72,403.28	1,00,614.9
Total	5,01,239.89	6,78,781.2

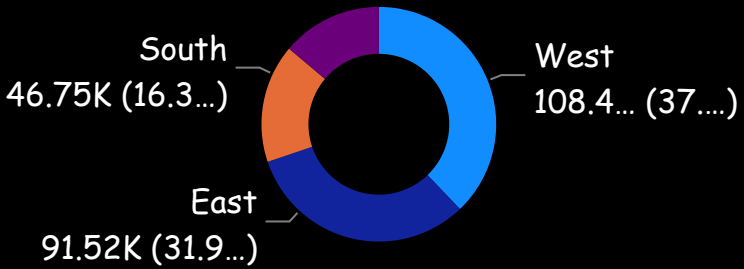
Sum of Profit by Month



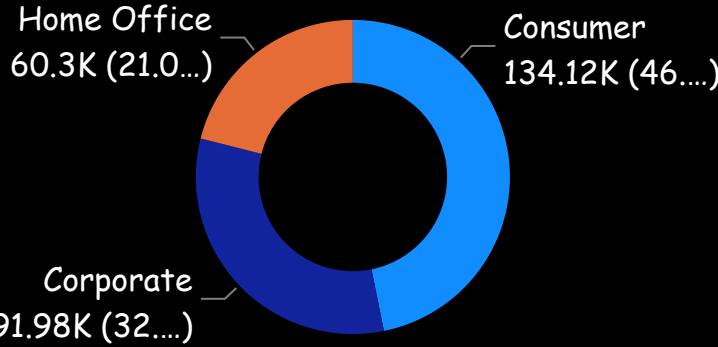
Profit by Sub-Category



Profit by Region



Profit by Segment



Profit by Category

