



Total Unit Sold
861.13K

Cost
\$79.3M

Profit
13.02M

Net Sales
\$92M

Net Profit
14.1%

Country

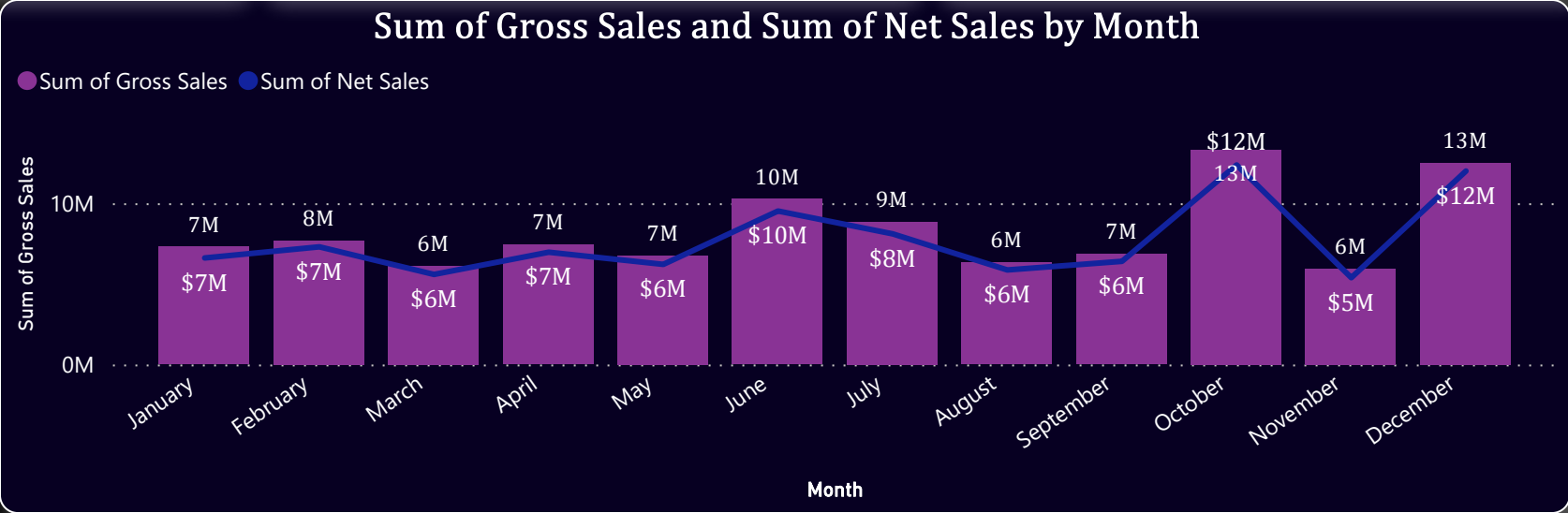
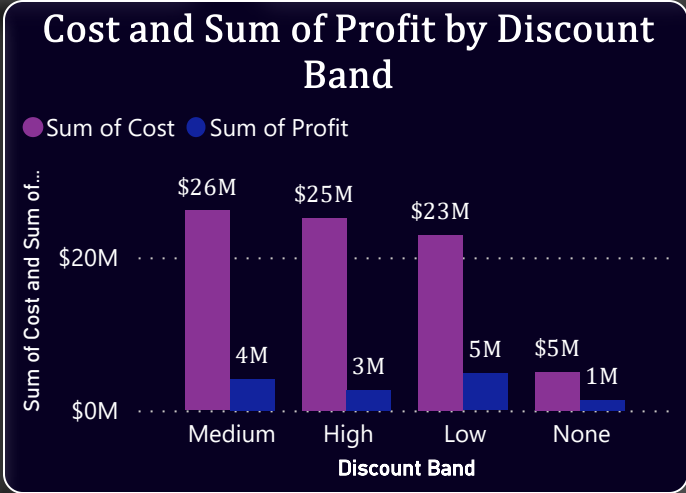
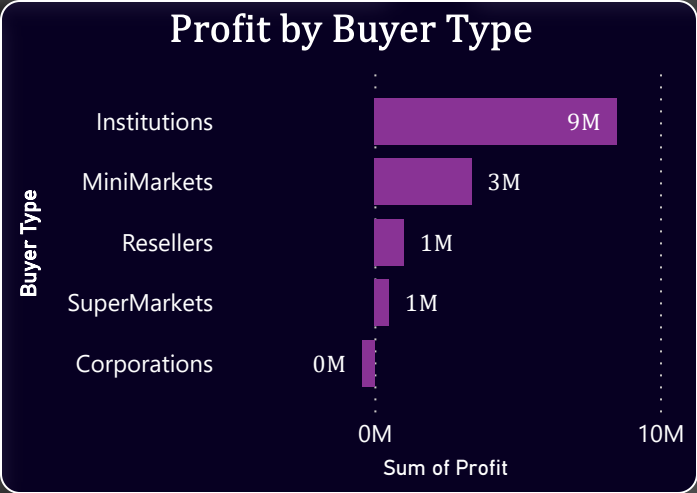
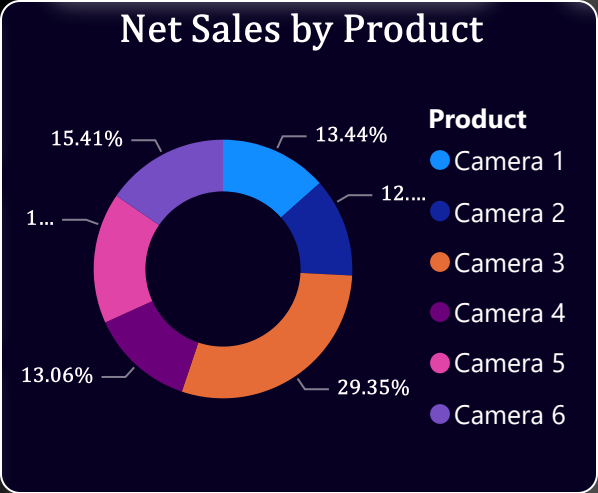
All

Product

All

Month

All



OVERVIEW

PRODUCT DATA ANALYSIS

Quarter

Qtr 1

Qtr 2

Qtr 3

Qtr 4

Discount Band

All

Product

All

Month

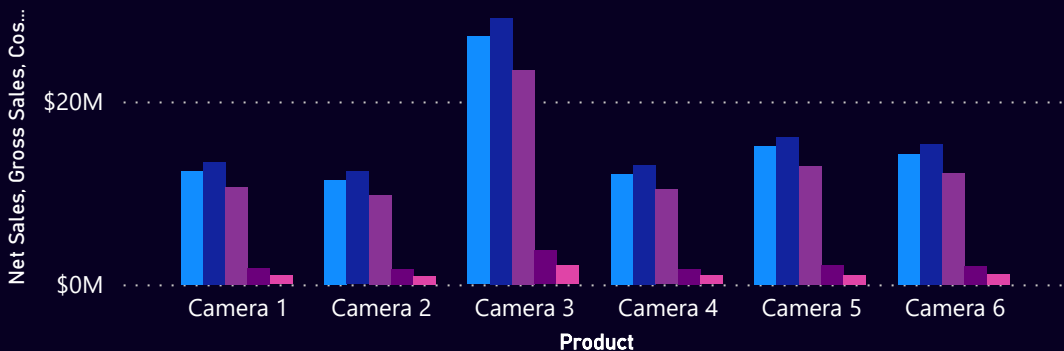
All

Day Name

All

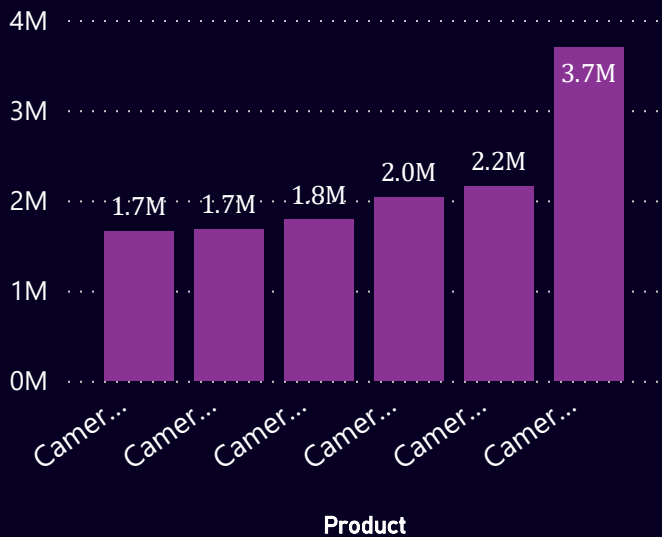
Analysis of Product by

Net Sales Gross Sales Cost Profit Discount Type



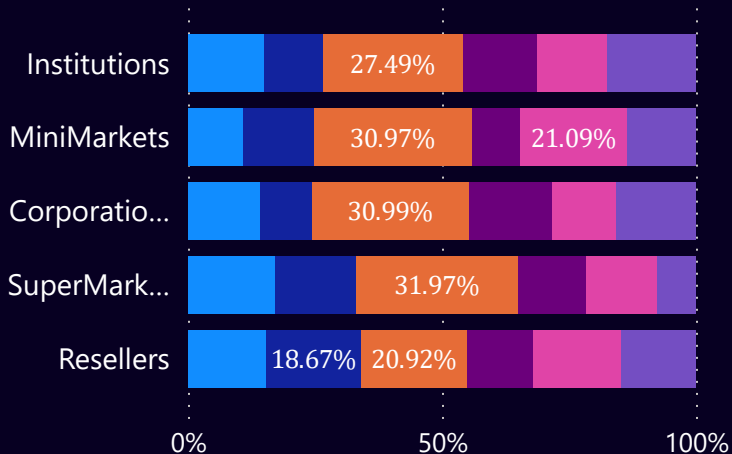
Product	Cost	Net Sales	Discount	Profit	Profit %	Units Sold
Camera 1	\$1,06,20,406	\$1,24,08,442	\$9,72,956.47	17,88,036.03	13.74%	1,15,442.00
Camera 2	\$97,58,022	\$1,14,15,019	\$9,21,831.66	16,56,996.84	12.73%	1,17,918.00
Camera 3	\$2,33,98,810	\$2,70,96,397	\$20,68,896.15	36,97,584.86	28.41%	2,55,992.50
Camera 4	\$1,03,68,717	\$1,20,52,760	\$9,66,079.79	16,84,042.71	12.94%	1,22,953.50
Camera 5	\$1,29,54,072	\$1,51,10,494	\$10,29,391.71	21,56,422.79	16.57%	1,27,199.00
Camera 6	\$1,21,95,830	\$1,42,27,984	\$11,00,560.97	20,32,154.53	15.61%	1,21,627.00
Total	\$7,92,95,857	\$9,23,11,095	\$70,59,716.75	1,30,15,237.75	100.00%	8,61,132.00

Profit by Product



Net Sales by Buyer Type and Product

Product Camera 1 Camera 2 Camera 3



Profit by Country and Product

