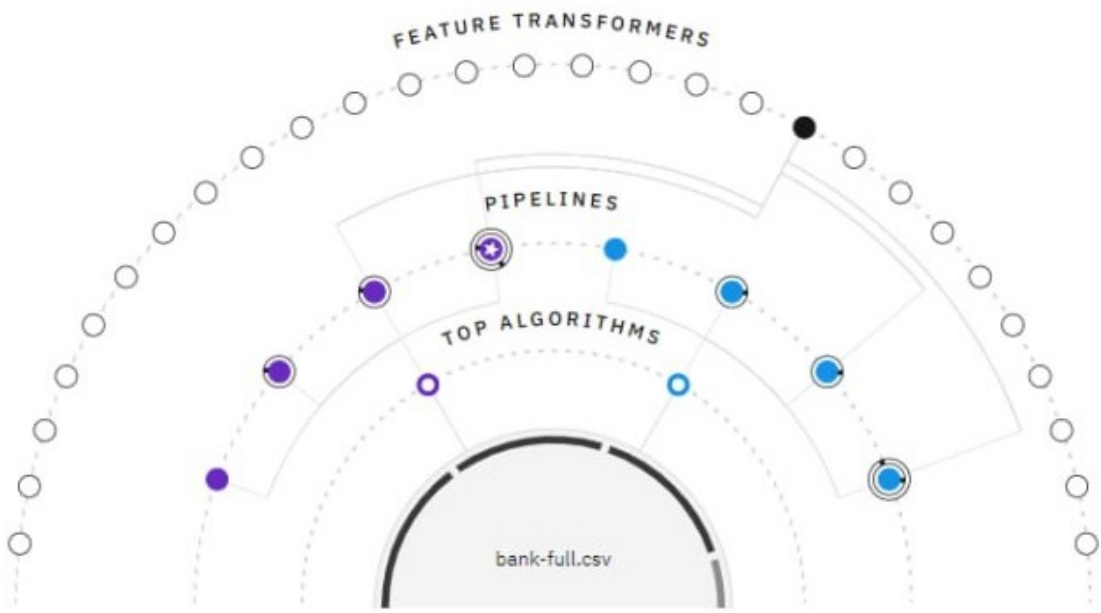


Relationship map ⓘ
Prediction column: y



Progress map
[Swap view](#)

Experiment completed ✓
8 PIPELINES GENERATED
8 pipelines generated from algorithms. See pipeline leaderboard below for more detail.
Time elapsed: 11 minutes

[View log](#)

[Save code](#)

Pipeline details

Pipeline 4 ▼

Rank

1

Accuracy (Optimized)

0.915 (Holdout)

Algorithm

XGB Classifier

Enhancements

HPO-1

+2

Save as

Model viewer

Model information

Feature summary

Evaluation

Model evaluation

Confusion matrix

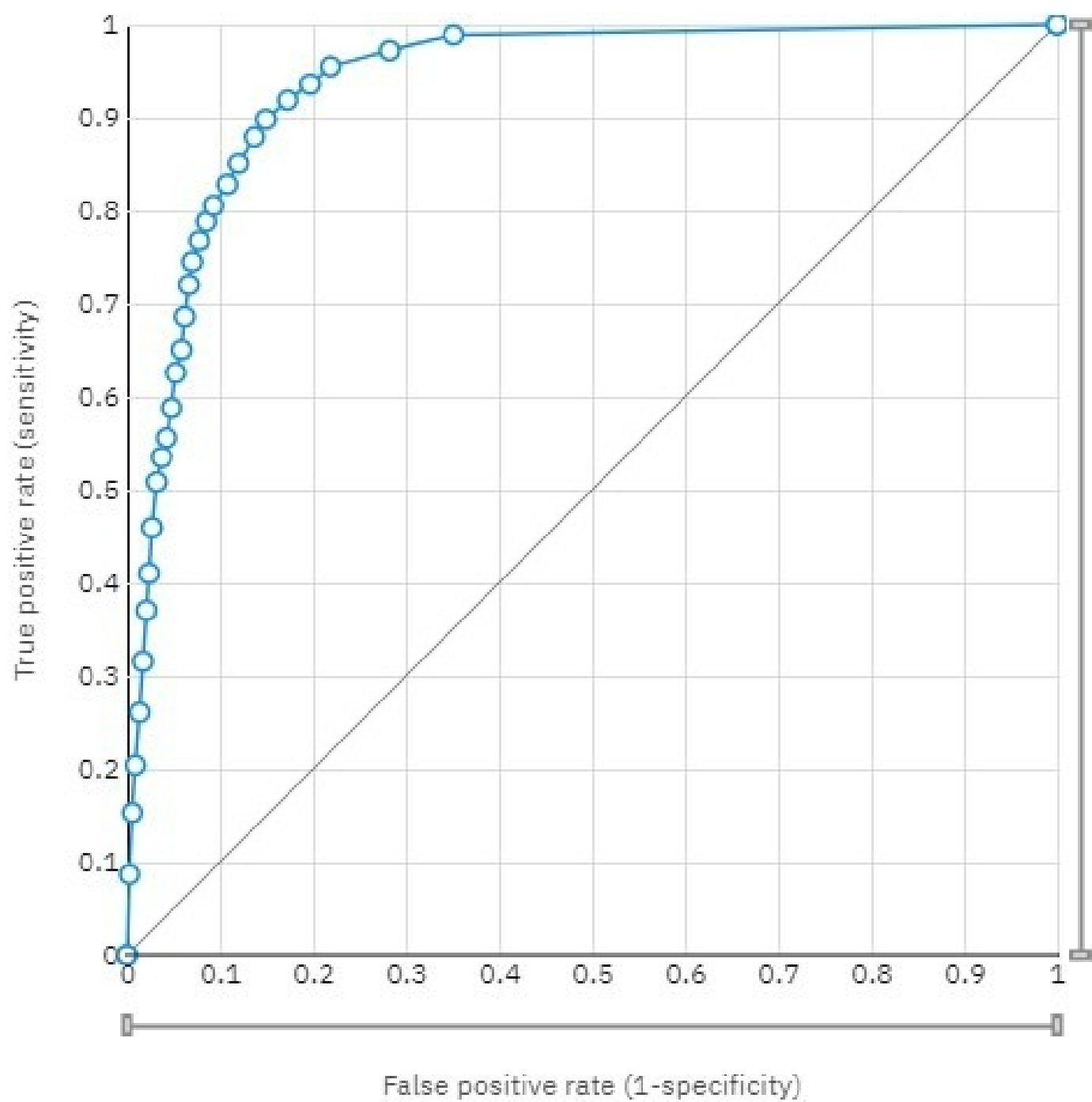
Precision recall

Confusion matrix ⓘ

Observed	Predicted		
	yes	no	Percent correct
yes	259	270	49.0%
no	116	3877	97.1%
Percent correct	69.1%	93.5%	91.5%

Less correct

More correct



Pipeline details

Pipeline 4 ▼

Rank

1

Accuracy (Optimized)

0.915 (Holdout)

Algorithm

XGB Classifier

Enhancements

HPO-1

+2

Save as

Model viewer

Model information

Feature summary

Evaluation

Model evaluation

Confusion matrix

Precision recall

Measures	Holdout score	Cross validation score
Accuracy	0.915	0.909
Area under ROC	0.938	0.931
Precision	0.691	0.654
Recall	0.490	0.463
F1	0.573	0.542
Average precision	0.644	0.621
Log loss	0.194	0.201

Pipeline leaderboard

	Rank		Name	Algorithm	Accuracy (Optimized) Cross Validation	Enhancements	Build time
★	1		Pipeline 4	XGB Classifier	0.909	HPO-1 FE HPO-2	00:03:14
	2		Pipeline 3	XGB Classifier	0.908	HPO-1 FE	00:01:13
	3		Pipeline 2	XGB Classifier	0.906	HPO-1	00:00:29
	4		Pipeline 1	XGB Classifier	0.906	None	00:00:04
	5		Pipeline 8	Snap Random Forest Classifier	0.904	HPO-1 FE HPO-2	00:05:38
	6		Pipeline 7	Snap Random Forest Classifier	0.904	HPO-1 FE	00:03:41
	7		Pipeline 6	Snap Random Forest Classifier	0.904	HPO-1	00:00:35
	8		Pipeline 5	Snap Random Forest Classifier	0.900	None	00:00:04

Pipeline details

Pipeline 4 ⌵

Rank

1

Accuracy (Optimized)

0.915 (Holdout)

Algorithm

XGB Classifier

Enhancements

HPO-1

+2

Save as

Model viewer

Model information

Feature summary

Evaluation

Model evaluation

Confusion matrix

Precision recall

Confusion matrix ⓘ

Observed	Predicted		
	yes	no	Percent correct
yes	259	270	49.0%
no	116	3877	97.1%
Percent correct	69.1%	93.5%	91.5%

Less correct

More correct

Pipeline details

Pipeline 4

Rank

1

Accuracy (Optimized)

0.915 (Holdout)

Algorithm

XGB Classifier

Enhancements

HPO-1

+2

Save as

Model viewer

Model information

Feature summary

Evaluation

Model evaluation

Confusion matrix

Precision recall

Measures

Holdout score

Cross validation score

Accuracy

0.915

0.909

Area under ROC

0.938

0.931

Precision

0.691

0.654

Recall

0.490

0.463

F1

0.573

0.542

Average precision

0.644

0.621

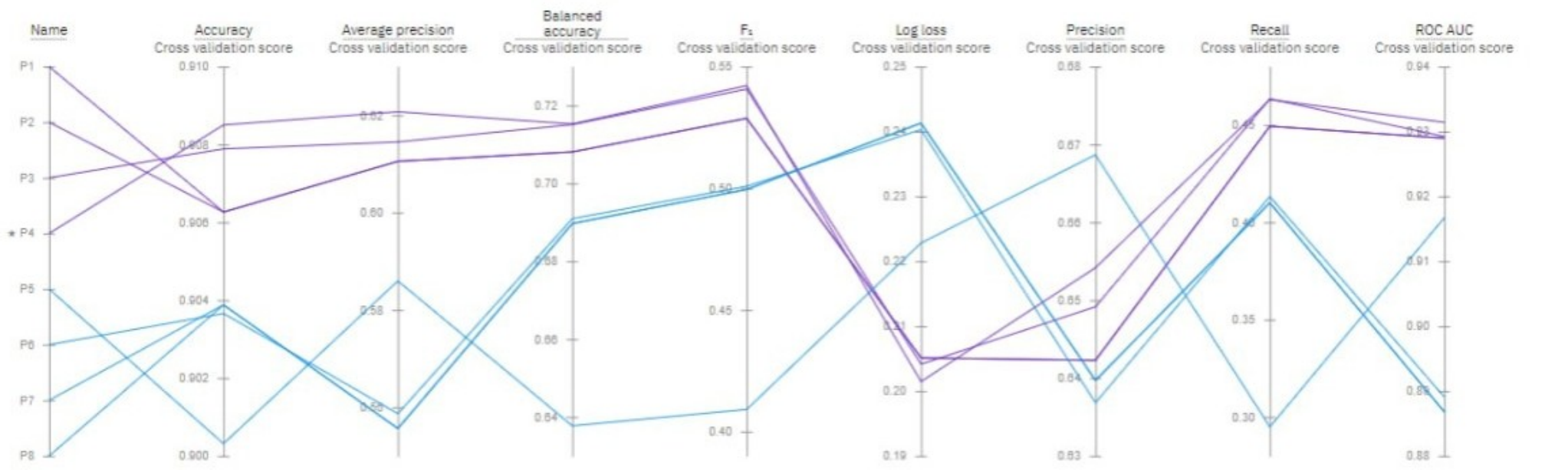
Log loss

0.194

0.201

Metric chart ⓘ

Prediction column: y



Pipeline leaderboard ▾