



Overall



Vehicle Type



Revenue



Cancellation



Ratings

DATE

01-01-2025



21-08-2025



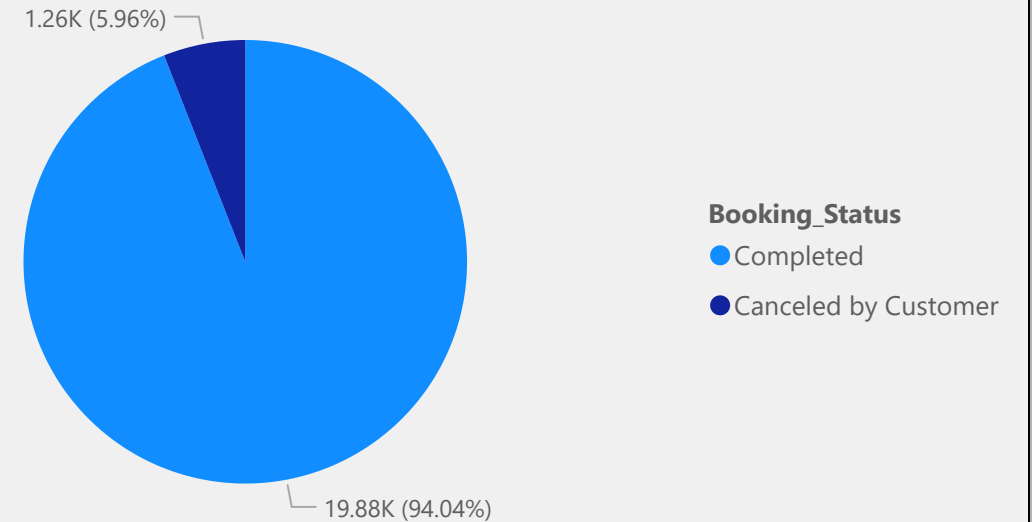
Total Bookings

21143

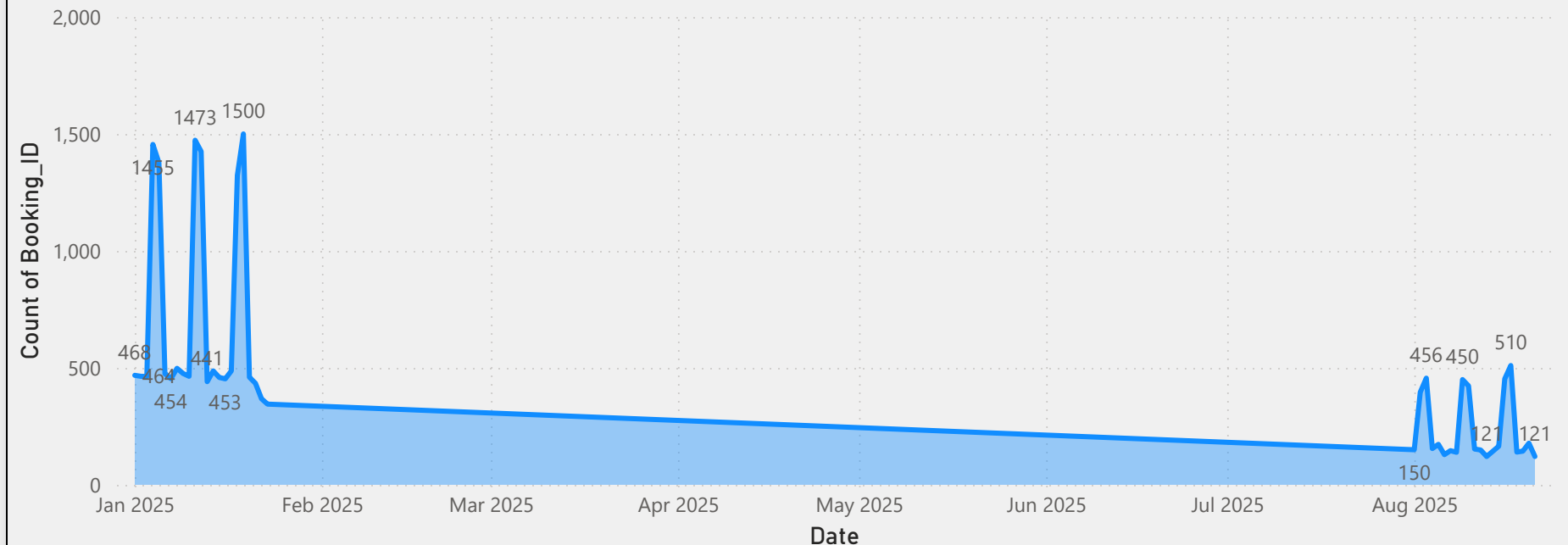
Total Completed Booking Value

₹ 9.04M

Count of Booking_Status by Booking_Status



Count of Booking_ID by Date





Overall



Vehicle Type












Revenue



Cancellation



Ratings

Vehicle Type	Total Booking Value	Success Booking Value	Avg. Distance Travelled	Total Distance Travelled
 Uber X	₹ 1.23M	₹ 1.17M	25.16 Km	50 Km
 UberXL	₹ 1.22M	₹ 1.15M	25.34 Km	50 Km
 Uber Black	₹ 901.87K	₹ 876.84K	24.60 Km	49 Km
 Black SUV	₹ 863.86K	₹ 844.5K	24.61 Km	49 Km
 Green	₹ 926.26K	₹ 898.91K	24.75 Km	49 Km
 Moto	₹ 324.1K	₹ 281.96K	25.68 Km	50 Km
 Uber GO	₹ 315.86K	₹ 279.3K	24.98 Km	50 Km
 Taxi	₹ 838.78K	₹ 817.16K	24.90 Km	49 Km
 Comfort	₹ 877.61K	₹ 877.61K	24.94 Km	49 Km
 E-Bike	₹ 268.28K	₹ 223.39K	26.30 Km	50 Km



Overall



Vehicle Type



Revenue

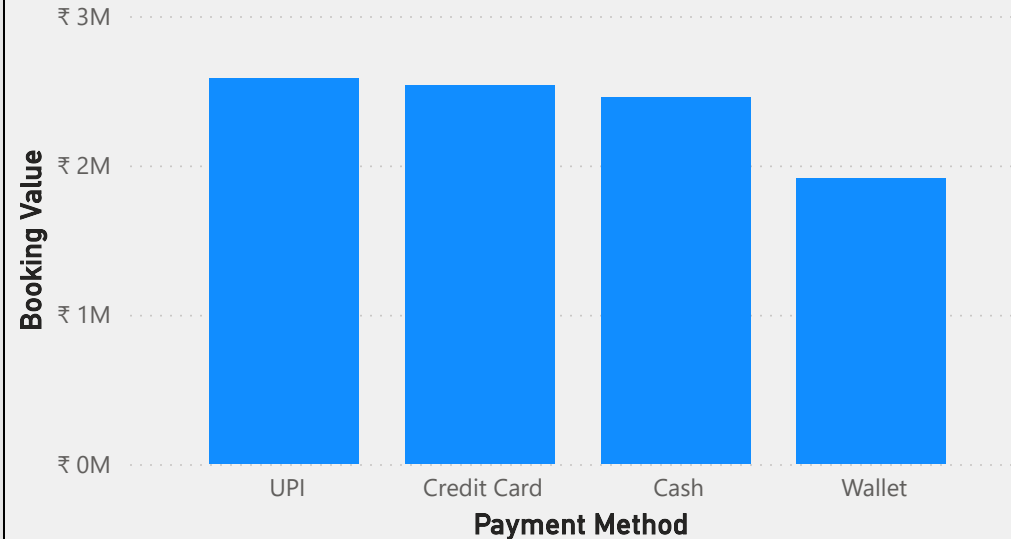


Cancellation



Ratings

Revenue by Payment Method



DATE

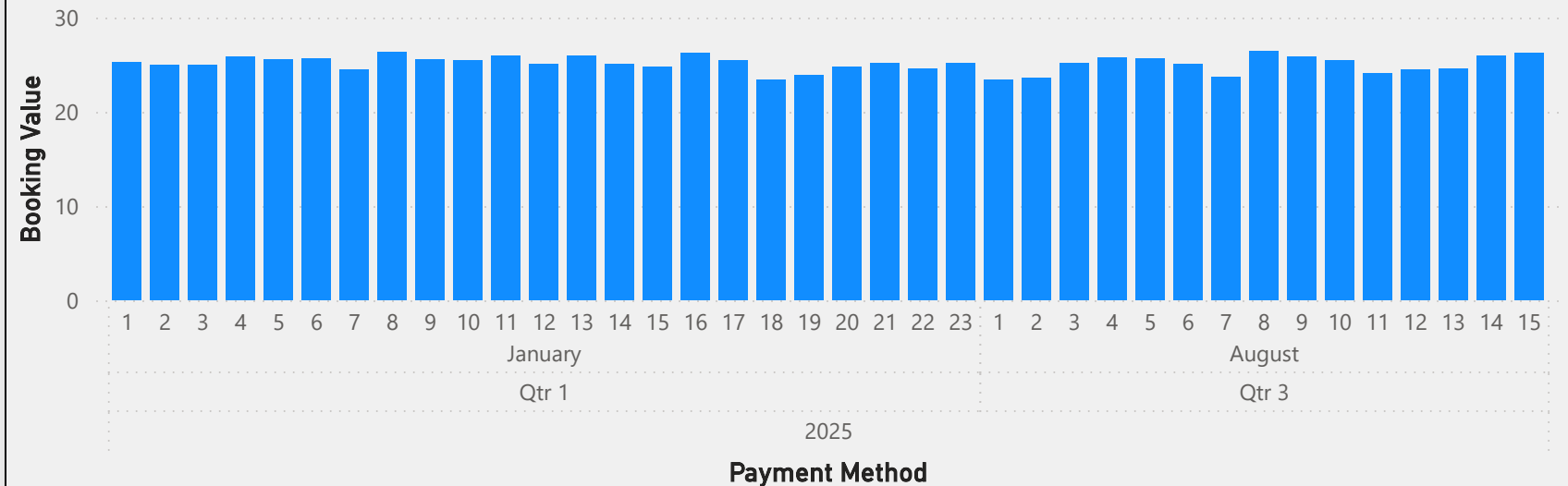
01-01-2025

21-08-2025

Top 5 Customers

Customer_ID	Sum of Booking_Value
01AB32	₹ 3,559
01C407	₹ 3,529
03ED2F	₹ 4,556
0459C6	₹ 3,746
0D11D6	₹ 3,620
Total	₹ 19,010

Revenue by Payment Method





Uber



Overall



Vehicle Type



Revenue



Cancellation




Ratings

DATE

01-01-2025



21-08-2025



Total Bookings

21143

Succeeded Bookings

19882

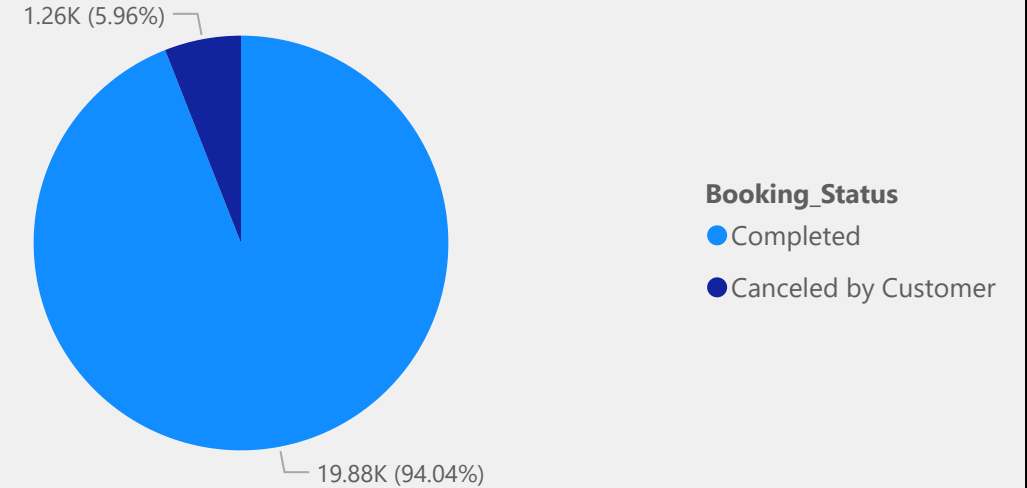
Cancelled Bookings

1261

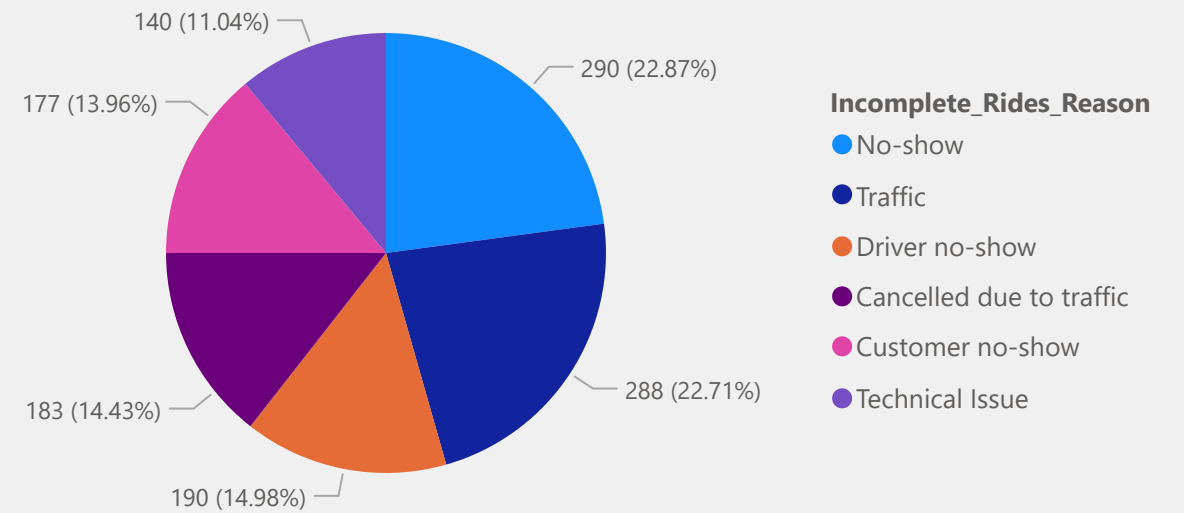
Cancellation Rate

5.96 %

Cancelled Rides



Incomplete & Cancelled Rides





Overall



Vehicle Type



Revenue



Cancellation



Ratings

Uber X	UberXL	Uber Black	Black SUV	Green	Uber GO	E-Bike
4.01	3.98	3.98	4.01	4.02	4.04	4.02
			Driver Ratings			
Comfort	Taxi	Moto				
4.00	3.97	4.02				
Uber X	UberXL	Uber Black	Black SUV	Green	Uber GO	E-Bike
4.02	3.99	4.00	4.03	4.00	4.06	4.05
			Customer Ratings			
Comfort	Taxi	Moto				
4.04	3.99	3.98				