

HR ANALYTICS DASHBOARD

Human Resources

Research & Development

Sales

Total Employees

1416

Attrition Count

229

Attrition Rate

16.17%

Avg.Salary

6.52K

Avg. Working Year

7.04

Male

145

Female

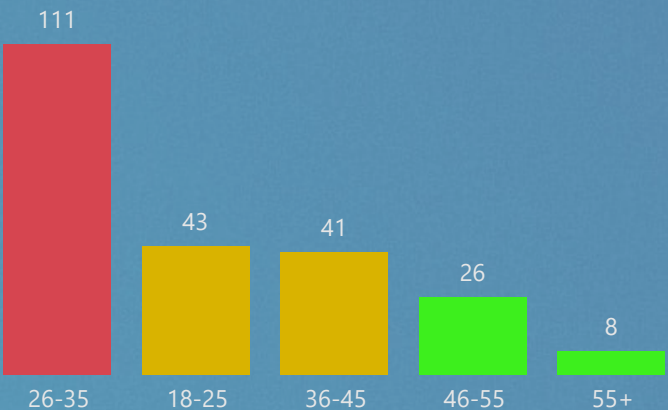
84

Job Role

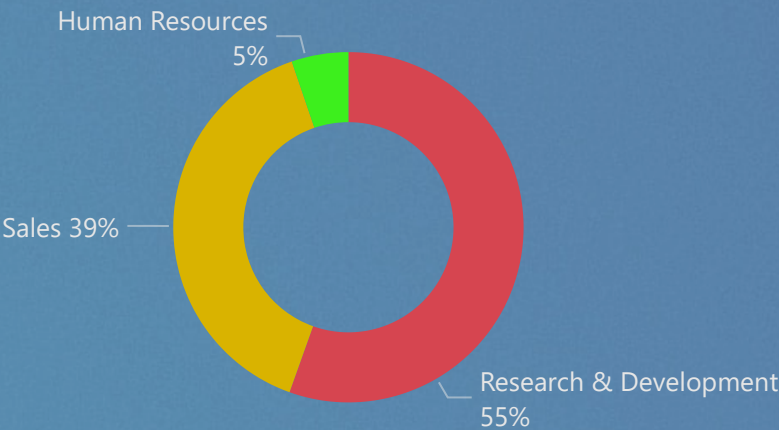
All



Attrition Count By Age Group

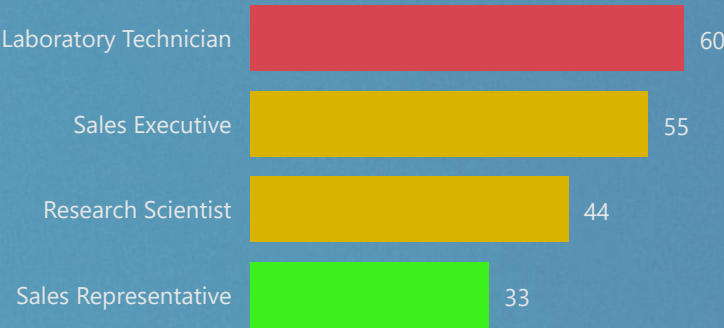


Sum of Attrition Count by Department



JobRole	1	2	3	4	5	Total
Laboratory Technician	8	12	29	11	0	60
Sales Executive	3	11	21	19	1	55
Research Scientist	5	7	17	14	1	44
Sales Representative	7	7	16	3		33
Human Resources	1	3	4	3	1	12
Healthcare Representative	2	3	3	1	0	9
Manufacturing Director	1	1	1	4	2	9
Manager	2	0	2	1	0	5
Research Director	0	0	1	1	0	2
Total	29	44	94	57	5	229

Attrition Count By Job Role



Attrition Count by Working Year



Attrition Count By Salary

