

MADHAV ECOMMERCE SALES DASHBOARD

State
All

City
All

3

Count of Category

17

Count of Sub-Category

438K

Total Sales

37K

Total Profit

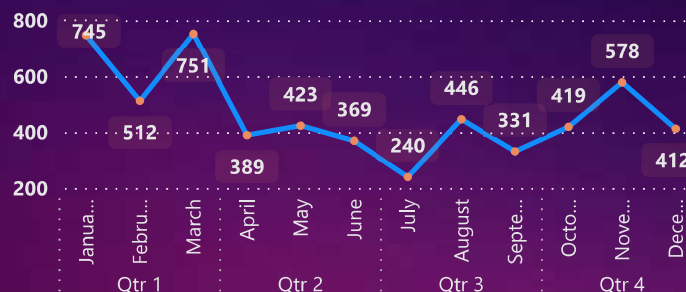
25

Delivering Cities

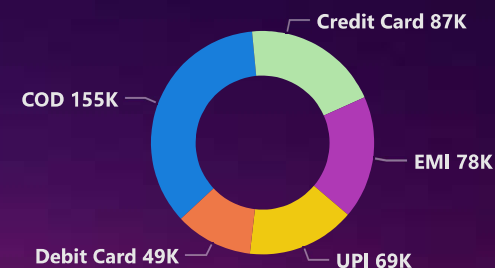
Top 5 Profitable States



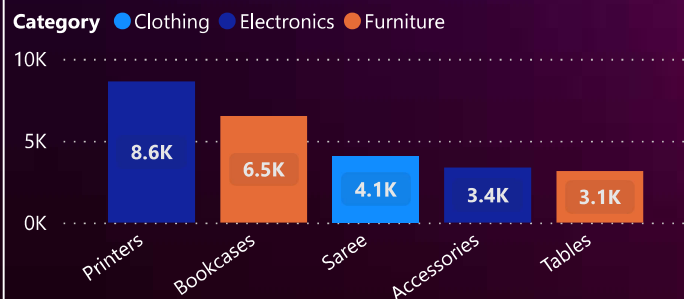
Total Quantity By Quarter




Total Amount Paid By Various Payment Modes



Top 5 Profitable Products



Total Profit By Category



Top 5 Spenders

