

# Cucumber Report

04-Oct-2024, 9:10:13 pm

Start : Oct 04, 9:07:52.253 pm

End : Oct 04, 9:10:12.129 pm

Duration : 2 m 19.876 s

Features

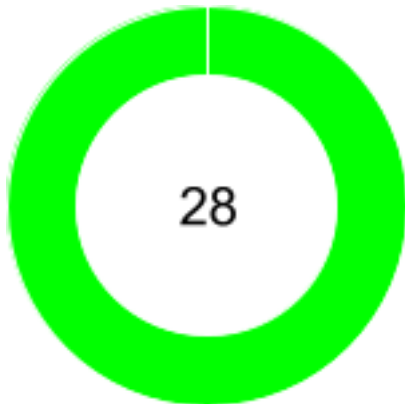
Scenarios

Steps

PASSED - 1  
FAILED - 0  
SKIPPED - 0

PASSED - 1  
FAILED - 0  
SKIPPED - 0

PASSED - 28  
FAILED - 0  
SKIPPED - 0

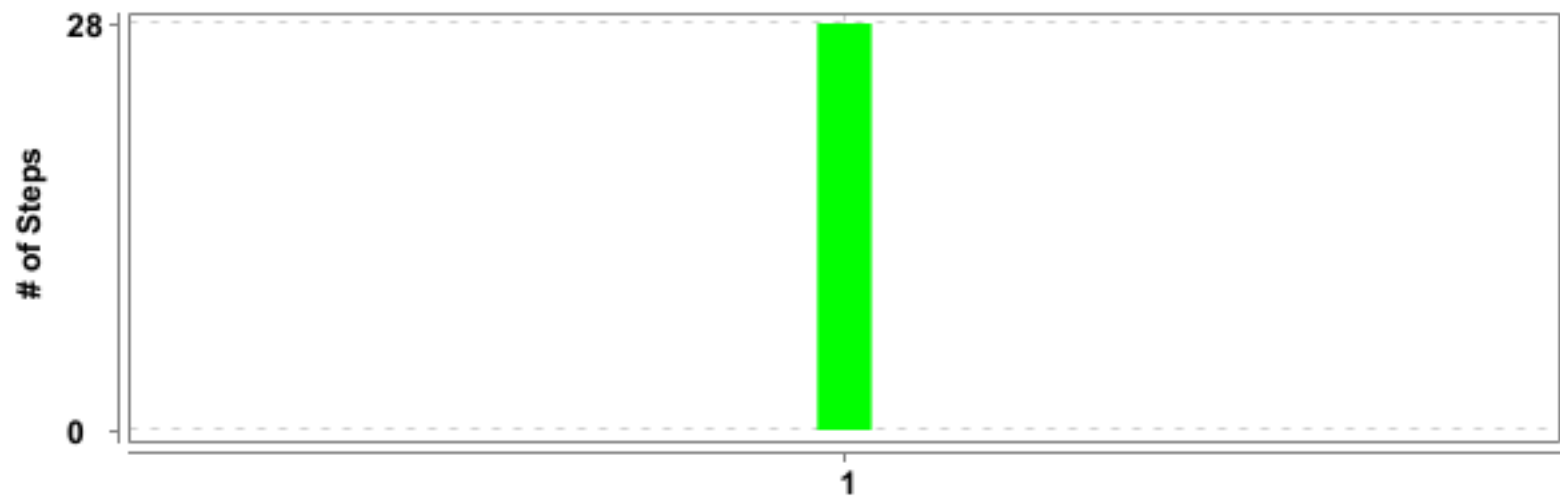


Feature		Scenario				Step			
Name	Duration	T	P	F	S	T	P	F	S
<u>Exception Case Creation</u>	2 m 19.876 s	1	1	0	0	28	28	0	0

Tag	Scenario				Feature			
Name	T	P	F	S	T	P	F	S
@TestCaseNo18	1	1	0	0	1	1	0	0





#	Feature Name	T	P	F	S	Duration
1	<u>Exception Case Creation</u>	1	1	0	0	2 m 19.876 s

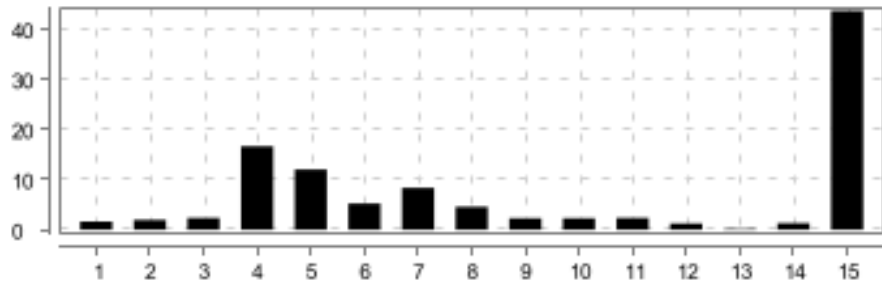



#	Feature Name	Scenario Name	T	P	F	S	Duration
1	<u>Exception Case Creation</u>	<u>Verify the Normal Pending Approval</u>	28	28	0	0	2 m 19.872 s

## Exception Case Creation

<b>PASSED</b>	DURATION - 2 m 19.876 s	Scenarios Total - 1 Pass - 1 Fail - 0 Skip - 0		Steps Total - 28 Pass - 28 Fail - 0 Skip - 0	
/ 9:07:52.253 pm // 9:10:12.129 pm /					

## Verify the Normal Pending Approval

<div>PASSED</div> <div>DURATION - 2 m 19.872 s</div>	<div></div>	<div>Steps</div> <div>Total - 28</div> <div>Pass - 28</div> <div>Fail - 0</div> <div>Skip - 0</div>	<div></div>
<div>/ 9:07:52.257 pm // 9:10:12.129 pm /</div>			
<div>Exception Case Creation</div>			
<div>@TestCaseNo18</div>			

#	Step / Hook Details	Status	Duration
1	Given User Launch Chrome browser	PASSED	1.637 s
2	When User open URL	PASSED	1.934 s
3	Then User Enter Email Address and pass PassWord	PASSED	2.349 s
4	And Click on login	PASSED	16.632 s
5	And Enter text global excel	PASSED	12.019 s
6	And Click on the New R4C case creation button	PASSED	5.212 s
7	And Select Service Type Exception and Click create button enter Sold through Excel file	PASSED	8.392 s
8	And Select All other details	PASSED	4.549 s
9	And Select Ship To contact	PASSED	2.260 s
10	And Select credit	PASSED	2.279 s
11	And Select Exception Return Reason	PASSED	2.338 s
12	Then Enter Justification	PASSED	1.241 s
13	And Enter CIRS Through Excel	PASSED	0.236 s
14	And Select RCA address first	PASSED	1.320 s
15	And Select Fright Type IMF	PASSED	43.676 s

#	Step / Hook Details	Status	Duration
16	And Select Return customer contact first	PASSED	2.212 s
17	And Select CA Address first	PASSED	2.190 s
18	When select Collection Contact first	PASSED	2.212 s
19	And Click on next	PASSED	3.181 s
20	And Select Purchase/Sales Order button and Enter PO Number Through Excel	PASSED	1.290 s
21	Then Click on the search button	PASSED	3.130 s
22	And Select First Item	PASSED	5.077 s
23	And Click on the Next button after All Line Items	PASSED	1.203 s
24	When Enter Return Quantity	PASSED	1.182 s
25	And Select Box Condition	PASSED	2.260 s
26	And Click on the Get credit price button	PASSED	1.113 s
27	And Click on the Save and Summary button	PASSED	4.966 s
28	And Click on submit button After Summary	PASSED	3.755 s