

Credit Card Transaction Report

Revenue

57M

Total Interest

8.0M

Trans_amount

45.5M

Trans_Count

667.2K

card_category	Sum of Revenue	Sum of total_trans_amt	Sum of interest_earned
---------------	----------------	------------------------	------------------------

Blue	47188612	37840749	6614173
------	----------	----------	---------

Gold	2533682	2091362	384755
------	---------	---------	--------

Platinum	1135608	953314	161629
----------	---------	--------	--------

Silver	5659109	4647596	821923
--------	---------	---------	--------

Total	56517011	45533021	7982480
--------------	-----------------	-----------------	----------------

Q4

Q3

Q2

Q1

week_start_date

All

Gold

Silver

Blue

Platinum

F

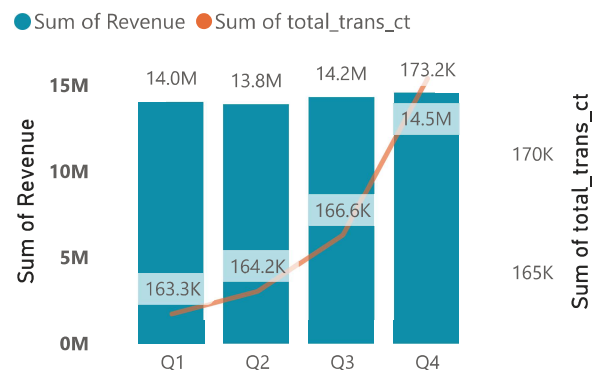
M

Low

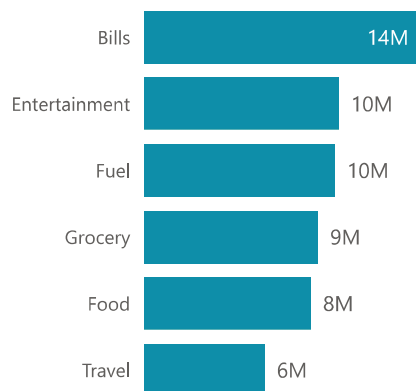
Med

High

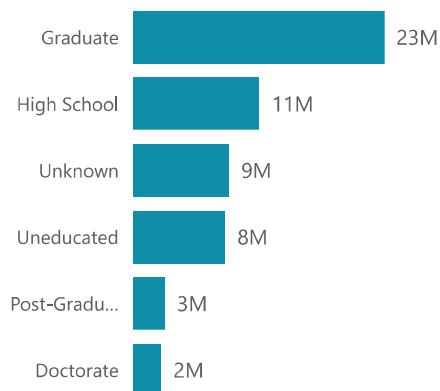
QTR Revenue and Total Trans Count



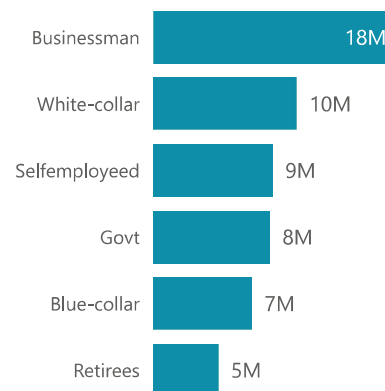
Revenue by Expenditure Type



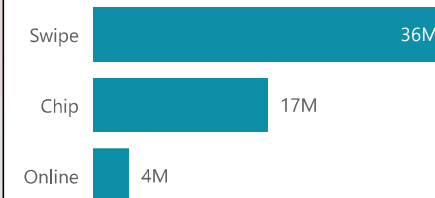
Revenue by Education Level



Revenue by Customer Job



Revenue by Use Chip



Revenue by Card Category

