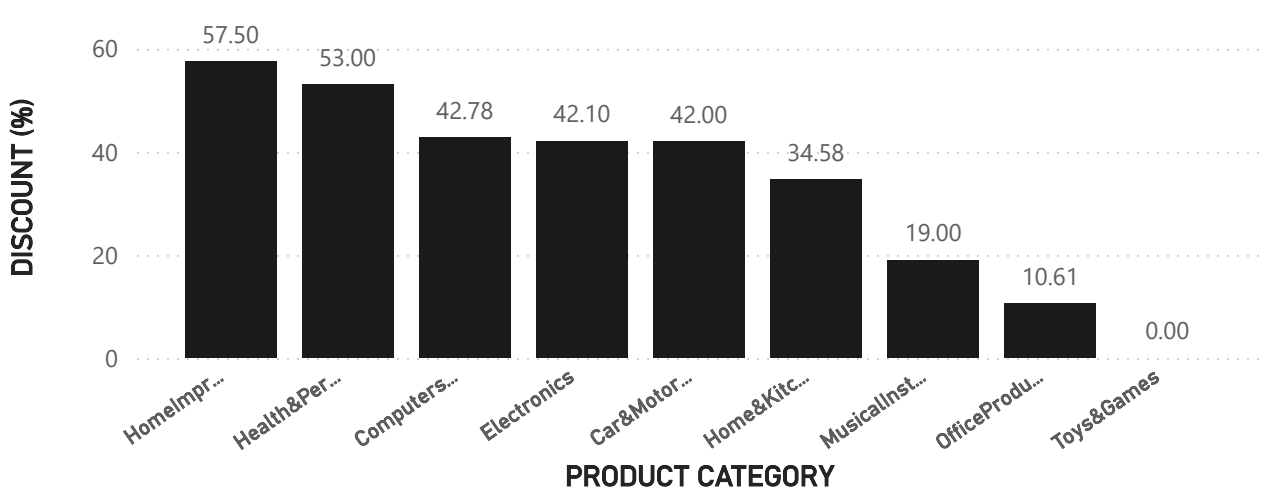


# AMAZON PRODUCT REVIEW ANALYSIS

AVERAGE DISCOUNT PERCENTAGE BY PRODUCT CATEGORY



NUMBER OF PRODUCT PER CATEGORY

Product category	Count of Product category
Electronics	526
Computers&Accessories	453
Home&Kitchen	447
OfficeProducts	31
HomeImprovement	2
MusicalInstruments	2
Car&Motorbike	1
Health&PersonalCare	1
Toys&Games	1
Total	1464

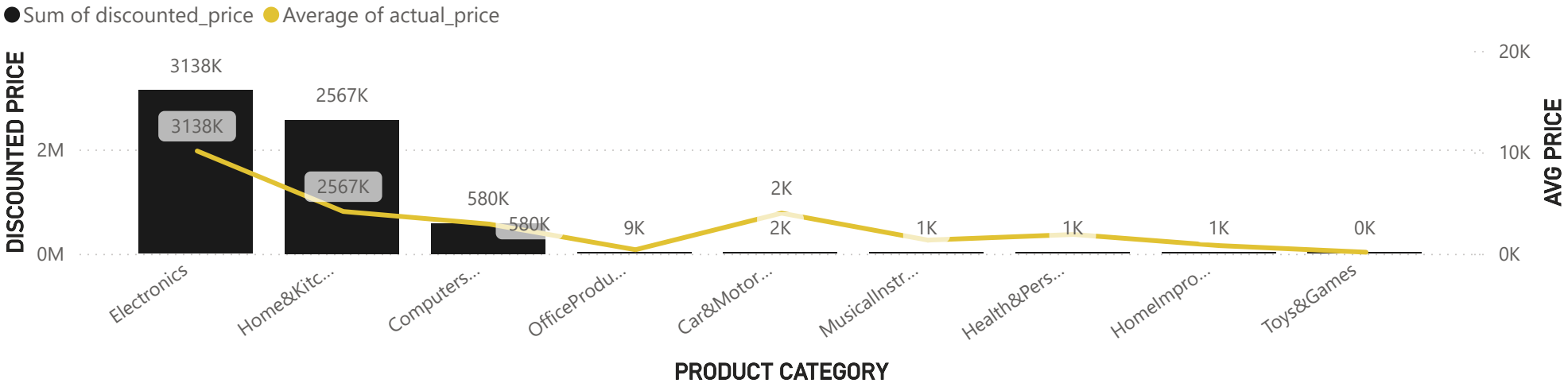
NUMBER OF REVIEWS PER CATEGORY

Product category	Count of rating_count
Car&Motorbike	
Computers&Accessories	45
Electronics	52
Health&PersonalCare	
Home&Kitchen	44
HomeImprovement	
MusicalInstruments	
OfficeProducts	3
Toys&Games	
Total	146

AVERAGE RATING

Product category	Average of rating
OfficeProducts	4.31
Toys&Games	4.30
HomeImprovement	4.25
Computers&Accessories	4.15
Electronics	4.08
Home&Kitchen	4.04
Health&PersonalCare	4.00
MusicalInstruments	3.90
Car&Motorbike	3.80
Total	4.10

DISCOUNTED PRICE BY PRODUCT CATEGORY BY AVERAGE ACTUAL PRICE



Auto recovery contains some recovered files that haven't been opened.

View recovered files




Product category

Sum of rating\_count

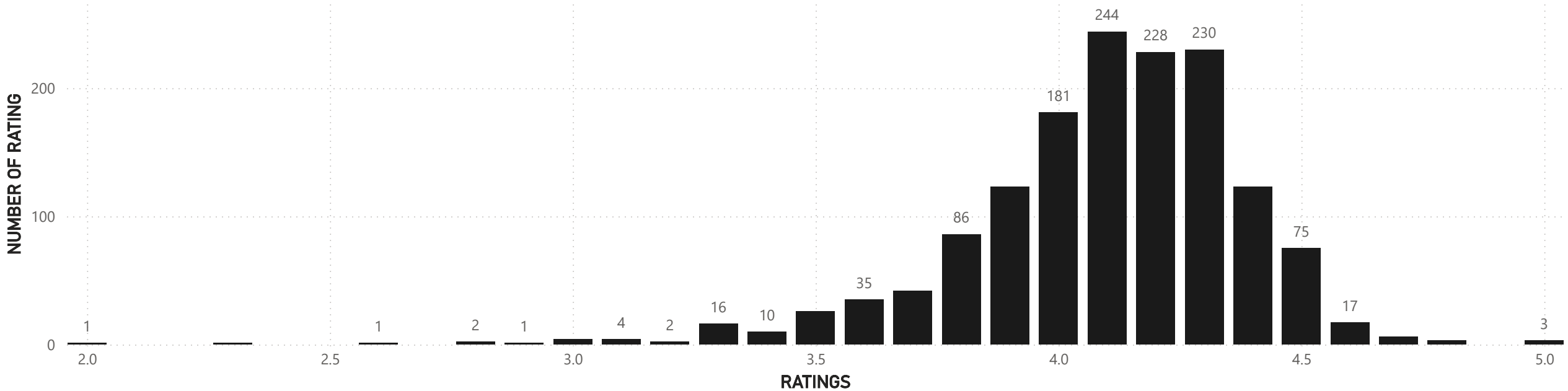
Electronics	1577884
Computers&Accessories	772868
Home&Kitchen	299007
OfficeProducts	14967
MusicalInstruments	8888
Toys&Games	1586
HomeImprovement	856
Health&PersonalCare	366
Car&Motorbike	111

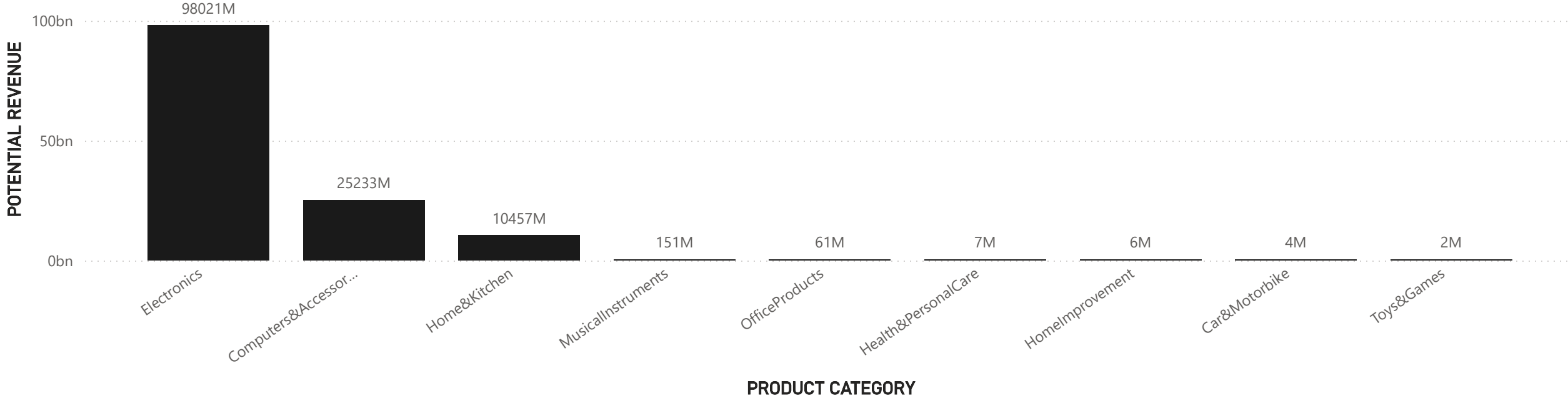
Total 2676538

PRODUCT CATEGORY



## DISTRIBUTION OF PRODUCT RATING





NUMBER OF UNIQUE PRODUCTS PER PRICE BUCKET

