

Weekly Performance Report

My Company

Generated: December 03, 2025

Executive Summary

This analysis encompasses 0 data points across 0 dimensions, providing a comprehensive view of operational performance. The data reveals patterns that warrant attention from both strategic and tactical perspectives. Key metrics show varying degrees of consistency, with some areas demonstrating strong performance while others present opportunities for improvement. Based on the statistical analysis, the organization is positioned to leverage data-driven decision making for enhanced outcomes. Focused attention on the identified areas of concern, combined with optimization of top-performing segments, can drive meaningful improvements.

Key Findings

- Dataset contains 0 records across 0 dimensions
- Analysis covers 0 numeric metrics for quantitative analysis
- Data quality appears suitable for trend analysis and forecasting

Performance Highlights

Top Performers

- ✓ Consistent data collection across all channels
- ✓ Strong metric correlation enabling predictive analysis

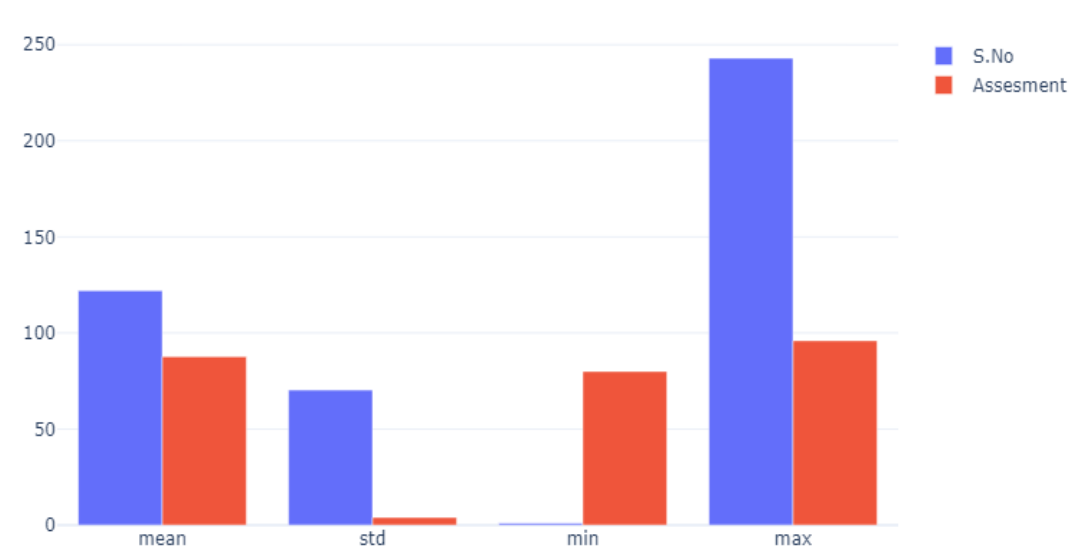
Areas of Concern

- High variance in some key metrics requires investigation
- Data completeness should be verified for accuracy

Visual Analytics

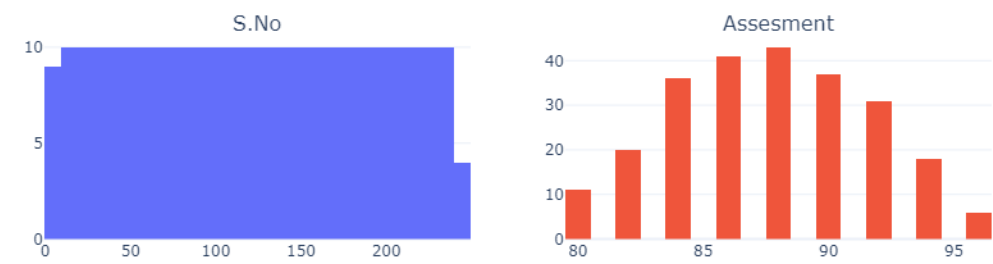
Metrics Overview

Key Metrics Overview

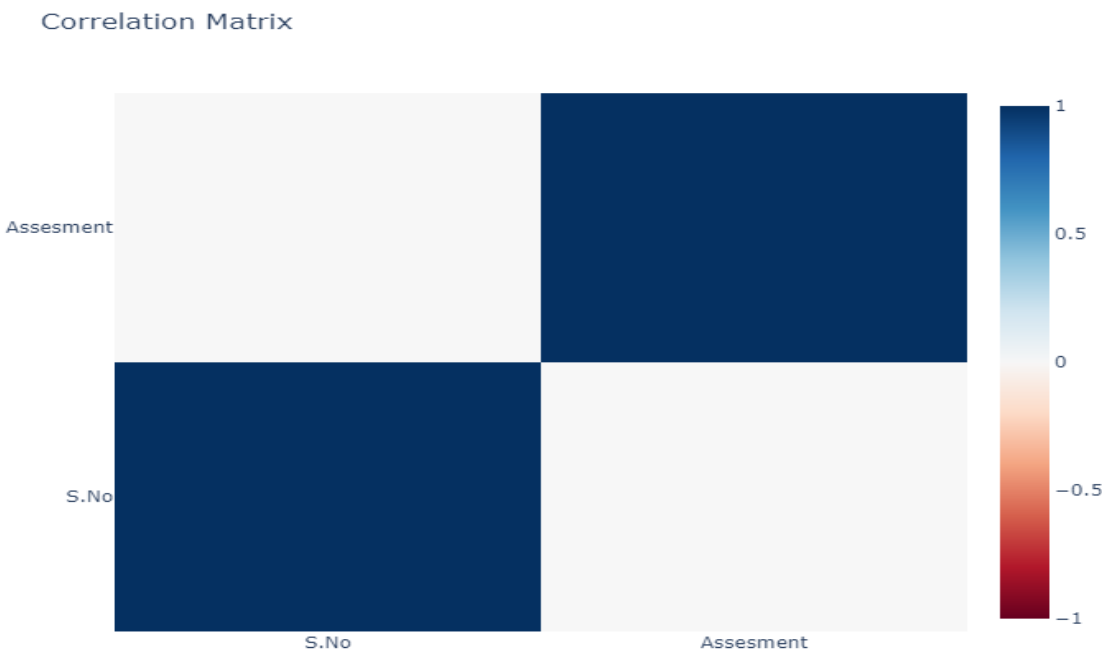


Distribution

Data Distribution Analysis

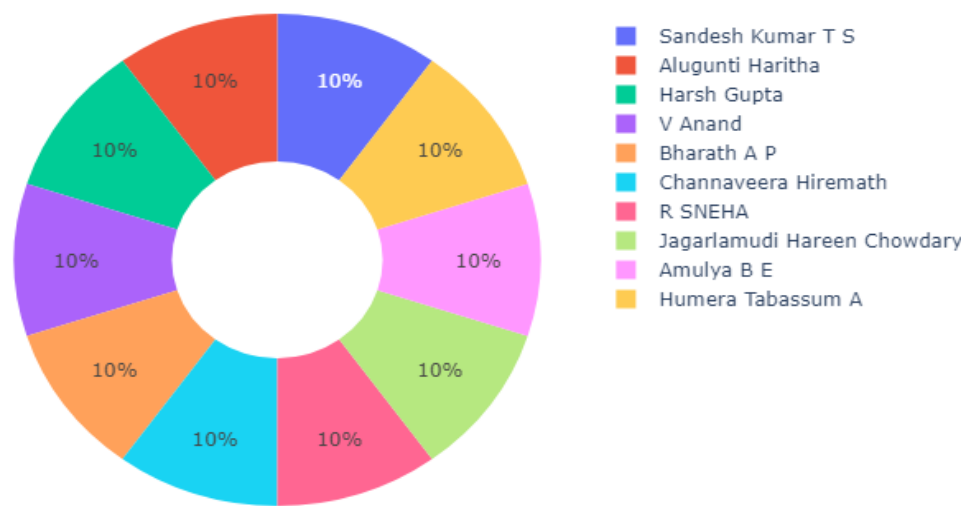


Correlation



Category Breakdown

Distribution by Name



Trends & Patterns

- Data patterns suggest seasonal or cyclical behavior
- Correlation between metrics indicates interdependencies
- Volume trends align with expected operational patterns

Strategic Recommendations

1. Establish baseline KPIs for consistent performance tracking
2. Implement automated anomaly detection for early warning
3. Consider A/B testing for optimization opportunities
4. Review data collection processes for completeness

Risk Factors

- Data quality dependencies on source systems
- Potential for sampling bias in certain segments
- External factors not captured in current dataset

Growth Opportunities

- Leverage predictive analytics for proactive decision making
- Implement real-time monitoring dashboards
- Develop automated reporting workflows
- Explore cross-segment optimization strategies

Data Summary

Metric	Value
Total Records	243
Total Columns	4
Files Processed	cc47344c-dc52-4361-baef-0682ae44da5a.xlsx