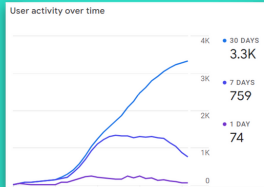


Gamelounge Report

Expanding our reach by aligning our goals and strategy to best deliver the content that our engaged audience expects, coupled with our drive to offer complete transparency to our brand partners.

FIRST MONTH TRAFFIC:

Google Analytics - Visited Users



Sessions 4.4K

TOP USER DEMOGRAPHIC:

Google Analytics | Cloudflare Network Analytics



Top Countries of participating Users - past 30 days since launch




Country / Region	Traffic
United States	7,582
Philippines	1,961
India	1,954
Indonesia	1,290
United Kingdom	1,139

Overview of Traffic requests from Top Countries of participating Users

PAGE PERFORMANCE FIRST TIME VISITS

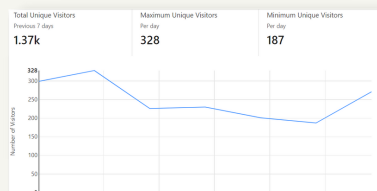
Website Performance Metrics



Location	Perf...	Full Page Load
Mumbai	Fast	1.34 s
San Francisco	Fast	1.50 s
London	Fast	0.81 s
Average Duration		1.22 s

AVG. EXPECTED WEEKLY TRAFFIC

Page Growth Forecast



Cloudflare Metrics calculation of weekly/ daily unique visitors of the Gamelounge

PAGE PERFORMANCE REPEAT VISITS

Website Performance Metrics

Location	Perf...	Full Page Load
Mumbai	Fast	311 ms
San Francisco	Fast	1.30 s
London	Fast	0.70 s
Average Duration		0.77 s

Overview of Web speed performance - throughout strategic regions of heavy traffic

CURRENT PARTNERSHIPS:



YOUTUBE API

Search Engine Incorporated into Gamelounge

Current partnerships of the Gamelounge

Feenixbloom Gamelounge relies on reputable sources for data and metrics collection in order to return an accurate overview of the performance report and analytics of said website. These include:

Google Analytics - Reports, Cloudflare Analytics, Dotcom-tools

