

BrandName

☐ A. Datum

☐ Adventure Works

☐ Contoso

☐ Fabrikam

☐ Litware

☐ Northwind Traders

☐ Proseware

☐ Southridge Video

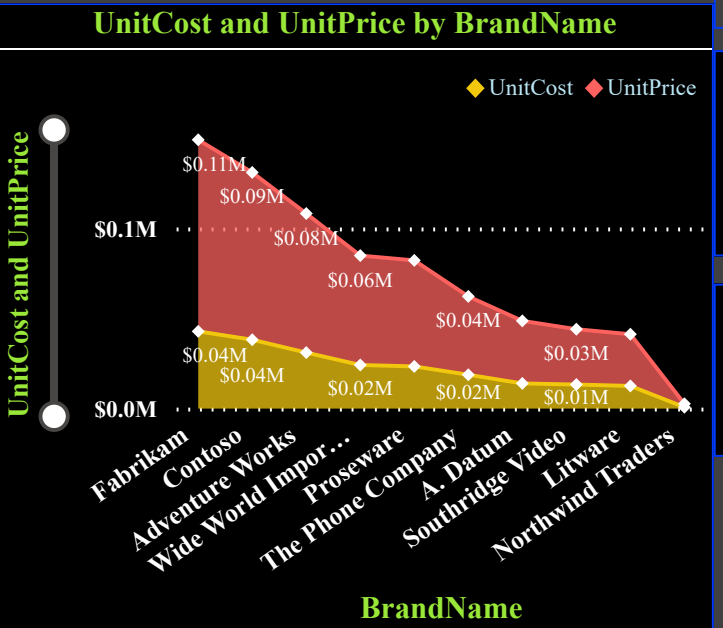
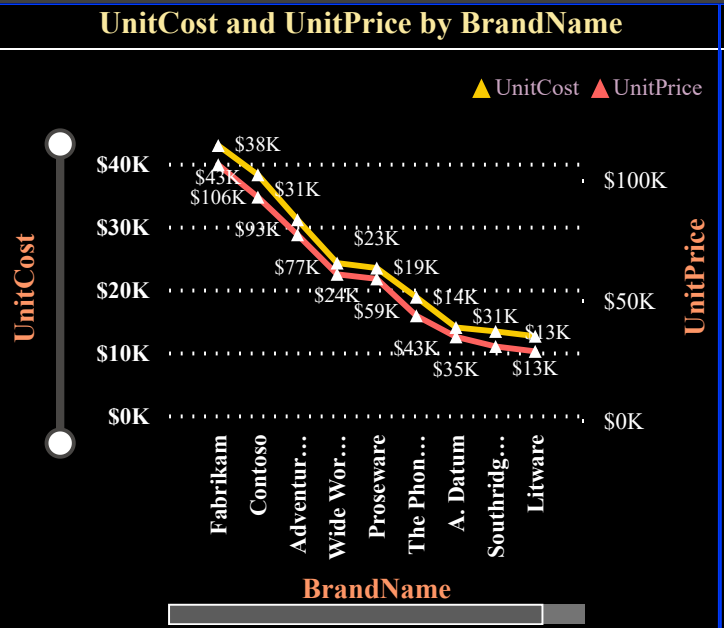
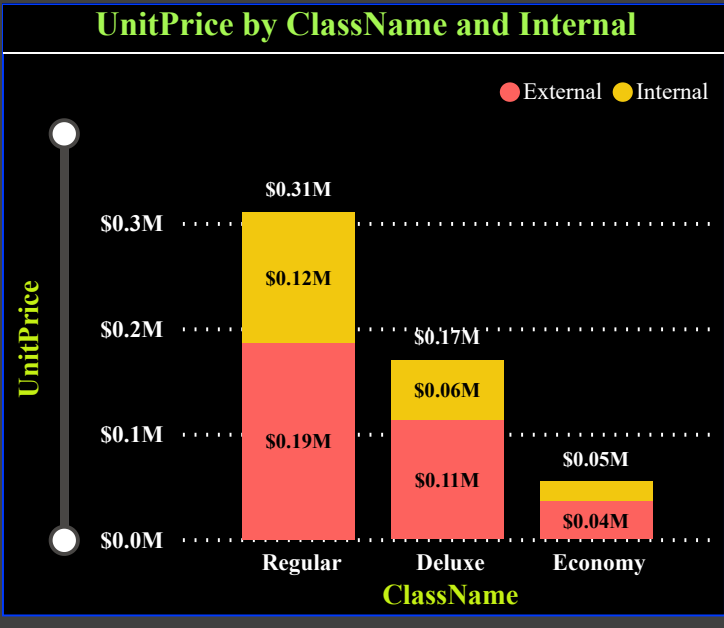
☐ The Phone Company

☐ Wide World Imports

Internal

☐ External

☐ Internal



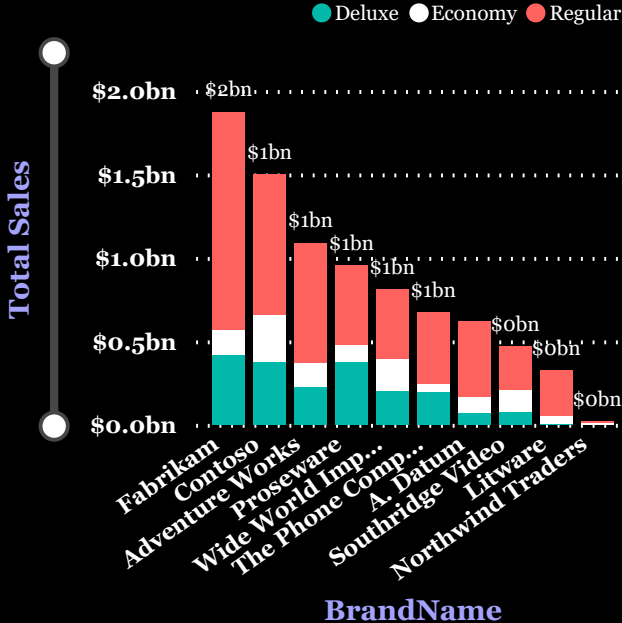
\$219.35K

UnitCost

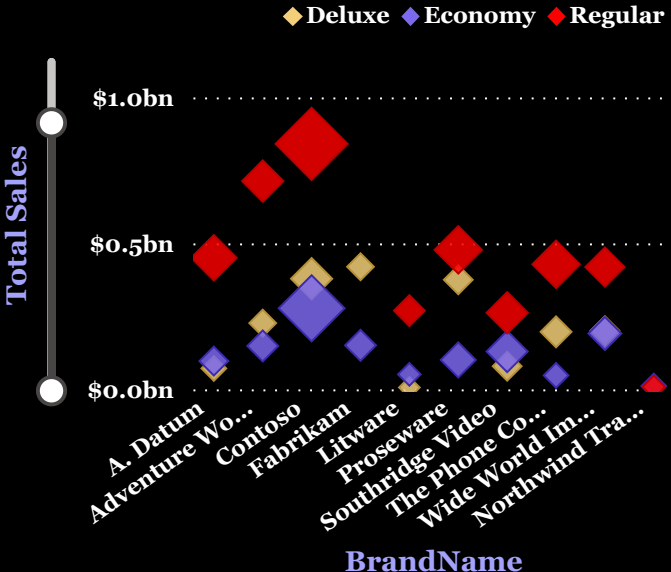
\$535.59K

UnitPrice

Total Sales by BrandName and ClassName



Total Sales and Count of Internal by ClassName and BrandName



ClassName	BrandName	TotalCost	UnitPrice	Total Sales
Deluxe	A. Datum	\$3,05,42,623.12	\$3,997	\$7,18,82,480
Deluxe	Adventure Works	\$7,58,30,840.57	\$31,715.76	\$22,71,26,318
Deluxe	Contoso	\$12,62,76,122.98	\$29,166.81	\$37,91,60,840
Deluxe	Fabrikam	\$14,01,16,271.8	\$27,594	\$42,01,14,105
Deluxe	Litware	\$22,15,970.33	\$3,327	\$66,06,812
Deluxe	Proseware	\$12,50,06,790.8	\$24,120	\$27,54,06,321
Total		\$3,55,24,07,480.39	\$5,35,593.5	\$8,34,12,24,365

A. Datum	External	\$13,978.43	\$34,732.6
BrandName	Internal	UnitCost	UnitPrice
\$25,26,79,0...	\$61,98,03,754		
TotalCost	Total Sales		

Adventure ...	External	\$31,097.07	\$77,211.27
BrandName	Internal	UnitCost	UnitPrice

\$535.59K  
UnitPrice

\$219.35K  
UnitCost

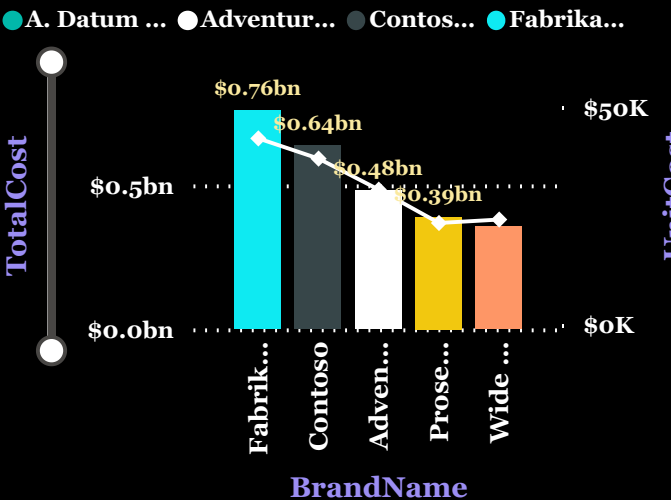
ClassName

Deluxe

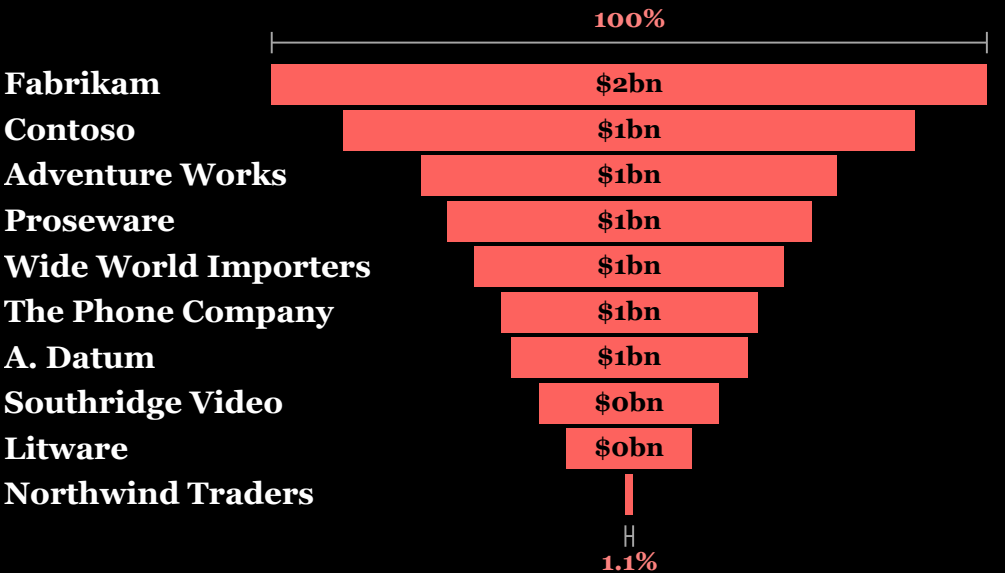
Economy

Regular

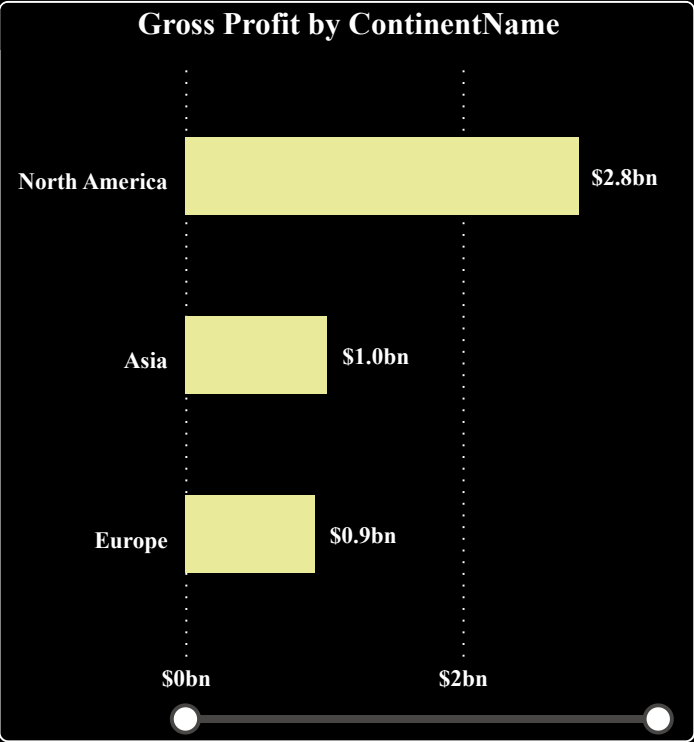
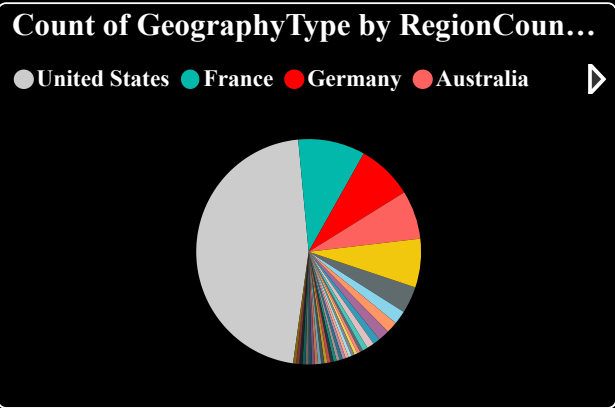
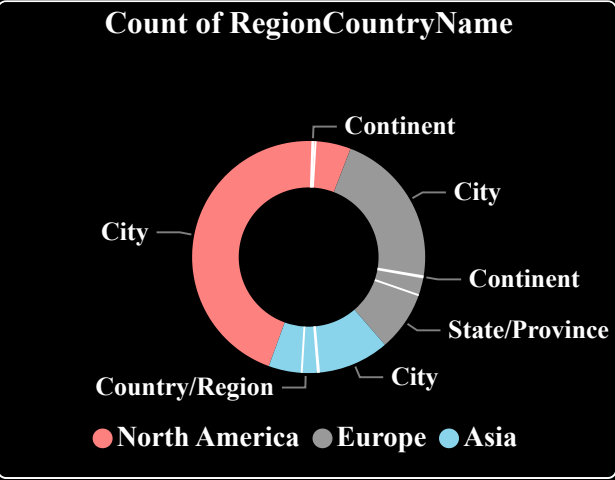
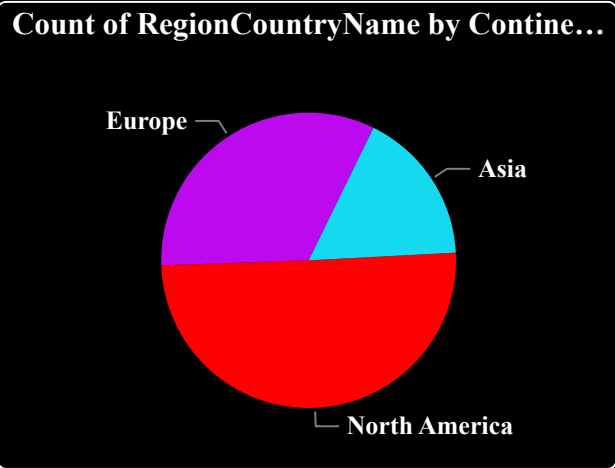
TotalCost and UnitCost by BrandName and Manufacturer



Total Sales by BrandName



ContinentName	GeographyKey	GeographyType	Region
North America	3.00	Continent	
North America	301.00	Country/Region	Canada
North America	302.00	Country/Region	United States
North America	366.00	State/Province	United States
North America	367.00	State/Province	Canada
North America	368.00	State/Province	Canada
North America	369.00	State/Province	United States
North America	370.00	State/Province	United States
North America	371.00	State/Province	United States
North America	372.00	State/Province	United States
North America	373.00	State/Province	United States
North America	374.00	State/Province	United States
North America	375.00	State/Province	United States
North America	376.00	State/Province	United States
North America	377.00	State/Province	Canada
North America	378.00	State/Province	Canada
North America	379.00	State/Province	United States
North America	380.00	State/Province	United States
North America	381.00	State/Province	United States
North America	382.00	State/Province	United States
North America	383.00	State/Province	United States
North America	386.00	State/Province	United States
North America	390.00	State/Province	United States
North America	392.00	State/Province	United States
North America	394.00	State/Province	United States
North America	396.00	State/Province	United States
North America	397.00	State/Province	United States
North America	401.00	State/Province	United States
North America	406.00	State/Province	United States
North America	408.00	State/Province	United States
North America	409.00	State/Province	United States
North America	411.00	State/Province	United States
North America	415.00	State/Province	United States
North America	417.00	State/Province	United States
North America	421.00	State/Province	United States
North America	422.00	State/Province	United States
North America	424.00	City	United States



ContinentName

☐ Asia

☐ Europe

☐ North America

\$8bn

Total Sales

\$3.55bn

Total Cost

