

USER GUIDE

Installation

1. Login into the backend and go to System >> Cache Management >> Enable All Cache Types
2. Upload files from “priceReminder” folder to the root folder of your Magento installation:
3. Go to System >> Cache Management page at your Magento backend, and click the “Flush Cache Storage” button. After this action, the extension is installed.
4. Please log out from the backend and log in again for Magento to refresh permissions.

Note: Use in your own theme

➤ Upload folder

From

“app/design/frontend/base/default/template/netgo_pricereminder”

To

App/design/frontend/YOURTHEME/default/template/netgo_pricereminder

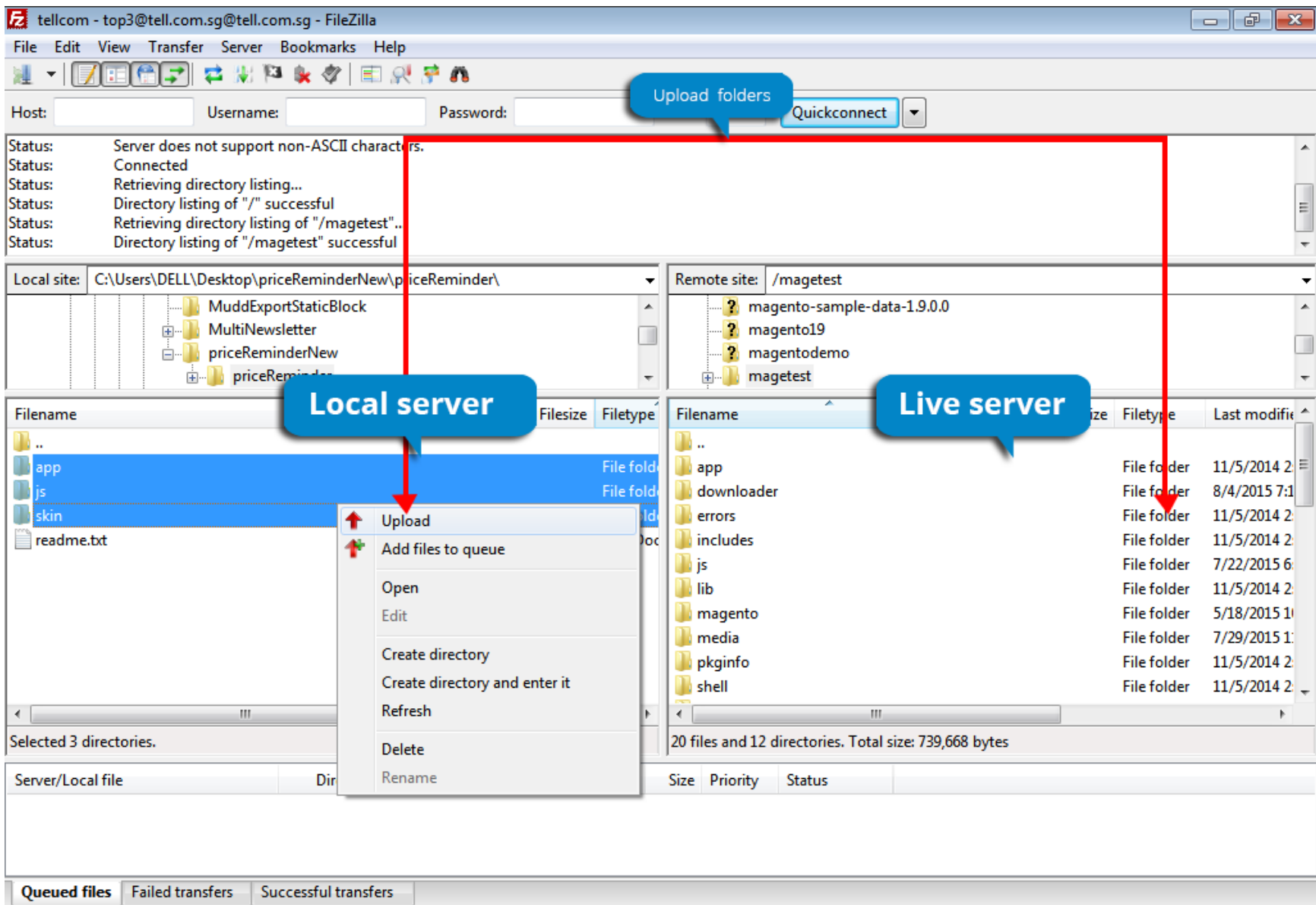
➤ Upload folder

From

/skin/frontend/base/default/css/netgo_pricereminder

To

/skin/frontend/YOURTHEME/default/css/netgo_pricereminder



Extension Settings

1) Go to System -> Configuration -> NETGO -> Price Reminder

2) Netgopricereminder

- Enable Extension
- Enable jQuery

3) Email Settings

- Mail Message for variable/ fixed price
- Header Text color
- Header Background Color

4) Popup Settings

- Button Text
- Background color
- Header text
- Header text color
- Enable/Disable the type of notifier

Current Configuration Scope:
 Default Config ▼ ?
[Manage Settings](#)

Configuration

- NETGO
 - Price Reminder**

GENERAL

- General
- Web
- Design
- Currency Setup
- Store Email Addresses
- Contacts
- Reports
- Content Management

CATALOG

- Catalog
- Configurable Swatches
- Inventory
- Google Sitemap
- RSS Feeds
- Email to a Friend

CUSTOMERS

- Newsletter
- Customer Configuration
- Wishlist
- Promotions

click here

Price Reminder

[Save Config](#)

Netgopricereminder Enable module from here

Enable Extension	Yes ▼	[STORE VIEW]
Enable jQuery	Yes ▼	[STORE VIEW]
<small>▲ jQuery will be added before prototype</small>		

Email Settings

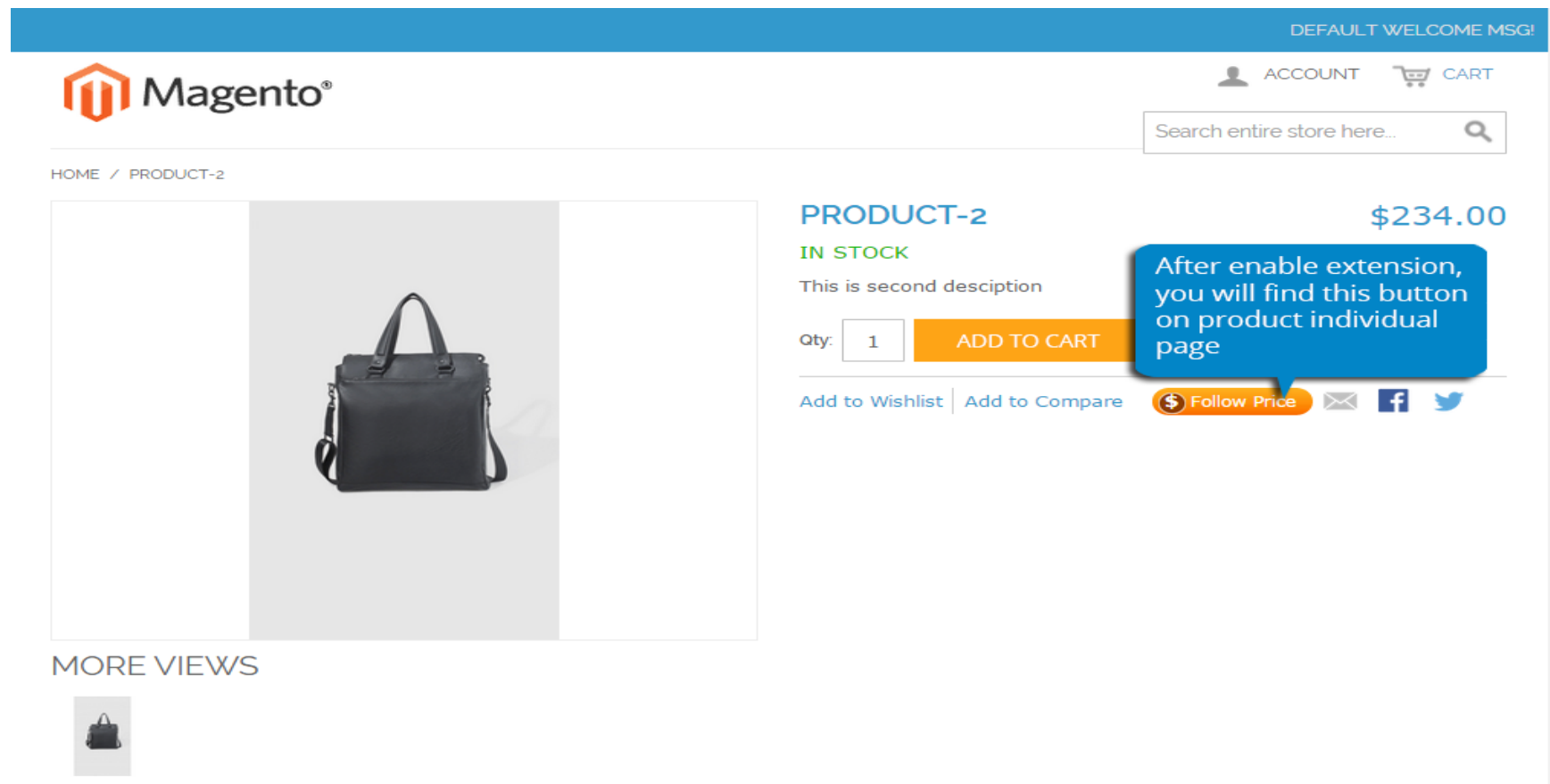
Mail Message(Variable Price)	The Product, you have subscribed for is now availab <small>▲ Notification mail message for variable price subscribers</small>	[STORE VIEW]
Mail Message(Fixed Price)	The Product, you have subscribed for is now availab <small>▲ Notification Mail Message for fixed price subscribers</small>	[STORE VIEW]
Header Text color	#ffffff <small>▲ Use hash code ,default is "#ffffff"</small>	[STORE VIEW]
Header Background color	#23c1da <small>▲ Use hash code ,default is "#23c1da"</small>	[STORE VIEW]

Popup Settings Apply extension setting here.

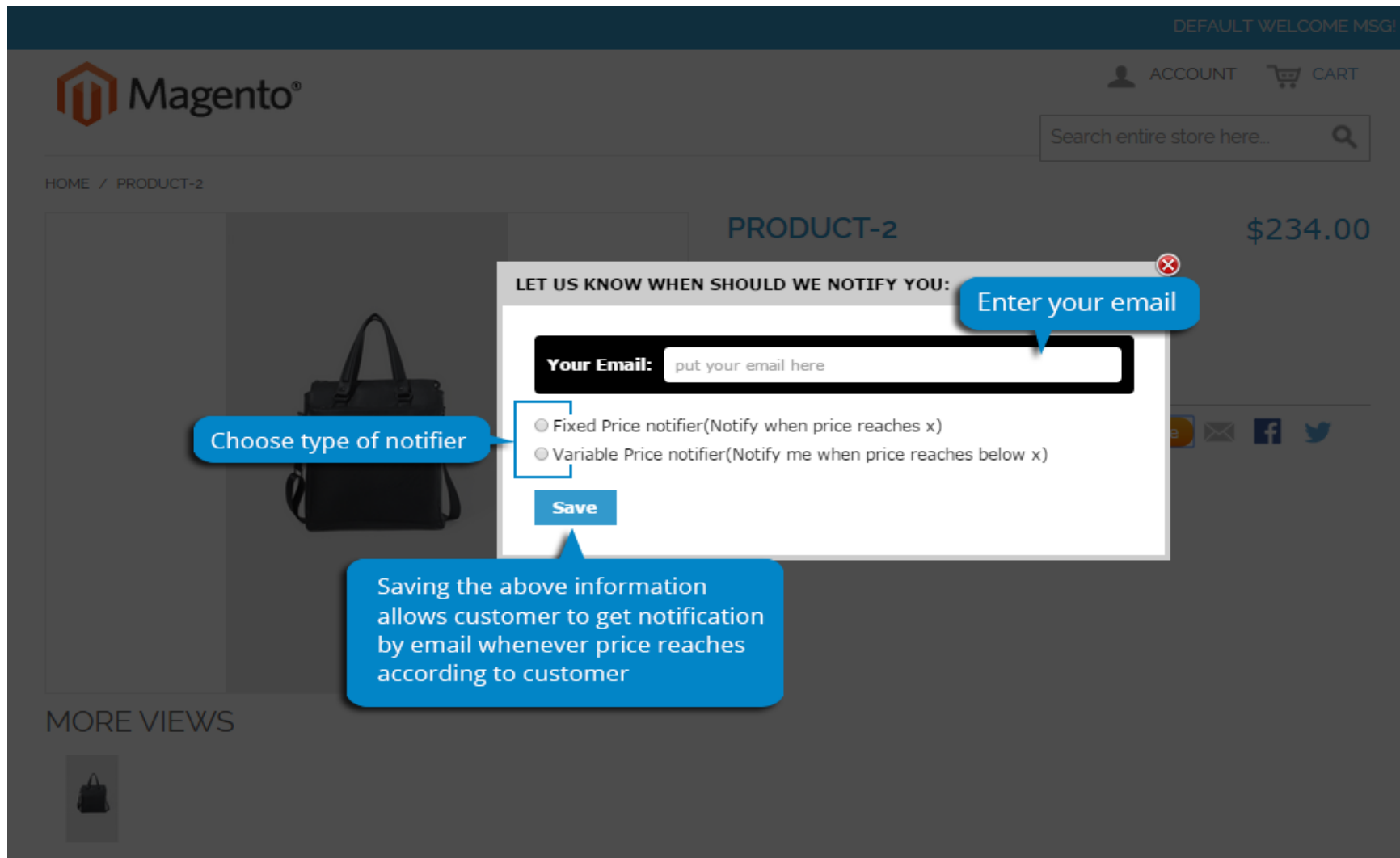
Button Text	Follow Price <small>▲ Button Text,default is "follow price"</small>	[STORE VIEW]
Background color	#ccc <small>▲ Use hash code ,default is "#ccc"</small>	[STORE VIEW]
Header Text	LET US KNOW WHEN SHOULD WE NOTIFY YOU <small>▲ Popup Header Text</small>	[STORE VIEW]
Header Text color	#000 <small>▲ Use hash code ,default is "#000"</small>	[STORE VIEW]
Enable Fixed Price Notifier	Yes ▼	[STORE VIEW]
Enable Variable Price Notifier	Yes ▼	[STORE VIEW]

Front end section


- 1) After enabling extension and apply your setting, you will find a button called “Follow Price” on the product individual page.



2) Clicking on button will open a popup form that will require to fill email ID and select type of notifier.



Admin section to see subscribed customer

 **Magento Admin Panel**

Global Record Search

Logged in as NetGo | Tuesday, July 28, 2015 | [Log Out](#)

Dashboard

Sales

Catalog

Customers

Promotions

Newsletter

Price Reminder

System

Get help for this page

One or more of the Cache Types are invalidated: Blocks HTML output. Click here to get more information.

Latest Message: August 4, 2015: New Magento Security Patch (SUPEE-6482) – Install Immediately [Read](#) You have 7 critical, 5 major, 19 minor and 60 notice unread message(s). [Go to messages inbox details](#)

Netgopricereminder

Add Netgopricereminder

Page 1 of 1 pages | View 20 per page | Total 1 records found

Export to: CSV Export Reset Filter Search

Select All | Unselect All | Select Visible | Unselect Visible | 0 items selected

List of customers to get notification

Actions Submit

	Id	Email Id	Status	Product Id	Reminder Price	Is Variable	Reminder Key	Created at	Updated at
Any	From: <input type="text"/>	<input type="text"/>		From: <input type="text"/>	From: <input type="text"/>		<input type="text"/>	From: <input type="text"/>	From: <input type="text"/>
	To: <input type="text"/>			To: <input type="text"/>	To: <input type="text"/>			To: <input type="text"/>	To: <input type="text"/>
<input type="checkbox"/>	1	arshaim39@gmail.com	Enabled	2	No	Yes	arshaim39atgmail-com	Jul 28, 2015 10:09:00 AM	Jul 28, 2015 10:10:00 AM

Admin can see each information of subscribed customer

The screenshot displays the Magento Admin Panel interface. At the top, the header includes the Magento logo, 'Admin Panel', a 'Global Record Search' bar, and user information: 'Logged in as NetGo | Tuesday, July 28, 2015 | [Log Out](#)'. Below the header is a navigation menu with tabs: Dashboard, Sales, Catalog, Customers, Promotions, Newsletter, Price Reminder (active), CMS, Reports, and System. A 'Get help for this page' link is also present.

Below the navigation menu, there are two warning messages:

- One or more of the Cache Types are invalidated: Blocks HTML output. Click here to go to the Netgopricereminder cache types.
- Latest Message: August 4, 2015: New Magento Security Patch (SUPEE-6482) – Install Immediately [Read](#). You have 7 critical, 5 major, 19 minor and 60 notice unread message(s). [Go to messages inbox details](#)

The main content area shows the 'Edit Netgopricereminder' form for the customer 'arshaim39@gmail.com'. The form has a left sidebar with 'Netgopricereminder' and 'Netgopricereminder' links. The form itself has a title bar 'Netgopricereminder' and a row of action buttons: Back, Reset, Delete Netgopricereminder, Save Netgopricereminder, and Save And Continue Edit.

The form fields are as follows:

- Email Id *: arshaim39@gmail.com
- Product Id: 2
- Reminder Price: (empty field)
- Is Fixed: No (dropdown menu)
- Is Variable: Yes (dropdown menu)
- Url key: arshaim39atgmail-com
- Status: Enabled (dropdown menu)

A blue callout box with the text 'Individual customer information' points to the form fields.