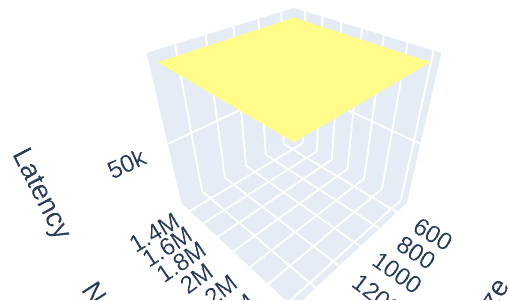
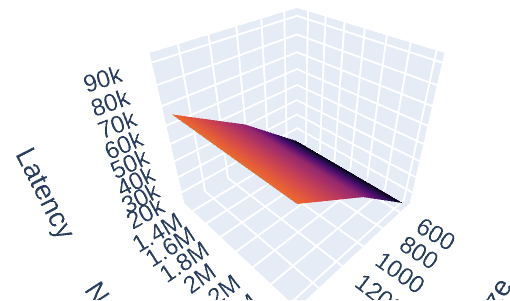


g2g

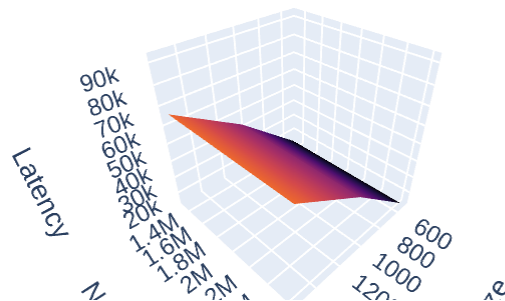
Latency Instrumented  
RMSE = 29467.02  
Error = 44.92%



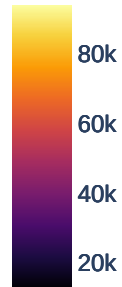
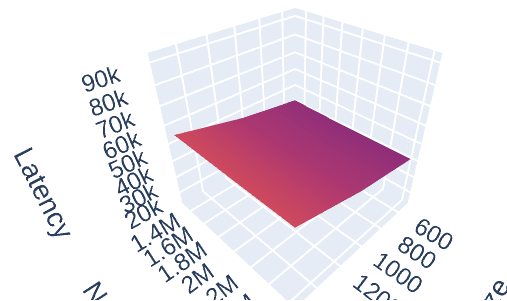
Latency Simulated SOTA  
RMSE = 21318.02  
Error = 32.50%



Latency Simulated  
RMSE = 21318.02  
Error = 32.50%



Latency Measured  
RMSE = 0.00  
Error = 0.00%



Cycle: 50



50

100

150