

Business-class laptops, desktops and accessories, now up to 50% off.
[View the Deals](#) | [Questions? Call 1-844-998-2322 or Click to Chat](#)

[United States](#)

[Gateways & Embedded PCs](#)

[Edge Gateway 5000](#)

[For Business](#)

[Edge Gateway](#)

Dell Edge Gateway 5000

Get to know Windows 10 Pro

Dell Solutions with Intel®.

[Learn More](#)



Dell Edge Gateway 5000



- Intel CPU E3825 1.33GHz
- Ubuntu Core 16
- Intel Atom 2GB DDR3L-1067MHz (V3 D-1 CPU Stepping)
- 256 GB Solid State Drive M.2 SATA
- [Ports and slots](#)

\$1,387.65

[Price Match Guarantee](#)

Dell Business Credit
[As low as \\$42 /mo.^](#) | [Apply for credit](#)

Add to Cart

Tech Specs & Customization	Product Details	Reviews	Drivers, Manuals & Support
--	---------------------------------	-------------------------	--

Dell Edge Gateway 5000

Share

Build My Dell

Processor

Intel CPU E3825 1.33GHz

Operating System

- Ubuntu Core 16

Included in price
- Windows 10 IoT Enterprise LTSB for Direct Customers

+ \$54.00
- Windows 10 IoT Enterprise 2016 LTSB Entry

+ \$54.00

Memory

- Intel Atom E3827 1.75GHz + 4GB DDR3L-1333MHz

+ \$190.00
- Intel Atom 2GB DDR3L-1067MHz (V3 D-1

Shipping

Free

Dell Price

\$1,387.65

Dell Business Credit

[As low as \\$42 /mo.^](#) | [Apply for credit](#)

★ Get up to \$41 back [in rewards](#)

[View Delivery Dates](#)

Add to Cart: \$1,387.65

[Review Summary](#)

Order Code xctoi5000us

CPU Stepping)	
Included in price	
Intel Atom 4GB DDR3L-1333MHz (V3 D-1 CPU Stepping)	+ \$105.00
Intel Atom 8GB DDR3L-1333MHz (V3 D-1 CPU Stepping)	+ \$267.00

Hard Drive

64GB Solid State Drive SATA (2280)	- \$127.65
128GB Solid State Drive M.2 SATA (2280)	- \$47.65
256 GB Solid State Drive M.2 SATA	Included in price
512 GB Solid State Drive M.2 SATA	+ \$231.35

Wireless

No Driver

Mobile Broadband

No Mobile Broadband Card Selected	Included in price
4G LTE DW5818 Mobile Broadband Card with AT&T SIM	+ \$318.00
4G LTE DW5818 Mobile Broadband Card with Verizon SIM	+ \$318.00

Add-in Cards

None	Included in price
CANBus add-in card for Edge Gateway 5000 series	+ \$25.00

Network Card

None	Included in price

<div><div></div><div></div></div> <div>ZigBee Mesh Networking IEEE 802.15.4 USB Dongle (supports 6LoWPAN and Thread)</div> <div>+ \$49.00</div>

Antennas

<div><div></div><div></div></div> <div>WLAN Antenna + cable</div> <div>+ \$99.00</div>
<div><div></div><div></div></div> <div>WWAN Antenna + cable</div> <div>+ \$129.00</div>
<div><div></div><div></div></div> <div>WLAN WWAN Antenna + cable</div> <div>+ \$279.00</div>

I/O Bay 1 & 2

<div><div></div><div></div></div> <div>None</div> <div>Included in price</div>
<div><div></div><div></div></div> <div>IO Expansion Module for Gateway 5000 Series with DIN Rail Mounting</div> <div>+ \$275.00</div>
<div><div></div><div></div></div> <div>IO Expansion Module for Gateway 5000 Series with Wall Mounting</div> <div>+ \$275.00</div>

Mounting Bracket

<div><div></div><div></div></div> <div>No Mounting Bracket</div> <div>Included in price</div>
<div><div></div><div></div></div> <div>Wall Mount for Edge Gateway 5000 series Main CPU Module</div> <div>+ \$5.00</div>
<div><div></div><div></div></div> <div>DIN Rail Mount for Edge Gateway 5000 series Main CPU Module</div> <div>+ \$15.00</div>

Accessories

<div><div></div><div></div></div> <div>No Phoenix Adapters Selected, Customer supplied</div> <div>\$0.00</div>
<div><div></div><div></div></div> <div>Phoenix Adapters for Edge Gateway 5000 series (4 plugs)</div> <div>Included in price</div>

Non-Microsoft Application Software

Ubuntu Additional Software

Services

Warranty [Help Me Choose](#)

[Limited Hardware Warranty](#)

[Product Service Details](#)

[Service Contract Pricing](#)

Mail-in Service

1 Year Ltd Hware Warranty: Mail-in; Customer supplies box, Dell pays shipping - \$39.00

ProSupport

1 Year ProSupport with Next Business Day Onsite Service Included in price
3 Year ProSupport with Next Business Day Onsite Service + \$160.01
5 Year ProSupport with Next Business Day Onsite Service + \$279.01

Configuration Services - Online Only - Standard

<input type="checkbox"/> BIOS Wake-on-Lan Enable + \$10.00
<input type="checkbox"/> System Box Asset Label + \$15.00
<input type="checkbox"/> System Details Tag + \$10.00
<input type="checkbox"/> ProSupport Plus Client label without company name + \$10.00
<input type="checkbox"/> System Box Asset Label With Mac Address No PO + \$10.00

Regulatory

[Product Safety, EMC and Environmental Datasheets](#)

[Dell Regulatory Compliance Home Page](#)

[Dell and the Environment](#)

Also included in this system

The following options and default selections are included with your order.

TPM Ready (factory disabled for Ubuntu)

How easy is it to compare and select options for this product?

Very Difficult

1

2

3

4

5

6

7

Very Easy

Features

Approach to success

Dell approaches IoT in a pragmatic way to help clients plan, create and generate ROI quicker. We rely on a 3-point solution approach for sustained success and client satisfaction:

- Start simple with what you have.
- Architect for analytics.
- Build in security first.

Overcoming obstacles

Current gateways are expensive, proprietary, difficult to manage and don't provide enough security. Our purpose-built gateway was designed to overcome these problems. We cut the hype and deliver what we say.

A foundation of security

Protection is built in: Our hardware features help protect your network edge and sensors from cyberattack, including a secure boot and BIOS-level control.

Keep your guard up, costs down: Minimizes network cost while aggregating and securing IoT data at the edge of the network, and performs local analytics and real-time actions where network latency is a problem.

Your personal security team: Dell brings IT security to operations with encrypted data from less capable endpoints, and privacy and data security best practices to the cloud and datacenter

Innovative design



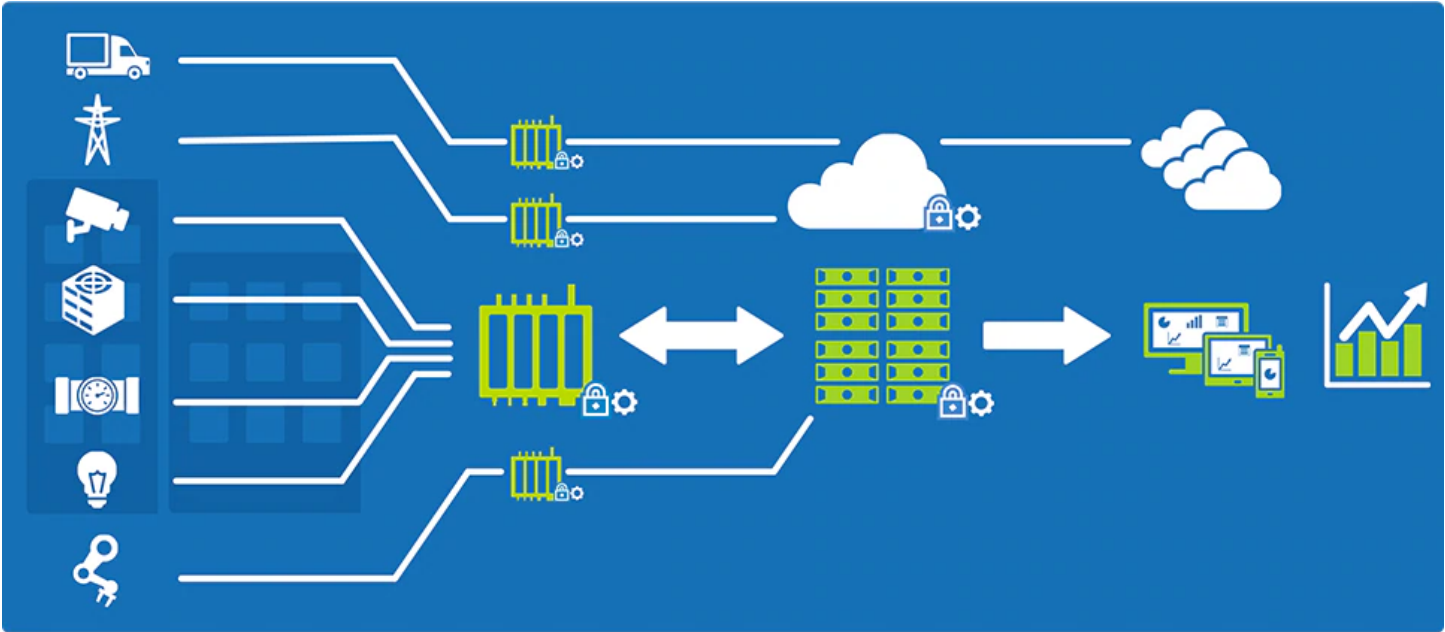
Industrial strength: Rugged enough for factory floors or outdoor HVAC systems, suited to wall or DIN rail mounting, and designed for 24x7 long-term operation, with expanded temperature ranges.



Form, function, flexibility: Diverse and expandable input/output connections and solutions from certified software partners help to aggregate, track, normalize and relay data from virtually any sensor and network protocol.



Built to your specs: End-to-end Dell solutions, and our certified software program and system integrators, provide industry-specific expertise, plus flexibility for customers to construct an IoT ecosystem that meets their unique business needs and requirements.




Bring analytics to the network edge

Dell’s intelligent gateway sits near the devices and systems in distributed IoT networks. Meaningful data is sent to the cloud or data center to enrich the analytics, control and smart systems.

Enabling IoT systems with strategic relationships


IoT will create opportunities and challenges at the network edge, in the data center, and in the cloud. Dell offers an end-to-end IoT solution using Dell infrastructure, analytics, manageability, telecommunications, services and more. Dell also enables IoT solutions by partnering with experts in technology and industry, especially in the areas of devices, applications and services. Talk to us about your needs, and we can introduce you to members of our IoT ecosystem.

The Dell IoT Solutions Partner Program is a multi-tiered program for organizations with domain expertise and success in developing and marketing unique IoT solutions that complement Dell’s offerings. These partnerships are critical in helping customers improve efficiency and productivity.



Ports and slots

1.RS-232 | 2.(2) RS-485 | 3.RS-422/485 combo | 4.USB 2.0 | 5.USB 3.0 | 6.(2) RJ-45 Gigabit Ethernet | 7. HDMI port



Dimensions and weight

Height: 8.5" (216 mm)| Width: 9" (229 mm)| Depth: 2.5" (64 mm)
Weight: Starting at 3.0kg

Essential accessories for your Dell Edge Gateway 5000.

Maximize the performance of your Edge Gateway 5000 with Dell-recommended essential accessories.



Power Module

Get supplementary power for a PCIe card and provide space for potential future modules. Regulate external power sources for smooth, uninterrupted service.



I/O Expansion

Prepare for expansion with two additional USB ports, a serial port and GPIO, so you're ready to connect future models and manage cables easily. Requires additional power module.



Rugged Enclosure

This lockable hardened enclosure protects from dust, oil and weather elements, and the chassis intrusion switch will send an alert in case of unauthorized access.



Mesh Networking Adapter


Discover a cost-effective yet reliable wireless technology for mesh networks such as ZigBee and other low-battery situations.



CANBus Card

Created to allow access to Controller Area Network protocols, this card series drastically reduces the chance of data loss and ensures system reliability.

We've got your Edge Gateway covered



Dell ProSupport

Choose Dell ProSupport for 24x7 direct access to in-region engineers for advanced hardware and OS support. Comes with Onsite or Advanced Exchange.



Dell Deployment Services

Deployment services ensure your Edge Gateway is configured accurately and quickly by our highly skilled experts.



Configuration and Flexible Branding

Dell Edge Gateways are OEM-ready, so talk to us about flexible branding options. With our Configuration Service, we can also configure PCs to your specifications, including custom BIOS settings and installation of your software image prior to shipping to your site. Some options, such as memory and operating systems, change for OEM-ready.

Reviews



reddot award 2016
best of the best

[Dell Edge Gateway 5000 Series](#)

[Dell Technologies](#)

"2016 Internet of Things 50: 20 Coolest IoT Hardware Vendors" — CRN

[Dell Edge Gateway 5000](#)

2016 Industrial Design Excellence Awards
Bronze Winner: Computer Equipment — IDEA by iDSA

Winner: "Red Dot: Best of the Best" Award

Drivers, Manuals & Support



Dell Support

From drivers and manuals to diagnostic tools and replacement parts, Dell Product Support has you covered!

[Get Started](#)

Customers interested in this item also viewed

Viewing 1-3 of 10



[New Inspiron 13 7000 2-in-1](#)

Starting at \$949.00

Experience our new Inspiron 13" 2-in-1 now with 11th Gen Intel® Core™ processors.



[Wyse 5470](#)

Starting at \$629.00



[Latitude 3500](#)

Starting at \$1,199.00

A great value for Pro and a



[Fast. Easy. Financing.™](#)

[Update your technology with great financing offers from Dell Business Credit.™ Join for free and get up to 6% back in rewards* and free expedited delivery*](#)



[Dell Rewards](#)



[Free Shipping & Easy Returns](#)

[Enjoy free shipping and no-hassle returns*. It's shopping made simple.](#)

[About Dell Technologies](#)

[Careers](#)

[Community](#)

Events
Partner Program
Premier
Dell Technologies
Make a Payment
<div>United States ▼</div>
© 2020 Dell
Terms of Sale
Privacy Statement
Ads & Emails
Legal & Regulatory
Social Impact
Product Recycling
Anti-Slavery & Human Trafficking
Contact Us
Feedback

***Dell Business Credit:** Offered to business customers by WebBank, Member FDIC, who determines qualifications for and terms of credit. Taxes, shipping and other charges are extra and vary. Minimum monthly payments are the greater of \$15 or 3% of the new balance shown on the monthly billing statement. Dell and the Dell logo are trademarks of Dell Inc.

*Rewards are issued to your online Dell Rewards Account (available via your Dell.com My Account) typically within 30 business days after your order’s ship date; Rewards expire in 90 days (except where prohibited by law). “Current rewards balance” amount may not reflect the most recent transactions. Check Dell.com My Account for your most up-to-date rewards balance. Bonus rewards on select purchases identified at dell.com/businessrewards or by calling 844-998-2322. Total rewards earned may not exceed \$2,000 within a 3-month period. Outlet purchases do not qualify for rewards. Rewards cannot be earned or applied for PC as a Service items. Expedited Delivery not available on certain TVs, monitors, batteries and adapters and is available in Continental (except Alaska) U.S. only. Other exceptions apply. Not valid for resellers and/or online auctions. Find out additional information about the Dell Rewards program at **Dell.com/businessrewardsfaq**.

*Returns: The 30-day return period is calculated from invoice date. Exceptions to Dell's standard return policy still apply, and certain products are not eligible for return at any time. Television returns are subject to restocking fees. See **dell.com/returnpolicy**.

***Offers** subject to change, not combinable with all other offers. Limit of 5 units per order. Taxes, shipping, and other fees apply. Free shipping offer valid only in Continental U.S. (excludes Alaska and P.O. Box addresses). Offer not valid for Resellers. Dell reserves the right to cancel orders arising from pricing or other errors.

Celeron, Intel, the Intel logo, Intel Atom, Intel Core, Intel Inside, the Intel Inside logo, Intel vPro, Intel Evo, Intel Optane, Intel Xeon Phi, Iris, Itanium, MAX, Pentium, and Xeon are trademarks of Intel Corporation or its subsidiaries.

© 2018 NVIDIA, the NVIDIA logo, GeForce, GeForce RTX, GeForce MAX-Q, GRID, SHIELD, Battery Boost, CUDA, FXAA, GameStream, G-Sync, NVLINK, ShadowPlay, SLI, TXAA, PhysX, GeForce Experience, GeForce NOW, Maxwell, Pascal and Turing are trademarks and/or registered trademarks of NVIDIA Corporation in the U.S. and other countries.