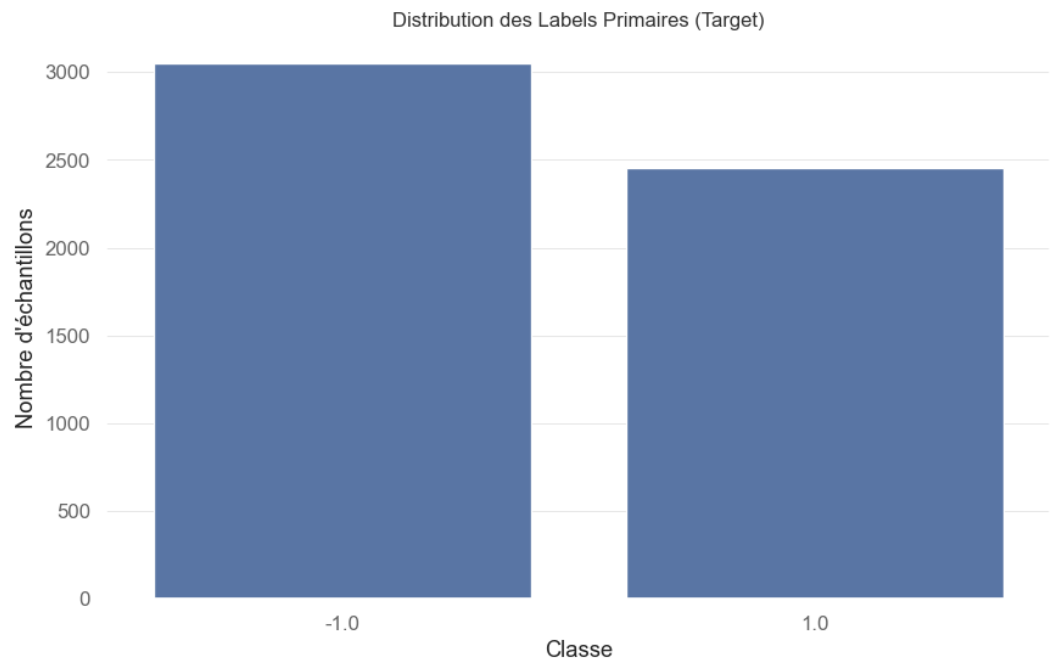


# Rapport d'Analyse - USDCAD=X

## Analyse Modèle Primaire (Label = Target)

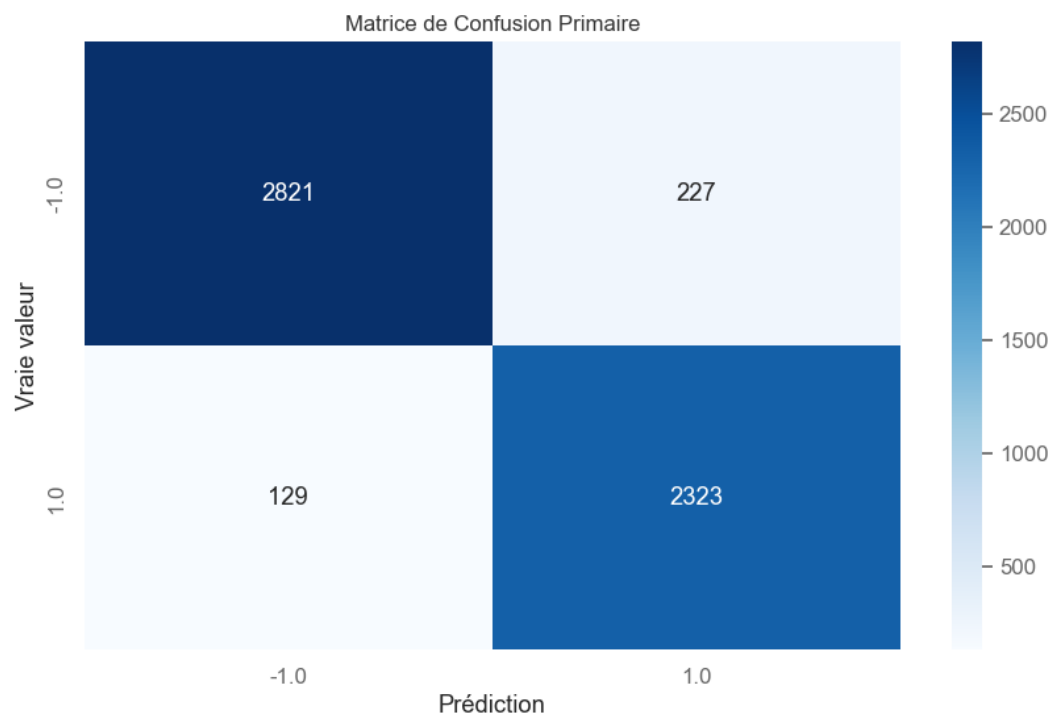
### Distribution des Vraies Classes (Target)



### Rapport de Classification (Primaire)

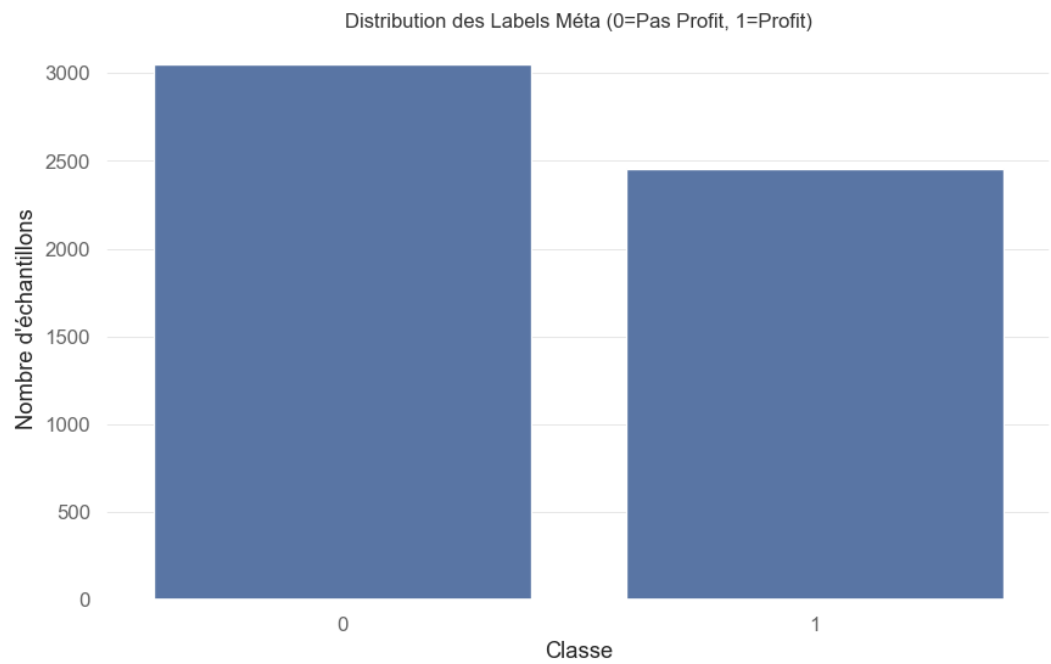
|              | precision | recall | f1-score | support |
|--------------|-----------|--------|----------|---------|
| -1.0         | 0.96      | 0.93   | 0.94     | 3048    |
| 1.0          | 0.91      | 0.95   | 0.93     | 2452    |
| accuracy     |           |        | 0.94     | 5500    |
| macro avg    | 0.93      | 0.94   | 0.93     | 5500    |
| weighted avg | 0.94      | 0.94   | 0.94     | 5500    |

### Matrice de Confusion (Primaire)



# Analyse Méta-Modèle (Label = Profit Oui/Non)

## Distribution des Vraies Classes (Meta-Label)



## Rapport de Classification (Méta)

|              | precision | recall | f1-score | support |
|--------------|-----------|--------|----------|---------|
| 0            | 0.69      | 0.80   | 0.74     | 3048    |
| 1            | 0.69      | 0.55   | 0.62     | 2452    |
| accuracy     |           |        | 0.69     | 5500    |
| macro avg    | 0.69      | 0.68   | 0.68     | 5500    |
| weighted avg | 0.69      | 0.69   | 0.69     | 5500    |

## Matrice de Confusion (Méta)

