

COVID-19 Dashboard

Confirmed Cases
152,951,111,255

Death Cases
2,671,774,434

Rate
1.75%

Year

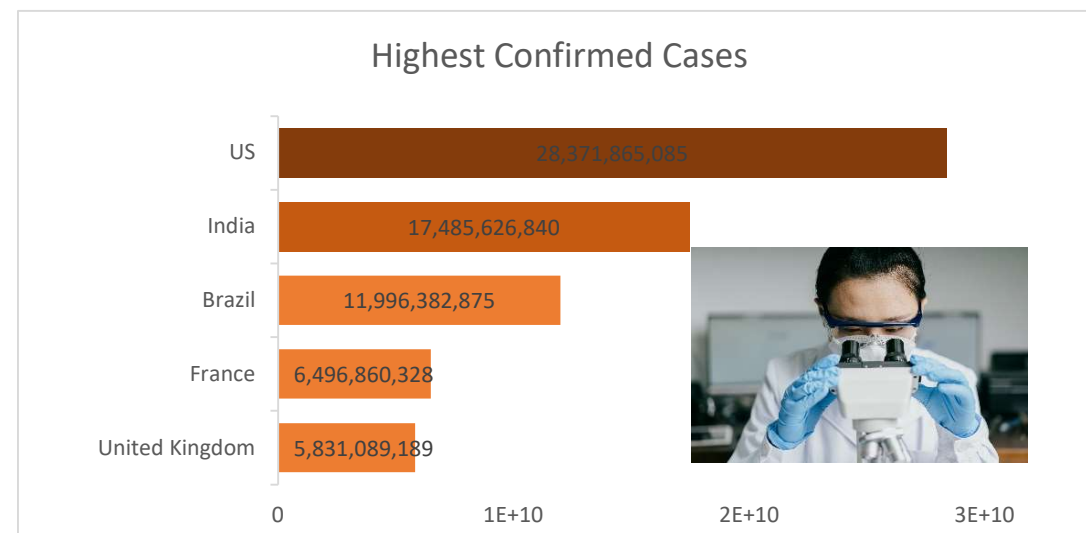
2020
2021
2022

Month

Jan	Feb	Mar	Apr
May	Jun	Jul	Aug
Sep	Oct	Nov	Dec

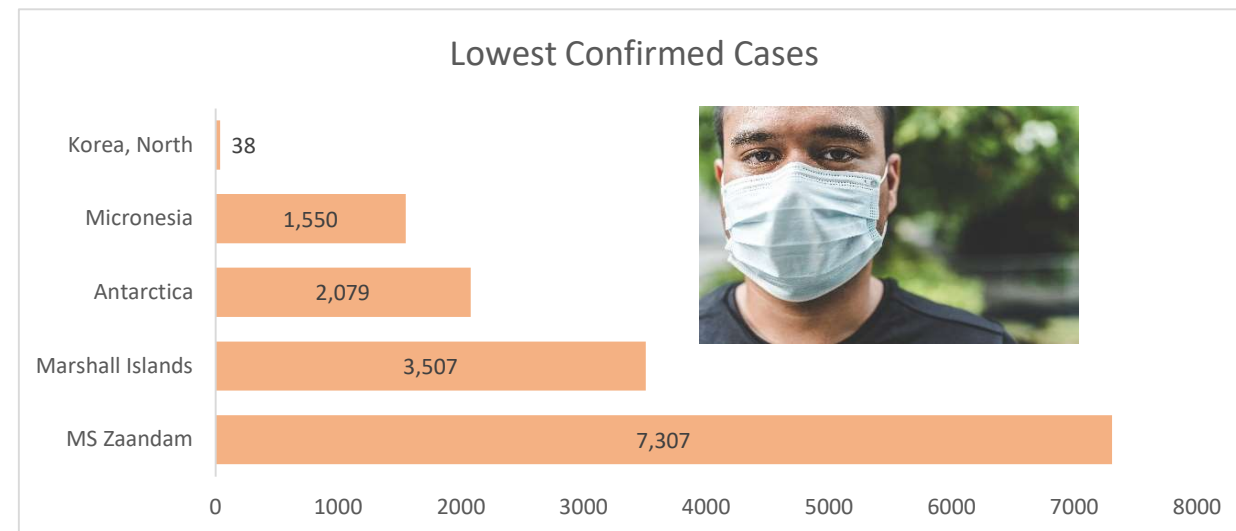
Top 5 countries with the Highest Confirmation cases

The United States of America has the highest confirmation cases, followed by India



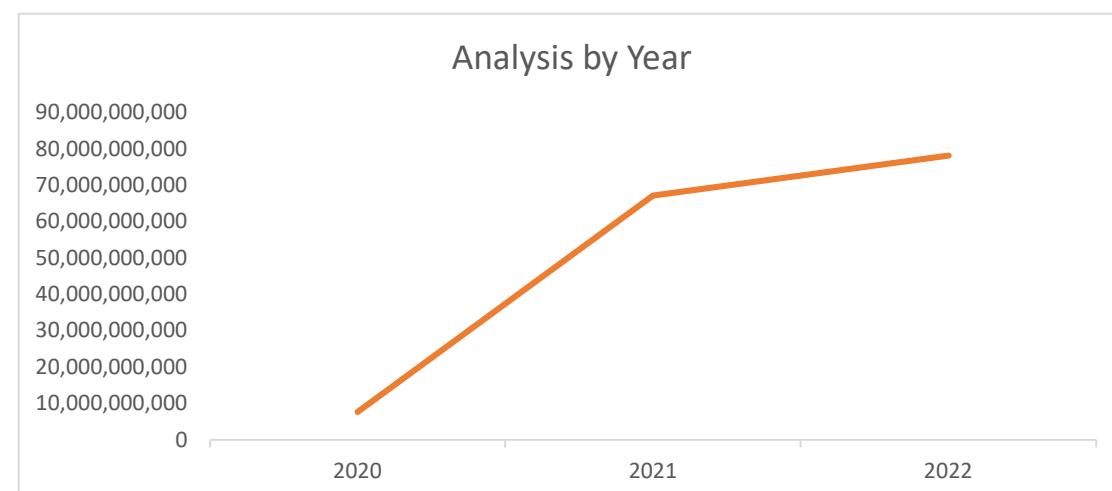
Top 5 countries with the Lowest Confirmation cases

North Korea has the highest confirmation cases, followed by Micronesia



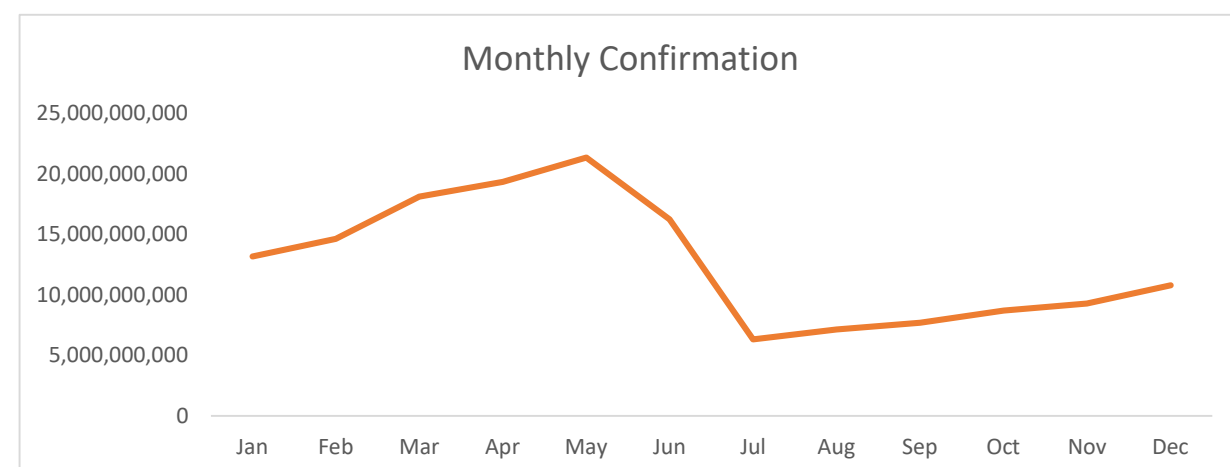
Cummulative Yearly Analysis

There was an exponential growth of the confirmation cases over the years



Cummulative Monthly Analysis

The Month of May had a lot of cases across all years



Sum of Confirmed	Column Labels			
Row Labels	2020	2021	2022	Grand Total
Jan	38,557.00	2,923,435,277.00	10,271,811,130.00	13,195,284,964.00
Feb	1,672,161.00	3,061,919,837.00	11,567,554,443.00	14,631,146,441.00
Mar	8,978,631.00	3,768,214,138.00	14,375,480,792.00	18,152,673,561.00
Apr	63,426,829.00	4,207,765,218.00	15,090,111,417.00	19,361,303,464.00
May	145,051,572.00	5,050,253,602.00	16,181,749,190.00	21,377,054,364.00
Jun	246,749,021.00	5,319,878,089.00	10,698,047,598.00	16,264,674,708.00
Jul	431,732,999.00	5,895,986,308.00		6,327,719,307.00
Aug	672,087,105.00	6,466,422,836.00		7,138,509,941.00
Sep	895,479,213.00	6,811,512,662.00		7,706,991,875.00
Oct	1,229,371,304.00	7,472,576,787.00		8,701,948,091.00
Nov	1,647,982,999.00	7,654,758,346.00		9,302,741,345.00
Dec	2,296,687,138.00	8,494,376,056.00		10,791,063,194.00
Grand Total	7639257529	67127099156	78184754570	152951111255

