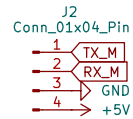
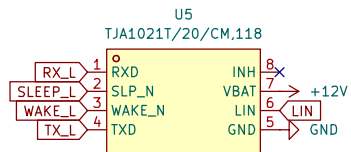


UART Header

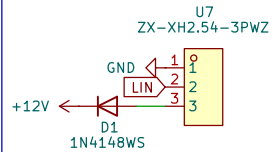


Notes:
Strapping pins 8,9
ENABLE is pulled high in the module

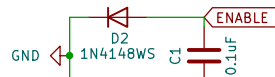
IBUS Transceiver



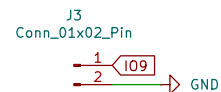
IBUS Input



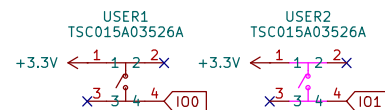
Reset Pad



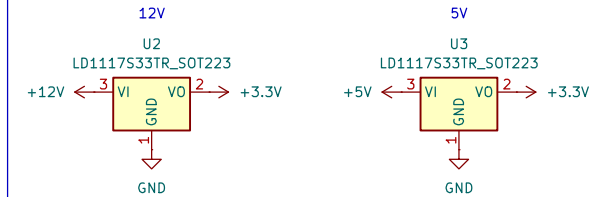
Boot Option



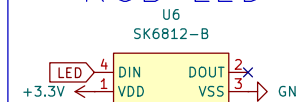
User Input



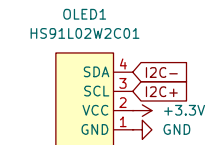
Voltage Regulator



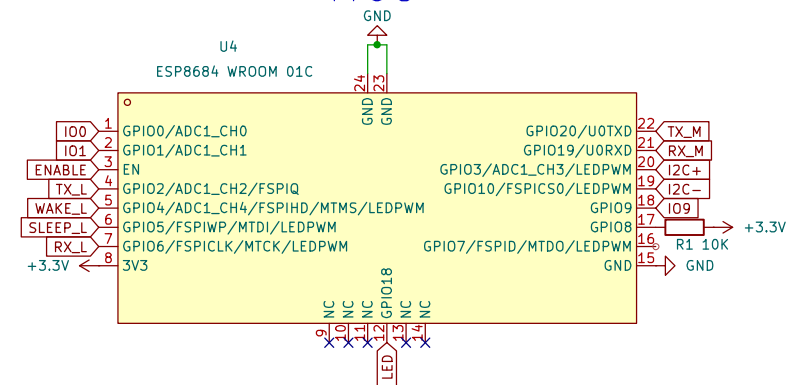
RGB LED



OLED Screen



MCU



Sheet: /
File: lin_bus_adapter_v2.kicad_sch

Title:

Size: A4

Date:

KiCad E.D.A. 8.0.3

Rev:

Id: 1/1